## Community Strengths



100% Feel it is important for their children to graduate from high school.

96.9% Feel it is important for their children to attend college.

70.8% Know most of their childrens friends very well.



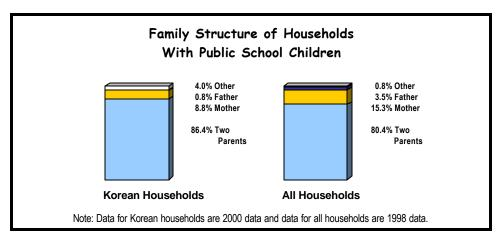


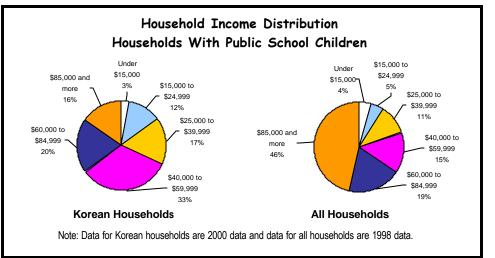
85.1% Believe the people of the United States make their family feel welcome.

75.4% Feel Fairfax County is their home.

89.9% Would be willing to volunteer some of their time to improve their neighborhood.







Korean	All
Hhlds.	Hhlds.
0.8%	5.9%
19.4%	27.4%
49.6%	41.8%
19.4%	16.4%
10.9%	8.4%
4.30	3.98
1.85	1.87
2.45	2.12
	Hhlds. 0.8% 19.4% 49.6% 19.4% 10.9% 4.30

Housing		
	Korean	All
Monthly Cost	Hhlds.	Hhlds.
Under \$500	3.9%	3.7%
\$500 to \$774	3.1%	11.3%
\$775 to \$999	20.5%	13.4%
\$1,000 to \$1,249	27.6%	19.3%
\$1,250 to \$1,499	14.2%	16.0%
\$1,500 or more	30.7%	36.4%
Average Rent	\$ 1,072	\$ 966
Average Owner Cost	\$ 1,557	\$ 1,548
Owner Occupied	53.5%	72.6%

Note: Data for Korean households are 2000 data and data for all households are 1998 data

## Profile of Korean Parents and Guardians

Men	Women
91.2%	65.3%
5.3%	17.7%
3.5%	16.9%
	91.2% 5.3%

Hours Worked Per Week	Men	Women
20 or Fewer Hours	4.8%	8.6%
21 to 30 Hours	1.0%	13.6%
31 to 40 Hours	25.0%	39.5%
41 to 50 Hours	26.9%	24.7%
More Than 50 Hours	42.3%	13.6%

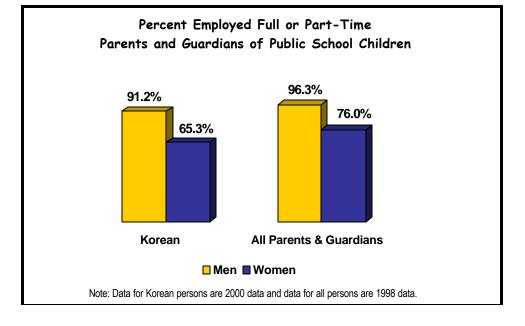
Working Multiple Jobs		
	Men	Women
Work Multiple Jobs	28.8%	28.4%


Citizenship		
	Men	Women
Citizen	32.7%	33.9%
Desire Citizenship	46.2%	50.0%
Don't Want Citizenship	21.2%	16.1%

Educational Attainment		
	Men	Women
Less Than 7th Grade	1.8%	3.3%
7th to 12th Grade	4.4%	5.7%
HS Degree or GED	19.5%	31.7%
Some College	9.7%	8.9%
Associate Degree	6.2%	8.9%
BS Degree	36.3%	35.0%
Post Graduate	22.1%	6.5%
Other	0.0%	0.0%

Men	Women
25.2%	24.4%
14.4%	19.5%
23.4%	23.6%
36.9%	32.5%
	25.2% 14.4% 23.4%

Years in Fairfax County	Men	Women
Fewer Than 5 Years	33.3%	33.9%
5 To 9 Years	23.4%	26.6%
10 to 14 Years	18.0%	18.5%
15 Years or More	25.2%	21.0%






91.3% Have at least one parent or guardian who is employed.

53.5% Are homeowners.

75.5% Have at least one parent or guardian who speaks English very well or well.



82.2% Desire to improve the English skills of their family members.




54.4% Are able to save money on a regular basis for future needs.

Note: The data in this report are based on a sample of 130 households. The results of this sample are representative of the approximately 2,500 households with children enrolled in Fairfax County Public Schools that indicated their primary language as Korean. As of January 2000, Fairfax County had a projected 353.400 households.

A Community Sampler

airfax County
epartment of Systems Management
or Human Services
2011 Government Center Parkway
airfax, VA 22035





Korean Households
With Public School Children