FAIRFAX COUNTY PARK AUTHORITY



M E M O R A N D U M

- TO: Chairman and Members Park Authority Board
- VIA: Kirk W. Kincannon, Executive Director
- **FROM:** Janet Burns, Senior Fiscal Manager Financial Management Branch
- **DATE:** November 8, 2018

Agenda

Budget Committee Wednesday, November 14, 2018 – 5:05 p.m. Boardroom – Herrity Building Chairman: Ken Quincy Vice Chair: Maggie Godbold Members: Kiel Stone, Timothy Hackman, Michael Thompson, Ron Kendall

- 1. FY 2019 First Quarter Budget Review, Fund 10001, Park Authority General Fund Information*
- 2. FY 2019 First Quarter Budget Review, Fund 80000, Park Authority Revenue and Operating Fund Information*
- 3. Out of County Fee for Waterfront Parks Discussion
- 4. Review of Potential Fee Adjustments for FY 2019 Discussion*

*Enclosures

Board Agenda Item November 14, 2018

INFORMATION

FY 2019 First Quarter Budget Review, Fund 10001, General Fund.

Based on Board of Supervisor approved compensation, the average salary increased by 4.25

Category	9/30/18	9/30/17	Variance	Reasons
Total Revenue	\$198,587	\$210,692	(\$12,105)	Revenue is down as a result of providing increased RecPAC scholarships.
Personnel Services	\$4,990,446	\$5,107,445	(\$116,999)	The decrease is due to more vacancies and less leave payouts in the 1 st quarter.
Operating Expenditures	\$1,795,527	\$809,976	\$985,551	The increase is mainly due to both the pc replacement charge (\$296,500), and the annual technology payment (\$462,533) hit in August for FY19 and for FY18 hit in December. Telecom charge back (\$89,977) hit in September for FY19 and for FY18 in November. Electricity is up by \$54,356. All the above are timing issues.
Capital Equipment	\$0	\$129,076	(\$129,076)	A \$129,076 capital equipment purchase was carried over into FY18. Funding of \$200,000 is available in FY19 and will be spent.
Recovered Cost			\$18,546	Recovered Costs are lower due to higher vacancies in the 1 st quarter.
Total Expenditures	\$5,973,892	\$5,215,870	\$758,022	

Board Agenda Item November 14, 2018

Total Cost to the County (Rev-Exp)	\$5,775,305	\$5,005,178	\$770,127	

ENCLOSED DOCUMENTS: None

STAFF:

Kirk W. Kincannon, Executive Director Sara Baldwin, Deputy Director/COO Aimee L. Vosper, Deputy Director/CBD Janet Burns, Senior Fiscal Administrator Michael P. Baird, Manager, Capital and Fiscal Services Susan Tavallai, Senior Budget Analyst Board Agenda Item November 14, 2018

INFORMATION

FY 2019 First Quarter Budget Review, Fund 80000, Park Authority Revenue and Operating Fund

<u>Revenue</u>

First Quarter Fund 80000 revenue is \$10,446,625 as compared to \$11,151,862 last year, a decrease of \$705,237 or 6 percent. The FY 2019 revenue revised budget is \$49,725,873 and the first quarter actual revenue represents 21 percent of the budget versus 22.7 percent of the total budget in the prior year.

Divisions	9/30/18	9/30/17	Variance	Reasons
Admin	\$212,702	\$343,635	(\$130,933)	Revenue is down due to fewer gifts and donations received in this quarter than for the same quarter of FY18.
Golf	\$2,557,472	\$2,830,355	(\$272,883)	Revenue is down mainly due to weather (3X the average rainfall), special events category is down, and Oak Marr Driving range is down due to renovation. Increases are seen at Burke Lake Golf and Twin Lake Golf due to those sites now being fully operational versus not being fully operational in 1 st quarter 2018 due to renovations.
Rec Activities	\$1,892,675	\$1,909,443	(\$16,768)	Revenue is down due to poor weather that impacted the Lake Parks and campgrounds.
RECenters	\$5,300,335	\$5,503,104	(\$202,769)	Revenue is down mainly due to timing of camp revenue with camps starting one week earlier some camp revenue was received in FY18.
Resource Management	\$483,441	\$565,325	(\$81,884)	Revenue is down due to decreased attendance at special events, programs and boating due to weather.
Total Revenue	\$10,446,625	\$11,151,862	(\$705,237)	

Revenue

Expenditures

First Quarter Fund 80000 expenditures are \$15,290,165 as compared to \$14,228,679 last year, an increase of \$1,061,486 or 7.5 percent. Based on Board of Supervisor approved compensation, the average salary increased by 4.25%, which contributed significantly to that overall increase.

Divisions	9/30/18	9/30/17	Variance	Reasons
Admin	\$2,149,531	\$2,020,161	\$129,370	Increase in expenditures are mainly due to fewer vacancies; salary and fringe benefits increases, and higher leave payouts.
Golf	\$2,581,471	\$2,486,302	\$95,169	Increase in expenditures are due to grounds & maintenance supplies needed to maintain seeding which was impacted by weather and the purchase of capital equipment.
Rec Activities	\$2,040,132	\$1,864,194	\$175,938	Increase in expenditures are mainly due to salary and fringe benefit increases, and increased salary costs at Lake Parks.
RECENTERS	\$7,975,706	\$7,328,880	\$646,826	Increase in expenditures are due to salary and fringe benefit increases, increase in contracted vendor camp programs, pool shutdown at Providence RECenter, and expenses associated with an extra week of camp.
Resource Management	\$543,325	\$529,142	\$14,183	Increase in expenditures are mainly due to salary and fringe benefit increases and the purchase of a new tent at Frying Pan Farm Park.
Total Expenditures	\$15,290,165	\$14,228,679	\$1,061,486	
Net Revenue	(\$4,843,540)	(\$3,076,817)	(\$1,766,723)	

Expenditures

Board Agenda Item November 14, 2018

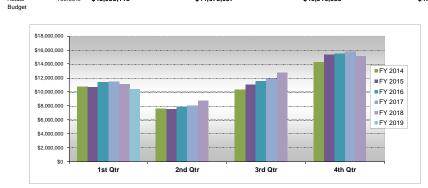
ENCLOSED DOCUMENTS: Attachment 1: Quarterly Trends for Fund 80000 Attachment 2: Cumulative Trends for Fund 80000 Attachment 3: FY 2019 Revenue and Expenditure Analysis- By Site, Fund 80000

STAFF:

Kirk W. Kincannon, Executive Director Sara Baldwin, Deputy Director/COO Aimee Vosper, Deputy Director/CBD Janet Burns, Senior Fiscal Administrator Michael P. Baird, Manager, Capital and Fiscal Services Susan Tavallai, Senior Budget Analyst

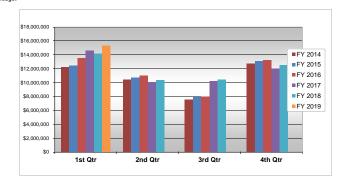
FY 2019 QUARTERLY TRENDS FOR FUND 80000 ACTUAL REVENUE TRENDS

Qtr	FY 2014	FY 2015		FY 2016		FY 2017		FY 2018		FY 2019	
1st Qtr	24.43% \$10,752,611	24.97% \$10,680,321	23.90%	\$11,397,627	24.61%	\$11,498,054	24.32%	\$11,151,862	23.58%	\$10,446,625	22.09%
2nd Qtr	17.35% \$7,601,697	17.66% \$7,552,882	16.90%	\$7,862,616	16.98%	\$8,071,277	17.07%	\$8,753,550	18.51%	\$0	0.00%
3rd Qtr	25.13% \$10,381,622	24.11% \$11,074,431	24.79%	\$11,572,848	24.99%	\$11,917,108	25.20%	\$12,794,378	27.06%	\$0	0.00%
4th Qtr	33.09% \$14,319,183	33.26% \$15,371,063	34.40%	\$15,482,944	33.43%	\$15,798,875	33.41%	\$15,143,976	32.03%	\$0	0.00%
Actual	100.00% \$43,055,113	\$44,678,697		\$46,316,035		\$47,285,314		\$47,843,766		\$10,446,625	



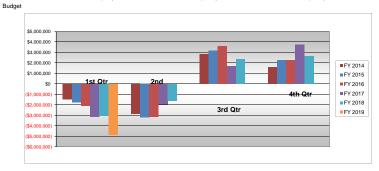
ACTUAL EXPENDITURE TRENDS

Qtr		FY 2014		FY 2015		FY 2016		FY 2017		FY 2018		FY 2019	
1st Qtr	27.03%	\$12,214,036	28.43%	\$12,440,564	28.16%	\$13,492,842	29.51%	\$14,625,714	31.15%	\$14,228,679	30.31%	\$15,290,168	32.57%
2nd Qtr	22.16%	\$10,467,113	24.37%	\$10,761,107	24.36%	\$11,013,130	24.09%	\$10,035,178	21.37%	\$10,362,299	22.07%		0.00%
3rd Qtr	20.03%	\$7,561,571	17.60%	\$7,898,407	17.88%	\$7,970,530	17.43%	\$10,237,249	21.80%	\$10,423,339	22.20%		0.00%
4th Qtr	30.78%	\$12,713,945	29.60%	\$13,083,745	29.61%	\$13,241,980	28.96%	\$12,051,457	25.67%	\$12,509,660	26.64%		0.00%
Actual	100.00%	\$42,956,665		\$44,183,823		\$45,718,482		\$46,949,598		\$47,523,977		\$15,290,168	
Budget													

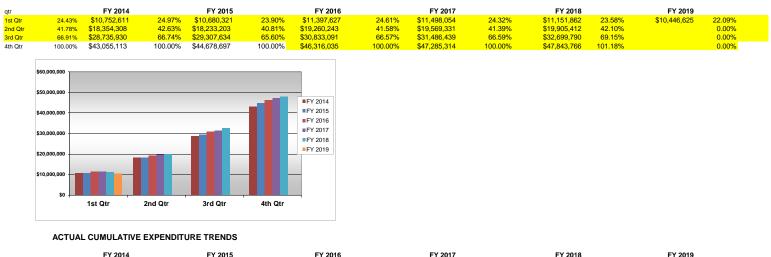


ACTUAL NET REVENUE TRENDS

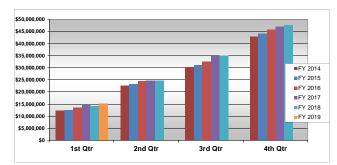
	FY 2014	FY 2015	FY 2016	FY 2017	FY 2018	FY 2019	
1st Qtr	(\$1,461,425)	(\$1,760,243)	(\$2,095,215)	(\$3,127,660)	(\$3,076,817)	(\$4,843,543)	
2nd Qtr	(\$2,865,416)	(\$3,208,225)	(\$3,150,514)	(\$1,963,901)	(\$1,608,749)	\$0	
3rd Qtr	\$2,820,051	\$3,176,024	\$3,602,318	\$1,679,859	\$2,371,039	\$0	
4th Qtr	\$1,605,238	\$2,287,318	\$2,240,964	\$3,747,418	\$2,634,316	\$0	
Actual	\$98,448	\$494,874	\$597,553	\$335,716	\$319,789	(\$4,843,543)	



CUMULATIVE TRENDS FOR FUND 80000 ACTUAL CUMULATIVE REVENUE TRENDS

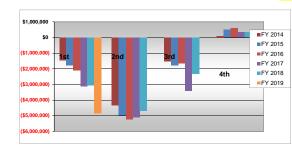


		FY 2014		FY 2015		FY 2016		FY 2017		FY 2018		FY 2019	
1st Qtr	27.03%	\$12,214,036	28.43%	\$12,440,564	28.16%	\$13,492,842	29.51%	\$14,625,714	31.15%	\$14,228,679	30.31%	\$15,290,168	32.57%
2nd Qtr	49.19%	\$22,681,149	52.80%	\$23,201,671	52.51%	\$24,505,972	53.60%	\$24,660,892	52.53%	\$24,590,978	52.38%		0.00%
3rd Qtr	69.22%	\$30,242,720	70.40%	\$31,100,078	70.39%	\$32,476,502	71.04%	\$34,898,141	74.33%	\$35,014,317	74.58%		0.00%
4th Qtr	100.00%	\$42,956,665	100.00%	\$44,183,823	100.00%	\$45,718,482	100.00%	\$46,949,598	100.00%	\$47,523,977	101.22%		0.00%



ACTUAL CUMULATIVE NET REVENUE TRENDS

	FY 2014	FY 2015	FY 2016	FY 2017	FY 2018	FY 2019	
1st Qtr	(\$1,461,424)	(\$1,760,243)	(\$2,095,215)	(\$3,127,660)	(\$3,076,817)	(\$4,843,543)	
2nd Qtr	(\$4,326,841)	(\$4,968,468)	(\$5,245,729)	(\$5,091,561)	(\$4,685,566)	\$0	
3rd Qtr	(\$1,506,790)	(\$1,792,444)	(\$1,643,411)	(\$3,411,702)	(\$2,314,527)	\$0	
4th Qtr	\$98,448	\$494,874	\$597,553	\$335,716	\$319,789	\$0	



Committee Agenda Item November 14, 2018

DISCUSSION

Review of Potential Fee Adjustments for FY 2019

This item involves a discussion of potential fee adjustments proposed by staff for FY 2019 (Attachment 1). The current fee schedule is also provided for reference (Attachment 2). The November discussion step in the annual fee review calendar provides the committee with an initial opportunity to review and comment on proposed revisions to the Board's fee schedule for FY 2019.

Staff is proposing fee adjustments in the following areas for 2019:

- Golf greens fees Twin Lakes (in-season 18 holes weekday & weekend); Pinecrest (in-season week day 9 holes); Burke Lake (in-season weekday 9 holes, off-season weekday & weekend 9 holes);
- Golf power cart rental (Jefferson, Pinecrest and Oak Marr);
- Accessible power cart rental (Jefferson and Pinecrest);
- Burke Lake Golf Center shelter rental New;
- Driving range fees (Burke Lake and Oak Marr);
- RECenters general admission (family & county programs), Discount Fast Pass, indoor swimming pool base rates, entire facility fee rental (George Washington); after-hours supplemental room rental fee - New, freestyle ice skating session fees, mini golf canopy rental (Oak Marr) – New, sundeck rental (Oak Marr) – New;
- Carousel after-hours/season rental (Burke Lake, Frying Pan Farm, Lee District Park, Lake Accotink, Lake Fairfax and Clemyjontri) – New;
- Water Mine, Lake Fairfax daily admission, shade structure rental, picnic area reservations;
- Batting cage fees (Braddock Park) New;
- Historic Properties Rental Services private rental and community/civic rental rates;
- Group walk/run trail use New;
- Picnic reservation fees (select locations);
- Mobile food vending fees;
- Outdoor multi-purpose area rental (Lake Fairfax);
- Garden plot rental fees;
- Group admission fees (nature centers, historic sites, Frying Pan Farm Park and Green Spring Gardens);

The proposed package of fee adjustments for FY 2019 is expected to produce a projected \$656,408 in annual incremental revenue for FY 2020, making this the largest fee package since 2009. By comparison, the annual incremental revenue worth of last

Committee Agenda Item November 14, 2018

year's fee proposal was \$241,390 and the average of last five years was \$326,677. Between 2010 and 2018, the Park Authority's ability to adjust Board approved fees was constrained greatly by market factors and sluggish economic conditions. While constraints still exist, this year's fee proposal attempts to address the need for greater revenue growth through selective targeting of fee adjustments where market conditions will tolerate.

ENCLOSED DOCUMENTS:

Attachment 1: Proposed Fee Adjustments, FY 2019 Attachment 2: Schedule of Rates, Fees & Other Charges, Effective April 1, 2018

STAFF:

Kirk W. Kincannon, Executive Director Sara Baldwin, Deputy Director/COO Aimee L. Vosper, Deputy Director/CBD Todd Johnson, Manager, Golf Enterprises Barbara Nugent, Director, Resource Management Division Cindy Walsh, Director, Park Services Division Nick Duray, Marketing Services Manager, Park Services Division

Proposed Fee Adjustments

FY 2019



Fairfax County Park Authority

Contents

Organization of the FY 2019 Fee Proposal3
Current Situation – System-wide Considerations3
Proposed Fee Adjustments:
Golf7
RECenters10
Managed Parks
Historic Property Rental17
Group Walk/Run Trail Use20
Reservable Picnic Areas and Shelters21
Mobile Food Vending23
Outdoor Multi-Purpose Area Rental – Lake Fairfax Park
Garden Plot Rental25
Group Admission – Nature Centers, Historic Sites, Frying Pan Farm Park & Green Spring Gardens

Organization of the FY 2019 Fee Proposal

The FY 2019 Park Authority Fee Proposal begins with the 'Current Situation – Systemwide Considerations,' which describes the important factors in the Park Authority's overall operating environment that had an effect on the composition of this year's fee adjustment proposal. This overview is followed by separate sections for each of the specific fee adjustments that are being proposed. Each of these sections briefly outlines important situational factors specific to that business area that had an effect on the development of the fee adjustment proposal. This is then followed by a summary of the fee adjustments proposed for that business area.

The Park Authority Board maintains oversight approval for approximately 500 facility use/rental fees in its Schedule of Rates, Fees and Other Charges. Although staff reviews the entire fee schedule annually, only new fees and/or those recommended for adjustment are included in the annual fee proposal. Fee adjustments resulting from review of the FCPA Fee Schedule are designated as Park Authority Board approved. Program and administrative fees are not included in this process. Those are designated by Policy 109 – User Fees as director-approved.

Current Situation – System-wide Considerations

- Fees generated in the Park Authority's Revenue and Operating Fund (ROF) pay for personnel expenses and operating costs at all Park Authority-operated golf courses and RECenters; at lake parks for fee-sustained facilities and program operations; and for rental facilities, programs, and store sales at nature centers, visitor centers, historic sites and other parks. Sustained revenue growth is essential to support the ROF and to offset increases in operating expenses. Income from fees must also pay back debt service associated with revenue bonds used to develop golf course facilities.
- Revenue growth is intended by design to come from multiple sources, including new facility improvements and expansions, program participation growth, new facility users, cost management and fee increases. Several facility expansions that will contribute to future revenue growth have been completed in the past few years, including those adding fitness and recreational space at Oak Marr and Spring Hill RECenters, expansion of event rental space and bunker renovations at Twin Lakes golf course, and development of a new clubhouse and driving range improvements at Burke Lake golf course.
- As a matter of policy the Park Authority prefers to adopt regular, gradual fee increases rather than infrequent, but larger increases that are more disruptive to its customers. As the Park Authority's fee policy states "where feasible, comparatively small and regular fee increases are preferred over less frequent, larger increases."

- Sufficient revenue must be produced annually to meet long-term debt service obligations for park facility revenue bonds, which are repaid with revenues from user fees. Debt obligations for FY 2019 and FY 2020 are \$1,681,313 and \$1,714,690 respectively. Final payment for the Park Facilities Revenue Refunding Bonds; Series 2013 (Twin Lakes/Oak Marr) will be made in FY 2021. Once that debt is paid in full the ROF will save approximately \$800,000 annually.
- The Park Authority's Park Revenue Funds Financial Management Annual Update identifies several significant near-term budgetary impacts, including the following:
 - Benefits. Benefit costs continue to rise. In FY 2018, the total cost associated with benefits for the ROF increased as follows:
 - Retirement contributions increased \$159,012 or 7.6% to \$2,246,820.
 - Health care benefits for all ROF personnel increased \$96,923 or 4.4% to \$2,294,124
 - Other Post-Employment Benefits (OPEB) costs for ROF employees were transferred from the county to the Park Authority beginning in FY 2011. The OPEB charge to the ROF in FY 2018 was \$269,691 and is budgeted to increase over 40% in FY 2019 to \$379,750.
 - Employee compensation market rate adjustment and performance-based and longevity increases. The FY 2019 budget includes a 2.25% market rate adjustment (MRA), and funding for performance-based and longevity increases, both effective July 2018. The average FY 2020 combined compensation increase is expected to be 3.25% with an estimated impact to the ROF of \$950,000.
 - Retirement impacts leave payouts. Like the general county, the Park Authority is facing an increased number of retirements as baby boomers exit the work force. The ROF incurred \$105,894 in leave payouts in FY 2018. Retirement payouts are projected to be \$92,130 in FY 2019 and \$62,527 in FY 2020. Future projections are based on employees currently in DROP.
 - Indirect costs. The county assesses the Park Authority annual charges for indirect costs for provision of legal, human resources and other centralized services. The indirect cost assessment for FY 2019 is \$820,000, unchanged from the prior year.
 - Cost recovery expectations. The primary use of net revenue in the ROF is facility and services reinvestment into projects such as the Revenue Facilities Capital Sinking Fund that provides support for planned, long-term, life-cycle maintenance of revenue facilities and information system replacements for recreation and golf management. FY 2018 ROF actual net revenue was \$319,789. Based on some

adjustments at FY 2018 Carryover, the revised FY 2019 net revenue budget is \$314,804. Factors impacting FY 2019 net revenue include debt service, employee compensation growth, retirement impacts and indirect charges from the County.

General market conditions and Park Authority use/revenue trends that have influenced the composition of the FY 2019 fee proposal are outlined below. Collective consideration of these factors has resulted in a modest fee proposal that attempts to remain sensitive to economic conditions, known demand and supply factors and the need for revenue growth.

<u>Consumer price index (CPI)</u>. The most recent data as of this writing (July 2018) shows that annual growth in the Washington-Baltimore CPI has accelerated compared to the previous two years. Over the 12-month period July 2017 – July 2018, the CPI grew 2.5%, compared to 1.5% annual growth in calendar 2017 and 1.1% in 2016. Over the past two years, the Washington-Baltimore region CPI has experienced cumulative growth of 4.0%; three-year CPI growth was 5.1%. Compared to last year, the two- and three-year cumulative growth rates have increased 1.7 and 1.8 times respectively.

Other measures of the current condition of the local economy that are typically considered in the annual fee proposal include trends in the Fairfax County unemployment rate and sales tax receipts for retail sales. The plan also tracks consumer confidence in the economy by reporting recent trends in the national consumer confidence index developed by The Conference Board.

<u>Unemployment</u>. While seasonal fluctuations occur, local unemployment continues to trend downward. July 2018 unemployment for Fairfax County was 2.4%, down from 3.2% the previous July. During that time period, the monthly unemployment rate has ranged from 3.2% to 2.3%, and has averaged 2.7%. The county unemployment rate dropped below 3% last October and has remained below that level ever since. As is the typical pattern, current unemployment in Fairfax County is considerably lower than at either the national or state level (4.1% and 2.9% respectively for July 2018). Within northern Virginia, Fairfax County unemployment remains about 'middle-of-the-pack' – higher than Arlington County (1.9%), comparable to Loudoun County (2.4%) and slightly lower than Prince William County (2.6%).

<u>Retail sales</u>. Growth in annual retail sales tax receipts resumed in FY 2018, growing 3.2% after declining 1.2% the previous year. Annual sales tax revenue has grown in three of the last four years. Monthly sales tax revenue compared to the same month in the prior year has increased in 10 of the last 12 months.

<u>Consumer confidence</u>. The Conference Board's consumer confidence index (CCI) is a national measure of consumer optimism on the state of the economy and is viewed by economists as a leading indicator of the U.S. economy. While

the monthly index can be volatile, the general trend since 2013 has been one of gradually improving consumer confidence through the summer of 2015, some levelling off from fall 2015 through the spring of 2016, followed by another period of general strengthening right up through August 2018, the most recent reporting period as of this writing. Consumer confidence now stands at its highest level since October 2000. The current index of consumer confidence is more than 8% higher than last August. According to Conference Board analysis, current consumer optimism is being driven primarily by positive perceptions of both the current business climate and the short-term future outlook, and should "continue to support healthy consumer spending in the near-term."

• Park Authority use/revenue trends.

<u>Golf</u>. The total number of golf rounds played at Park Authority courses in FY 2018 declined 9.2% from the previous year and associated greens fee revenue experienced a 7.2% drop-off. Rounds play has suffered from two challenges – lower numbers of core golfers and unusually wet weather. The National Golf Foundation reports that the number of core golfers nationwide (those that account for the majority of rounds played) declined 5.4% in its most recent participation survey. In addition, total precipitation measured at the Dulles weather station increased 42% in FY 2018 over the previous year. Events and driving range use were bright spots for golf in FY 2018. Event attendance increased more than 15% over the prior year and driving range revenue climbed 13.6%. Both of these lines of business were bolstered by recent course improvements at Twin Lakes and the driving range make-over at Burke Lake.

<u>RECenters</u>. Total RECenter attendance declined 4.2% in FY 2018 with most of the decline attributed to general admissions and pass check-ins. Overall attendance declines were experienced at seven locations. Total RECenter revenue increased 2.1%, based on 5.0% growth in program revenue and 1.8% growth in rental revenue of all types. General admission revenue declined 6.4%, while pass revenue was relatively flat (down 0.7%). Five sites posted revenue gains.

<u>Managed Parks</u>. With over 2.5 million visitors, attendance at managed parks increased by 6% in FY 2018. Total revenue decreased by 2%. The majority of this decrease is as a result of unusually wet weather that negatively impacted the Water Mine, train, carousel, and tour boat rides, mini golf, row boat and pedal boat rentals. Areas of growth were seen in rental facility revenue, classes and special events.

<u>Resource Management</u>. Overall revenue grew by 6% in FY 2018. The biggest impact to revenue growth was in programs where revenue increased 8% over FY 2017. Notable program revenue growth was achieved in both camps and coded programs, and at most sites. Weather dependent fee categories showed the largest decrease in revenues. Boating revenues were down 18% and amusements declined 13% from the previous year.

Golf

Current Situation

- Greens fee revenue from rounds played at Park Authority courses in FY 2018 was down 7.2% from the previous year. However, total Golf Enterprises revenue only declined 3.8% due to strong performance in events/rentals, driving ranges, programs and pro shop sales.
- While rounds play was down 9.2% at FCPA courses in FY 2018, available data suggests Park Authority golf demand actually outperformed the Washington-Baltimore market average. The National Golf Foundation (NGF) reports that total golf rounds played in the Washington-Baltimore market declined 1.6% in calendar 2017 and was down 12% in the first six months of calendar 2018.
- Poor weather had an unusually negative impact on rounds play at Park Authority courses and in the local Washington-Baltimore market in general. Total precipitation (as measured at the Dulles weather station) for FY 2018 exceeded 45 inches, 42% higher than in FY 2017.
- Despite recent challenges, the independent golf analysis firm Pellucid ranks the Washington golf market 7th healthiest in its most recent ranking of the top 25 golf markets nationwide, up from a ranking of 10th in 2014.
- Recent data from local market surveys indicates that once again most golf courses are holding list price fees at current levels with only a few raising them slightly. The majority of effort is being targeted at looking for the right mix of discounting to attract play to slower periods of the day. The NGF continues to report that golfers are maintaining past frequency of play by more carefully managing their cost per round, most typically by shifting play to off-peak times and less expensive courses.
- Given the continued economic pressures on golf's customers, this year's fee
 proposal includes only minor adjustments to range fees, greens fees or cart fees.
 The adjustments are focused on facilities where recent facility investments have
 been made. The practice range facilities at Burke Lake and Oak Marr have been
 upgraded in the past fiscal year, and the Twin Lakes bunker renovations on the
 Lakes Course provide golfers an improved experience at that facility. Additionally,
 the adjustments are focused on the golf facilities that did not have adjustments the
 past fee cycle. Market survey results and course utilization data support this
 recommendation.
- The 200 ball driving range bucket was originally instituted as a promotional rate at Oak Marr and Burke Lake and has become a popular seller. As a result, this fee is being formally added to the Fee Schedule in FY 2019.

• The introduction of the Trackman golf simulator at Pinecrest Golf Course represents an exciting opportunity to increase rental revenue and expand golf instruction opportunities and revenue while providing a dynamic, new alternative golf experience. (Note: simulator fees were established in FY 2018.)

Proposed Golf Fee Adjustments

Based on the conditions described above, proposed golf fee adjustments for FY 2019 are as follows.

1. <u>Twin Lakes Golf Course greens fees</u>. Staff is recommending the following changes to the In-Season Twin Lakes weekend and weekday greens fees.

Greens Fees – Twin Lakes Golf Course						
	CURRENT	PROPOSED				
Weekday In-Season – 18 Holes (Apr 1 – Oct 31)	\$ 40	\$ 41				
Weekend In-Season – 18 Holes (Apr 1 – Oct 31)	\$ 51	\$ 53				

2. <u>Pinecrest Golf Course greens fees</u>. Staff is recommending the following changes to the In-Season Pinecrest weekday greens fees.

Greens Fees – Pinecrest Golf Course					
	CURRENT	PROPOSED			
Weekday In-Season – 9 Holes (Apr 1 – Oct 31)	\$ 19	\$ 20			

3. <u>Burke Lake Golf Course greens fees</u>. Staff is recommending the following changes to the In-Season and Off-Season Burke Lake weekend and weekday greens fees.

Greens Fees – Burke Lake Golf Course		
	CURRENT	PROPOSED
Weekday In-Season – 9 Holes(Apr 1- Oct 31)	\$ 16	\$ 17
Weekday Off-Season – 9 holes(Nov 1 – Mar 31)	\$ 16	\$ 17
Weekend Off-Season – 9 Holes (Apr 1 – Oct 31)	\$ 16	\$ 17

4. <u>Power cart rental – Jefferson, Pinecrest and Oak Marr</u>. Staff is recommending the following changes to the per-person power cart riding fees at the 9 hole Courses

	Power Cart Rental (Per Person) – Jefferson, Pinecrest and Oak Mar		
	CURRENT	PROPOSED	
9-Hole	\$ 10	\$ 11	

5. <u>Accessible power cart rental – Jefferson and Pinecrest</u>. Staff is recommending the following changes to the per-person accessible power cart riding fee. This adjustment makes these fees consistent with the accessible power cart rental fees at Burke Lake and Oak Marr.

	Accessible Power Cart Rental (Per Person) - Greendale		
	CURRENT	PROPOSED	
9-Hole	\$ 10	\$ 11	

6. <u>Shelter rental – Burke Lake Golf Center</u>. Staff is recommending establishing the following Practice Range Shelter rental fees.

Shelter Rental Fees, Per Hour – Burke Lake Golf Center			
	CURRENT	PROPOSED	
Upper Level before 5pm		\$ 120	
Upper Level after 5pm		\$ 250	
Lower Level before 5pm		\$ 150	
Lower Level after 5pm		\$ 290	

7. <u>Driving range buckets</u>. Staff is recommending an adjustment to the Burke Lake and Oak Marr driving range buckets.

Driving Range Fees – Burke Lake & Oak Marr			
CURRENT PROPOSED			
Small Bucket (40 balls)	\$7	\$ 7	
Medium Bucket (80 balls)	\$ 12	\$ 12	
Large Bucket (120 balls)	\$ 14	\$ 16	
Jumbo Bucket (160 balls)	\$ 17	\$ 19	
Super Jumbo Bucket (200 balls)	\$ 20	\$ 22	

RECenters

Current Situation

- General admission and pass visitation declined 4.1% in FY 2018 as compared to FY 2017. However, with nearly 1.4 million general admission and passholder visits in FY 2018, RECenters remain heavily used and in high demand.
- General admission and pass fees were last adjusted across all fee categories in FY 2012. Just the 12-month fees were adjusted in FY 2015. Based on current market dynamics and existing economic conditions, staff is recommending only a modest increase to selected fees this year.
- Recognizing improved profitability comes from multiple sources, including program growth and cost control, staff is recommending a modest and targeted increase to RECenter admission fees.
- The Washington-Baltimore consumer price index has increased 10.6% since the last time the Discount Fast Pass fees were adjusted in FY 2012.
- A comparative analysis of admission fees with those of other local public and private providers showed that RECenter list prices are in-line or slightly above other similar providers. While this would imply little opportunity to raise rates, it must be recognized that the RECenters rely on price discounting to a greater degree than other operators, which lowers the effective rate users pay. Additionally, most other comparable municipal facilities in the area are supported by significant tax subsidies.
- To illustrate the effective rate in FY 2018 approximately 95% of leisure fitness pass revenue was derived during sale periods where discounts ranged up to 15%. To illustrate the savings, a 12-month in-county adult pass during last year's sale periods sold for \$569.00, compared with a regular list price of \$669.00.
- Revenue recovery on room/facility rentals is a challenge. Public demand for rentals is strong, but revenue recovery on private rentals is minimal when compared with competing uses for classes, programs or with requests for after hour rentals.
- RECenter swimming pool rental fees are structured to encourage high-volume rental. Groups renting at least 3,000 hours per contract are eligible for a discounted rental rate. Low-volume users pay the base rental rates. Although most RECenter swimming pool contracts come from low-volume users, the vast majority of rental hours are generated by high-volume renters. Base rental fees were last adjusted in 2018 along with discounted pool rental rates for high-volume users. To maintain an appropriate discount for high-volume renters, the base rate must be adjusted annually.

Proposed RECenter Fee Adjustments

Based on the conditions described above, proposed RECenter fee adjustments for FY 2019 are as follows.

1. <u>General Admission</u>. Staff recommends the following fee changes to RECenter general admission. These fees were last updated in FY 2017 and FY 2012 respectively.

RECenter Ger	General Admission – Family & County Programs Rates CURRENT FEE PROPOSED FEE			
Deihr	<u>Base</u>	<u>Discount</u>	Base	<u>Discount</u>
<u>Daily</u> Family	\$34	\$20	\$39	\$25
<u>County Programs</u> Per Participant		\$6.50		\$7

2. <u>Discount Fast Pass</u>. Staff recommends the following changes to RECenter Discount Fast Pass fees. These fees were last updated in FY 2012.

	RECenter Discount Fast Pass CURRENT FEE PROPOSED FEE			
	<u>Base</u>	<u>Discount</u>	<u>Base</u>	<u>Discount</u>
Discount Fast Pass				
Adult	\$227	\$159	\$250	\$175
Youth/Student	\$227	\$147	\$250	\$162
Senior	\$227	\$147	\$250	\$162

 <u>RECenter indoor swimming pool base rates</u>. Staff recommends increasing the indoor swimming pool base rental fees as follows. Base rental rates were last adjusted in FY 2018.

RECenter Indoor Swimming Pool Base Rates – Per Hour			
Ũ		PROPOSED FEE	
Swimming Lane – 25 yard lane	\$ 25.38	\$ 26.52	
Swimming Lane – 50 meter lane	\$ 53.98	NC	
Diving Well – 25 yard pool	\$ 94.74	\$ 99.00	
Diving Well – 50 meter pool	\$118.14	\$123.46	
Entire Pool – 25 yard pool	\$276.06	\$288.48	
Entire Pool – 50 meter pool	\$475.19	\$496.57	
NC denotes no change in current fee.			

4. <u>George Washington RECenter Entire Facility Fees</u>. To correct the inconsistency in pricing between renting just the natatorium vs the entire facility, staff recommends the following changes as shown below. This fee was last updated in FY 2016.

George Washington RECenter Entire Facility Rental, Per Hour CURRENT FEE PROPOSED FEE

Entire Facility	\$270	\$300

5. <u>RECenter after-hours supplemental room rental fee</u>. Staff recommends a supplemental per hour fee for after-hour rentals as described below. This fee would be applied in addition to the current established room rental fee for rental requests that occur outside of standard operating hours, an option that is not currently available.

RECenter After-Hours Supplemental Room Rental, Per Hour		
	CURRENT FEE	PROPOSED FEE
Per Hour		\$100

6. <u>Freestyle Sessions Fees</u>. An adjustment to the freestyle session fees is recommended based on customer feedback. Currently this session is 45-minutes long; it has been recommended to change this session to 30-minutes. Freestyle sessions (daily and discount pass) fees were last updated in FY 2017.

Freestyle Session Skating Fees – Mt. Vernon RECenter				
CURRENT FEE PROPOSED FEE				
Freestyle Skating	\$ 12	\$8		
Pre-Registered (20 visits)	\$188	\$125		

7. <u>Mini golf canopy rental fee – Oak Marr RECenter</u>. Staff recommends establishing the following canopy rental fee to support group use at the mini golf course at Oak Marr RECenter.

Mini Golf Canopy Rental Fee, Per Hour – Oak Marr RECenter CURRENT FEE PROPOSED FEE Per Hour ----- \$50 8. <u>Sundeck rental fee – Oak Marr RECenter</u>. Staff recommends establishing the following rental fee for the sundeck adjacent to the Oak Marr RECenter natatorium.

Sundeck Rental Fee – Oak Marr RECenter			
CURRENT FEE PROPOSED FEE			
2-Hour Minimum	\$ 200		
Each Additional Hour		\$ 100	

Managed Parks

Current Situation

- With over 2.5 million visits in FY 2018, managed parks continue to be heavily used and in high demand.
- Given continued Park Authority commitment to provide services at managed parks despite General Fund budget challenges, there is a need to improve cost recovery at these locations. This year's fee recommendations will continue to address those areas that have the potential to improve cost recovery at these sites.
- The Washington-Baltimore consumer price index has increased 5.6% since the last time the Water Mine admission fees were last adjusted in FY 2015.
- The Water Mine is challenged with increased operating costs. These increases are especially significant in the areas of utilities, chemicals, staffing and repair/maintenance of aging infrastructure.
- Staff has reviewed all fees at the managed parks and has conducted a comparative analysis of other local public and private providers. The analysis showed that fees at managed parks are in-line with other providers for similar facilities and services.
- Prior to May, 2018 The Dugout batting cages at Braddock Park were operated under a private lease. Since May, 2018 the Park Authority has been operating this facility using the same fees as the prior vendor. Now that the Park Authority is operating this facility, there is a need incorporate these fees into the Park Authority Fee Schedule.

Proposed Managed Park Fee Adjustments:

1. <u>Carousel after-hour/season rental fee.</u> Staff recommends creating a private use rental fee that would be applied in addition to the current established carousel ride fee to accommodate facility rental requests that are made during non-operating hours/season.

Carousel After-Hours/Season Rental Fee - Burke Lake, Frying Pan Farm, Lee District Park, Lake Accotink, Lake Fairfax and Clemyjontri Parks CURRENT FEE PROPOSED FEE Per hour ---- \$100

 <u>Water Mine – daily admission</u>. Staff recommends the following adjustments to Water Mine daily admission fees. These fees was last adjusted in FY 2015.

		ine – Daily Admiss ENT FEE		SED FEE	
	<u> Monday - Friday</u>	Monday - Friday Weekends/Holidays		Weekends/Holidays	
Over 48" Tall	\$14.85	\$15.95	\$15.50	\$16.50	
Under 48" Tall	\$12.25	\$12.25	\$12.75	\$12.75	
2 Years & Under	FREE	FREE	FREE	FREE	
Twilight ¹	\$9.00		\$9.50		
¹ Twilight Rate Memorial Day – July 30 after 5 p.m. August 1 – Labor Day after 4 p.m. Twilight Rate does not apply					
weekends and holidays.					

3. <u>Shade structure rentals – Water Mine</u>. Staff proposes the following adjustments to shade structure rental fees. These fees were last updated in FY 2018.

Shade Structure Rental Fees – Water Mine				
	CURF	RENT	PROPO	DSED
	Full-Day Rental Full-Day Rental			
	Prime ¹ /Non-Prime ²	Half-Day Rental ³	Prime ¹ /Non-Prime ²	Half-Day Rental ³
Ace-High Awnings	\$74/\$49	\$29	\$79/\$54	\$34
Bunkhouse Cabanas	\$89/\$64	\$44	\$94/\$69	\$49
Pete's Bungalow	\$104/\$79	\$59	\$109/\$84	\$64
1 Drive a la Ma alcan da (Erida).	Cotumelou (0, Cumelou (), and (lalida va		

¹Prime is Weekends (Friday, Saturday & Sunday) and Holidays

²Non-Prime is Weekdays Monday through Thursday) excluding Holidays

³ Half day reservations available 10am – 2:30pm or 3:30pm – 8:00pm.

4. <u>Picnic area reservations – Water Mine</u>. Staff proposes the following adjustments to picnic area reservation fees. These fees were last updated in FY 2005.

Picnic Area Reservations – Water Mine and Lake Fairfax Park					
	CURF	RENT	PROPO	DSED	
	Full-Day Rental		Full-Day Rental		
	Prime ¹ /Non-Prime ²	Half-Day Rental ³	Prime ¹ /Non-Prime ²	Half-Day Rental ³	
Big Auger	\$300/\$200		\$325/\$225	\$225/\$150	
1/4 Big Auger			\$99	\$49	
Top Railer			\$325/\$225	\$225/\$150	
¹ ⁄ ₄ Top Railer			\$99	\$49	
¹ Prime is Weekends (Friday, Saturday & Sunday) and Holidays					
² Non-Prime is Weekdays Monday through Thursday) excluding Holidays					
³ Holf day record	tiona available: 10am 2:20pm	or 2.20nm 0.00nm			

³Half day reservations available: 10am – 2:30pm or 3:30pm – 8:00pm.

5. <u>Batting Cage Fee.</u> Staff recommends establishing the following batting cage fees at Braddock Park. These fees are consistent with the fees charged by the previous operator.

Batting Cage Fee – Braddock Park				
	CURRENT FEE	PROPOSED FEE		
2 Token		\$ 5		
5 Token		\$10		
12 Token		\$20		
1/2 Hour Rental		\$24		
One Hour Rental		\$44		
150 Pitches		\$14		

Historic Property Rental

Current Situation

- Historic Property Rental Services (HPRS) was moved in FY 2015 from the Resource Management Division to Park Services. At that time, minor changes were made to the fee structure aligning the security deposits and eliminating the out-of-county fee.
- HPRS sites are challenged with increasing operating costs, which are especially significant in the areas of utilities, staffing and repair/maintenance of these historic structures.
- The approved rental prices of these sites have not changed in over ten years, resulting in below market rental rates.
- Individual rentals have increased over the last five years with increasing requests for longer rentals than the standard 4-hour time frame, resulting in increased revenue from fees for extra rental hours.
- The Community/Civic, Government rental rates have not changed since FY 2009. Staff proposes a minimal increase to the base and extra hour rates.

Proposed Historic Property Rental Fee Adjustments:

1. <u>Historic Properties Rental Services – private rental rates</u>. Staff proposes the following changes to fees for private rentals, which have not been adjusted in over a decade.

Historic Properties Rental Services – Private Rentals

	CURRENT		PROPC	OSED
	Base 4 Hours	<u>Extra Hour</u>	Base 4 Hours	<u>Extra Hour</u>
Cabell's Mill	\$800	\$200	\$850	\$225
Clark House	\$380	\$ 95	\$400	\$100
Forestville Schoolhouse	\$320	\$80	\$350	\$100
Great Falls Grange	\$800	\$200	\$850	\$225
Hunter House	\$600	\$150	\$625	\$175
Stone Mansion	\$600	\$150	\$625	\$175
Wakefield Chapel	\$420	\$140	\$450	\$150

 <u>Historic Properties Rental Services – community/civic rental rates</u>. Staff proposed the following adjustments to fees for community/civic rentals, last updated in FY 2009. Elimination of the 2 Facilities, 1 Location (Forestville Schoolhouse, Great Falls Grange) fee is also proposed, since this fee has not been used since separate fees were established for each of these facilities.

Historic Properties Rental Services - Community/Civic Rentals

	CURRENT		PROF	POSED
	<u>1st Hour</u>	<u>Extra Hour</u>	<u>1st Hour</u>	<u>Extra Hour</u>
Cabell's Mill	\$55	\$20	\$60	\$25
Clark House	\$55	\$20	\$60	\$25
Dranesville Tavern	\$55	\$20	\$60	\$25
Forestville Schoolhouse	\$55	\$20	\$60	\$25
Great Falls Grange	\$55	\$20	\$60	\$25
Hunter House	\$55	\$20	\$60	\$25
Stone Mansion	\$55	\$20	\$60	\$25
Wakefield Chapel	\$55	\$20	\$60	\$25

 Historic Properties Rental Services – community/civic rental rates – 2 Facilities, 1 Location (Forestville Schoolhouse and Great Falls Grange). Elimination of this fee is also proposed because it has not been used since separate fees were established for each of these facilities.

> Historic Properties Rental Services – Community/Civic Rentals 2 Facilities, 1 Location (Forestville Schoolhouse, Great Falls Grange)

	CURRENT	PROPOSED
First Hour	\$55	Delete
Each Additional Hour	\$20	Delete

Group Walk/ Run Trail Use

Current Situation

- Currently there are two types of permits available to customers Park Special Use and Business Activity Permits. Twenty-five percent of the permits issued are for trail use for races or walks in FCPA parks.
- The demand for groups to utilize FCPA parks for races is increasing. Prime dates for popular parks fill up quickly once availability is opened for requests. With the impact on park resources increasing each year, establishing a trail use fee will help to offset operating expenses and sustain revenue growth.
- Similar trail use fees are currently in effect at NOVA Parks and at the Maryland National Park & Planning Commission.
- The proposed fee is in addition to any other applicable fees.

Proposed Group Walk/ Run Trail Use Fee Adjustments:

1. <u>Group Walk/Run Trail Use fees</u>. Staff proposes the following fee structure for group walk/run trail use.

Group Walk/ Run Trail Use Fees

	CURRENT	PROPOSED
Walk/Run Trail use (25-99 people)		\$ 50
Walk/Run Trail use (100-249 people)		\$100
Walk/Run Trail use (250-499 people)		\$200

Proposed Fee Schedule Wording

Group Walk/Run trail use fees - An activity on trails, parts of trails, or park paths, whether or not the event begins or ends on park property.

These fees are not charged for school cross country practices, but are applicable to all cross country meets held on park property.

These fees are in addition to any other applicable fees.

An event with more than 500 people will fall under the Large Special Event fee structure in the Fee Schedule.

Reservable Picnic Areas and Shelters

Current Situation

After each picnic season evaluations are conducted of use and demand data and of potential additions or deletions to the inventory of reservable picnic areas. Staff is also surveyed for suggestions and or identification of possible service enhancements. Based on these evaluations and input, staff recommends the following:

- Staff proposes a minimal increase to the shelter fee at Bren Mar for prime reservations only based on increased demand during peak reservation times.
- Staff proposes a fee increase to Picnic Area #2 at Burke Lake Park for full-day prime reservations, also due to increased demand.
- Staff proposes a minimal increase to the shelter at Clemyjontri Park. A second canopy was installed at the park in 2018 to accommodate increased demand. In addition to the increased demand, the park has also expanded the parking lot and added another trackless train adding further value to picnic reservations made at this facility.
- Staff proposes a minimal increase to the shelter at Frying Pan for half-day reservations only. The demand for half day reservations has exceeded the demand for full day reservations.
- Staff proposes a fee increase to Picnic Area #3 at Lake Accotink for full-day prime reservations; staff proposes a smaller increase of \$25 for the non-prime reservations. The previous fee was less than the smaller picnic area fees at Lake Accotink.
- Staff proposes a fee increase to the picnic area at Martin Luther King Jr. Park due to increased demand.
- Staff proposes adding fees to complement the following new picnic facilities: a shelter at Eakin Park, a canopy picnic area at Frying Pan Farm Park and a picnic area at Sully.
- Staff dismantled damaged canopies at Lake Accotink Canopy #1 and the Playground Canopy last year. These facilities were converted from shelters to picnic areas, but fees remained consistent with shelter pricing. The current proposal adjusts fees at these two facilities to reflect their changed status to picnic areas.

Proposed Reservable Picnic Shelter and Picnic Area Fee Adjustments:

1. <u>Picnic shelter and picnic area reservation rental fees</u>. Staff proposes the following changes to picnic reservation fees.

CURRE	ENT FEE	PROPOSED FEE	
Full-Day Rental	Half-Day Rental	Full-Day Rental	Half-Day Rental
Prime/Non-Prime	Prime/Non-Prime	Prime/Non-Prime	Prime/Non-Prime
\$125 / \$100	N/A / \$65	\$150 / NC	N/A / \$65
		\$100 / \$75	\$75 / \$50
\$185 / \$100	N/A / \$80	\$125 / NC	N/A / \$75
\$100 / \$80	N/A / \$50	\$85 / \$75	N/A / NC
\$90 / \$75	N/A / \$50	\$125 / \$100	N/A / \$75
\$300 / \$200	\$195 / \$130	\$325 / \$225	\$225 / \$150
\$75 / \$55	N/A	\$100 / \$80	N/A
		\$125 / \$75	N/A
\$75 / \$60	N/A	\$80 / NC	N/A
\$165 / \$165	\$120 / \$120	\$170 / \$170	\$125 / \$125
		\$80 / \$50	
\$335 / \$225	\$215 / \$170	NC / NC	\$225 / NC
	Full-Day Rental Prime/Non-Prime \$125 / \$100 \$185 / \$100 \$100 / \$80 \$90 / \$75 \$300 / \$200 \$75 / \$55 \$75 / \$60 \$165 / \$165	Prime/Non-Prime Prime/Non-Prime \$125 / \$100 N/A / \$65 \$185 / \$100 N/A / \$65 \$185 / \$100 N/A / \$80 \$100 / \$80 N/A / \$50 \$90 / \$75 N/A / \$50 \$300 / \$200 \$195 / \$130 \$75 / \$55 N/A \$75 / \$55 N/A \$75 / \$60 N/A \$165 / \$165 \$120 / \$120	Full-Day Rental Half-Day Rental Full-Day Rental Prime/Non-Prime Prime/Non-Prime Prime/Non-Prime \$125 / \$100 N/A / \$65 \$150 / NC \$125 / \$100 N/A / \$65 \$150 / NC \$100 / \$75 \$185 / \$100 N/A / \$80 \$125 / NC \$100 / \$80 N/A / \$50 \$85 / \$75 \$90 / \$75 N/A / \$50 \$125 / \$100 \$300 / \$200 \$195 / \$130 \$325 / \$225 \$75 / \$55 N/A \$100 / \$80 \$125 / \$100 \$75 / \$55 N/A \$100 / \$80 \$75 / \$55 N/A \$100 / \$80 \$125 / \$75 \$75 / \$55 N/A \$100 / \$80 \$125 / \$75 \$75 / \$60 N/A \$80 / NC \$165 / \$165 \$120 / \$120 \$170 / \$170 \$80 / \$50

N/A denotes a fee that is not available for the time slot indicated.

NC denotes time slots in which no change is proposed to the current fee.

Mobile Food Vending

Current Situation

- The mobile food vending program started as a pilot in FY 2013 with nine locations available for mobile food vendors, and has grown into an established program with 15 vending pads at 13 park locations. Now that the program has been formalized, staff recommends incorporating the mobile food vending fees into the Park Authority Fee Schedule.
- There has not been a fee increase since inception of the pilot program in FY 2013. Under the pilot program fee structure, the mobile food vending program has seen steady growth. There are typically multiple vendors now applying for each vending pad location annually.
- Despite the high demand for vending opportunities, some vendors continue to make only minimum monthly payments, or fail to vend on a consistent basis. Staff believes that an increase to the minimum monthly payment will incentivize mobile food vendors to vend more often every month in order to recoup their increased costs, benefiting all parties including the vendor, the Park Authority and park users.
- This proposed fee increase would not impact most vendors, as the majority already pay the 15% commission rate as opposed to the monthly minimum.

Proposed Mobile Food Vending Fee Adjustments:

1. <u>Mobile food vending fees</u>. Staff proposes the following changes to mobile food vending fees.

Makila Eastl Mandia a Damait	Mobile Food Vending Fees CURRENT	PROPOSED	
Mobile Food Vending Permit Application Fee	\$150	\$200	
Mobile Food Vending Fee	\$150/month or 15% of gross revenue, whichever is greater	\$200/month or 15% of gross revenue, whichever is greater	

Outdoor Multi-Purpose Area Rental – Lake Fairfax Park

Current Situation

- The multipurpose field at Lake Fairfax Park is a large open space that can be used for a variety of programs and events and also serves multiple non-traditional sports leagues that do not receive allocations for standard athletic fields. The field is the size of approximately four full-size rectangular fields, of which about one-third of the space is allocated by the Neighborhood and Community Services for scheduled cricket matches. The remaining two-thirds of the space is divided into roughly equalsized field spaces, designated as areas A and B, and available for rental.
- In FY 2010 an hourly rental rate was established for areas A and B. The fee has not changed since it was first established. Staff believes that sufficient demand now exists to warrant an increase.

Proposed Outdoor Multi-Purpose Area Rental Fee Adjustment:

1. <u>Lake Fairfax outdoor multi-purpose area rental fees</u>. Staff proposes the following adjustment to the outdoor multi-purpose area rental fee at Lake Fairfax Park.

Outdoor Multi-Purpose Area Rental Fee – Lake Fairfax Park CURRENT PROPOSED

Hourly Rental	\$20/hour for each of 2 designated	\$30/hour for each of two designated
Fee, per field	field areas – areas A and B	field areas – areas A and B

Garden Plot Rental

Current Situation

- At the conclusion of each Fiscal Year an evaluation is conducted on the fees charged for use of facilities.
- In FY 2013 the Park Authority Board approved a three-year program of incremental fee increases from 2013-2015 to help recover costs associated with the garden plot rental program. The last fee increase associated with the three-year fee adjustment was implemented in FY 2015.
- From FY 2017 to FY 2018, costs associated with the garden plot rental program increased by 20%. The increase was largely due to the increased cost of water.
- Demand exceeds supply in the garden plot program, with waitlists that number 500 across the program. In order to meet demand, the Park Authority is working to add additional garden plots which will incur start-up costs and increase necessary staff expenses associated with managing the program.
- Additional revenue will assist with maintenance expenses associated with lifecycle improvements and wear and tear.

Proposed Garden Plot Rental Fee Adjustments:

1. <u>Garden Plot rental fees:</u> Staff proposes the following changes to garden plot rental fees. In order to reduce the impact of recommended fee adjustments, staff proposes to spread the impact out over a three-year time span, mirroring the fee increase that was implemented between FY 2013 and FY 2015.

Garden Plot Rental Fees				
	CURRENT PROPOSED			D
		<u>FY19</u>	<u>FY20</u>	<u>FY21</u>
Full Plot, 20x30, w/water availability Half Plot or Full Plot, w/out water availability	\$125 \$120	\$130 \$125	\$135 \$130	\$140 \$135

Group Admission – Nature Centers, Historic Sites, Frying Pan Farm Park & Green Spring Gardens

Current Situation

- At the conclusion of each Fiscal Year an evaluation is conducted on the fees charged for use of facilities.
- The For Profit/Commercial Group Admission Fee was established for Nature Centers, Historic Sites and Green Spring Gardens in 2015 in order to encourage groups to schedule visits ahead of time and to mitigate the impact of these groups on park property and the visitor experience of other park users.
- Many large groups that visit these sites are non-commercial, however, and are currently exempt from paying the established fee.
- Staff recommends abolishing the more limiting For Profit/Commercial Group Admission fee in favor of a more broadly applicable fee structure for all groups of 12 or more. This will help site staff to both better manage the operational impact of large groups and implement group fees more consistently.
- The proposed group fee structure includes a flat rate for groups of 12 to 60 people plus an additional per person charge for each additional person over 60. Adopting this format for group pricing help site staff to better communicate and administer group fees.
- Staff also recommends adding Frying Pan Farm Park to the list of sites charging group fees.

Proposed Group Admission Fees – Nature Centers, Historic Sites, Frying Pan Farm Park and Green Spring Gardens:

1. <u>Group admission fees</u>. Per the above discussion, staff proposes eliminating the existing For Profit/Commercial per person admission at nature centers, historic sites and Green Spring Gardens in favor of a more generally applicable group admission fee structure at nature centers, historic sites, Green Spring Gardens and Frying Pan Farm Park.

For Profit/Commercial Group Adm Nature Centers, Historic Sites, & Green S		PROPOSED		
Group Admission, per person – for profit/commercial groups of 12 or more	\$ 3	Delete		
Group Admission* – Nature Centers, Historic Sites, Frying Pan Farm Park & Green Spring Gardens				
	CURRENT	PROPOSED		
Group Admission, per group (12-60 people) Group Admission, per person, each additional person in groups over 60 people *Groups of 12 or more. Fees applicable at E.C Lawrence, Hidden Oaks Nature	 	\$ 30 \$ 1		
Huntley Meadows Park, Riverbend Park, Colvin Run Mill Park, Sully Historic S Pan Farm Park.				



Schedule of Rates, Fees & Other Charges







Effective April 1, 2018

Table of Contents

Alcoholic Beverage Permit	32
Amphitheater Rental	
Athletic Field Rental	34
Boat Launch	16
Business Activities License Fee	33
Camping	18
Canoe & Kayak Rentals	
Carousel Rides	18
Clemyjontri Park	
Commercial Photography Fees	34
Commercial Use of Park Lands	
Entrance Fees – Burke Lake	
Event Staging Area Rental Fee – Burke Lake	
For Profit/Commercial Group Admission - Burke Lake, Lake Accotink, Lake Fairfax	
For Profit/Commercial Group Admission - Nature Centers, Historic Sites, Green Spring	
Frying Pan Park Equestrian Center and Visitor Center	
Garden Plots	34
Golf Course Fees	
Frequent Player Passes	
Greens Fees	
Laurel Hill Golf Club	
Miscellaneous Golf Fees	
Green Spring Gardens Room Rental Fees	
Historic Huntley Facility Rental	
Historic Properties Rental Services Rental Rates	
Martin Luther King Pool	
Miniature Golf	
Nature Center Room Rental	
Outdoor Multi-Purpose Area Rental – Lake Fairfax Park	20
Park Use Permit Application Fee	
Pedal Boat Rentals	
Picnic Area & Picnic Shelter Reservations	
Platform Tennis Rental	
Private Group Food Vendor Permit Fee	24
RECenter Fees	-
Discount Fast Pass	
Facility Rental Rates	
Field House Rental	
General Admissions	
Ice Skating Fees Indoor Swimming Pool Base Rates	
Leisure Fitness Passes	
Our Special Harbor Sprayground	
Playroom Drop-In	
Room Rental – General Schedule of Rates Racquetball/Handball/Walleyball and Squash Court Rentals	
Riverbend Park	14
Rowboat Rentals	
Skate Park Rental Fees	
Special Event Reservation Fees Sully Visitor Center	
Tennis Court Reservations	
Tour Boat Rides	
Train Ride – Burke Lake	
Turner Farm Observatory & Classroom Rental Fees	
Volleyball Court Rental	
Water Mine Family Swimmin' Hole	
where while i while i while in the	



Greens Fees

	In-Season Greens Fees			es
	We	ekday	W	eekend
Course	<u>9 Holes</u>	18 Holes	9 Holes	s <u>18 Holes</u>
Burke Lake	\$ 16	\$ 22	\$ 20	\$ 27
Jefferson	\$ 20		\$ 25	
Oak Marr	\$17		\$ 20	
Pinecrest	\$ 19		\$ 23	
Greendale	\$ 22	\$ 31	\$ 28	\$ 40
Twin Lakes-Lakes & Oaks Courses	\$ 27	\$ 40	\$ 34	\$ 51

In-season weekdays are defined as follows:

Burke Lake, Jefferson, Oak Marr, Pinecrest: Mon. – Fri., mid-March – mid-December. Greendale and Twin Lakes: Mon. – Thurs., April – October.

In-season weekends are defined as follows:

Burke Lake, Jefferson, Oak Marr, Pinecrest: weekends and holidays, mid-March – mid-December. Greendale and Twin Lakes: Friday – Sunday, April – October.

	Off-Season Greens Fees			es
	Weekday		Weekend	
Course	9 Holes	18 Holes	9 Holes	18 Holes
Burke Lake	\$16	\$ 22	\$16	\$ 22
Jefferson	\$18		\$18	
Oak Marr	\$17		\$17	
Pinecrest	\$18		\$18	
Greendale	\$ 21	\$ 30	\$ 22	\$ 32
Twin Lakes-Lakes & Oaks Courses	\$ 23	\$ 35	\$ 28	\$ 42

Off-season weekdays are defined as follows:

Burke Lake, Jefferson, Oak Marr, Pinecrest: Mon. – Fri., mid- December – mid-March. Greendale and Twin Lakes: Mon. – Fri., November – March.

Off-season weekends are defined as follows:

Burke Lake, Jefferson, Oak Marr, Pinecrest: Sat., Sun. and holidays, mid- December – mid-March. Greendale and Twin Lakes: Sat., Sun. and holidays, November – March.

Pleasant Valley Golfer's Club at Richard Jones Park is managed independently from the other FCPA courses by a lessee. For fee information call, (703) 222-7900.



Frequent Player Pass Rates Burke Lake Jefferson Oak Marr Pinecrest Greendale Twin Lakes **Condit**ions 1. Discount passes are available for purchases of 5, 10 or 15 greens fees. 2. Passes expire 24 months from date of sale. 3. Multi-round junior and senior discounts are also offered for non-prime time play. 4. These discounts do not apply to Pleasant Valley Golfers Club. **Percent Discount off Green Fees** 5% - 5 Round Pass 10% - 10 Round Pass 15% - 15 Round Pass 35% - Junior/Senior Pass (Non-Prime Time)¹

¹Senior discount applies to those aged 65 or older. Junior discount applies to age 17 and under.



Laurel	Hill	Golf	Club

<u>Greens Fees – 18 Holes¹</u>				
Prime Season (April 1 – October 31)		Non-Prime Season (Nov 1 – March 31)		
Weekdays (Mon-Fri)	\$ 74	Weekdays (Mon-Fri)	\$ 64	
Weekdays, Twilight (start time varies)	\$ 64	Weekdays, Twilight (start time varies)	\$ 54	
Weekends and Holidays	\$ 99	Weekends and Holidays	\$ 79	
Weekends and Holidays, Twilight		Weekends and Holidays, Twilight		
(start time varies)	\$ 79	(start time varies)	\$ 69	

<u>Greens Fees – 9 Holes¹</u>

Prime Season (April 1 – October 31)	
Weekdays (Mon-Fri), after 4 p.m.	\$ 34
Weekends/Holidays, after 4 p.m.	\$ 44

¹Greens fees include power cart or accessible power cart rental.

Weekday Multi-Round Golf Passes

Conditions

- 1. Junior and senior discount passes are available for purchases of 5, 10 or 15 weekday green fees at a time. Senior discount applies to those aged 65 or older.
- 2. Passes expire 24 months from date of sale.
- 3. Prime season multi-round discount: 35% off Prime Season, Weekdays (Monday-Thursday) greens fee. Use limited to weekdays throughout the year.
- 4. Non-prime season multi-round discount: 35% off Non-Prime Season, Weekdays (Monday-Thursday) greens fee. Use limited to weekdays in non-prime season only.

Annual Memberships

Full Golf Membership - Individual	\$ 5,000
Full Golf Membership - Spouse or Other Immediate Family Member	\$ 2,500
Weekday Golf Membership – Individual	\$ 3,000

Driving Range Fees		Golf Prac	tice Chipping Area	
Small Bag	\$ 7	Per Use	\$4.00	
Large Bag	\$ 12			
Facility Rentals				

Facility Rentals

Conference Room (per hour) \$ 125

Banquet Room:		Banquet Room and Tower Grill:	
Per Hour, 6 Hour Minimum	\$300	Per Hour, 6 Hour Minimum	\$400
Each Additional Hour	\$300	Each Additional Hour	\$400



	Miscellaneous	Golf Fees	
	Power Cart I	Rentals	
Greendale & Twin Lakes Golf		ak Marr, Jefferson & Pinecrest Golf Courses (per person)	
	13*	9 Holes \$ 10*	
2 nd nine \$	5*	2^{nd} nine \$ 5*	
18 holes \$	18*		
	Accessible Power		
Burke Lake Oak M			
9 holes \$ 11* 9 holes \$ 11	* 9 holes $$10^{\circ}$		
18 holes \$ 19*		18 holes \$ 18*	
	Group Use Sche		
	All Golf Courses, exce		
	Regular - \$10 per golfer		
	Shotgun - \$10 per golfer	<u>plus</u> Greens Fee	
	Driving Cag		
	Pinecrest Golf Co	5	
	Small Bucket	\$ 3	
	Large Bucket	\$ 4	
	Driving Net		
	Greendale Golf Co	ourse Only	
	Small Bucket	\$ 1	
<u>Golf Simulator Rental Fees – Pinecrest Golf Course</u>			
	1 st hour	\$ 50	
	Each additional hour	\$ 30	
	*Item fee inclu	des tax.	



Miscellaneous Golf Fees (cont.)

Facility Rental

Twin Lakes Oaks Room Weddings/Parties: \$400/hour, 6 hour minimum Meetings: \$225/hour, 3 hour minimum

Driving Range Fees

Burke Lake Golf Center & Oal	k Marr Golf Complex
Small Bucket	\$ 7
Large Bucket	\$12
Jumbo Bucket	\$14
Super Bucket	\$17
Twin Lakes Golf	Course
Small Bucket	\$7
Large Bucket	\$12

Golf Practice Area

Oak Marr Golf Complex Only Per Use \$4

Indoor Range

Pine	crest (Golf	Course	Only
1 11100		0011	course	omy

Range Use (½ Hour)\$ 5



		Genera	l Admissio	ns – All RECe	enters	
			Single Entry	Admissions		
Per V	'isit				Base Rate	Discount Rate ¹
Adult (non-senio	ors 19 and	older)			\$12.50	\$10.00
Youth/Student (5	5-18 Years	$(s)^2$			\$10.50	\$ 6.50
Child (0-4 years	with aduly	t or senior admis	sion)		FREE	FREE
Senior ³			,		\$10.50	\$ 6.50
Family (1-2 adul	Its and up	to 4 children for	a total of 5 re	ated individuals)	\$34.00	\$20.00
	r			roup Rate	40	+=0000
Groups o	f 12-50 w	ith advance rese			eive 25% off daily a	admission rate
					receive 10% off dat	
Oroups of 51		with advance ies		one Fee		ity admission rate
ז	Eeo for o r	on participating			ng youth/students	\$2.00
1	ree for a n	ion-participating	-		ng youth/student:	\$2.00
				Programs		
			-	participant		
				te Rates		
		Please cal	1 (703) 324-8	516 for rate infor	mation.	
		1				
	2			th proof of County Re	•	
	² Discount	rate available for age			ge or vocational school	I.D.
All gene	eral admissio	n fees include use of	Age 65 Swimming pool	or older. fitness room locker r	ooms & gymnasium, w	here available
7 III gene	fur admissio	in rees menude use or			ooms & gymnasiam, w	
				Fast Passes		
		(25 admissio	ons, expires 24	months from da	te of sale)	
Pass '	Type				Base Rate	Discount Rate1
Adult (non-senio	ors 19 and	older)			\$227	\$159
Youth/Student (Student)	5-18 Years	$(s)^2$			\$227	\$147
Senior ³					\$227	\$147
Fairfax County H	Employees	s^4				\$147
•	1 0		rate available with	n proof of County Re	sidency.	
	² Discount	rate available for age			ge or vocational school	I.D.
4		-	³ Age 65	or older.	-	
⁴ C		-	³ Age 65	or older.	ge or vocational school School employees and	
	County emplo	byee rate available to	³ Age 65 all Fairfax Count	or older. y and Fairfax County	School employees and	families.
	County emplo	byee rate available to	³ Age 65 all Fairfax Count room, locker roo	or older. y and Fairfax County	School employees and	
	County emplo	oyee rate available to vimming pool, fitness	³ Age 65 all Fairfax Count s room, locker roo where a Leisure Fit	or older. y and Fairfax County ms, gymnasium, racq vailable. ness Passes	School employees and uetball court rental & d	families.
	County emplo	oyee rate available to vimming pool, fitness I (Unlimit	³ Age 65 all Fairfax Count room, locker roo where a Leisure Fit ed facility usa	or older. y and Fairfax County ms, gymnasium, racq vailable. ness Passes ge during term of	School employees and uetball court rental & d	families. aily public ice skating session f
	County emplo ide use of sw	oyee rate available to vimming pool, fitness I (Unlimit ONTHLY	³ Age 65 all Fairfax Count s room, locker roo where a Leisure Fit ed facility usa 6 MC	or older. y and Fairfax County ms, gymnasium, racq vailable. ness Passes ge during term of DNTHS	School employees and uetball court rental & d f pass) 12 M	families. aily public ice skating session for the second s
iscount Fast Pass fees inclu	County emplo ide use of sw MO <u>Base</u>	oyee rate available to vimming pool, fitness (Unlimit ONTHLY <u>Discount</u> ¹	³ Age 65 all Fairfax Count room, locker roo where a Leisure Fit ed facility usa 6 MC <u>Base</u>	or older. y and Fairfax County ms, gymnasium, racq vailable. ness Passes ge during term of DNTHS <u>Discount</u> ¹	School employees and uetball court rental & d f pass) 12 M <u>Base</u>	families. aily public ice skating session fo iONTHS <u>Discount</u> ¹
iscount Fast Pass fees inclu Single Adult	County emplo ide use of sw MO <u>Base</u> \$ 105	oyee rate available to vimming pool, fitness I (Unlimit ONTHLY <u>Discount</u> ¹ \$ 74	³ Age 65 all Fairfax Count s room, locker roo where a Leisure Fit ed facility usa 6 MC <u>Base</u> \$ 524	or older. y and Fairfax County ms, gymnasium, racq vailable. ness Passes ge during term of DNTHS <u>Discount</u> ¹ \$ 367	School employees and uetball court rental & d f pass) 12 M <u>Base</u> \$ 957	families. aily public ice skating session for iONTHS <u>Discount</u> ¹ \$ 669
biscount Fast Pass fees inclu Single Adult 2 Person Adult	County emplo nde use of sw MO <u>Base</u> \$ 105 \$ 164	oyee rate available to vimming pool, fitness (Unlimit ONTHLY <u>Discount</u> ¹ \$ 74 \$ 115	³ Age 65 all Fairfax Count s room, locker roo where a Leisure Fit ed facility usa 6 MC <u>Base</u> \$ 524 \$ 823	or older. y and Fairfax County ms, gymnasium, racq vailable. ness Passes ge during term of DNTHS <u>Discount</u> ¹ \$ 367 \$ 576	School employees and uetball court rental & d Epass) 12 M <u>Base</u> \$ 957 \$ 1,504	families. aily public ice skating session f ONTHS <u>Discount</u> ¹ \$ 669 \$ 1,052
biscount Fast Pass fees inclu Single Adult 2 Person Adult Dependent ⁴	County emplo ide use of sw MO <u>Base</u> \$ 105 \$ 164 \$ 27	oyee rate available to vimming pool, fitness (Unlimit DNTHLY <u>Discount</u> ¹ \$ 74 \$ 115 \$ 19	³ Age 65 all Fairfax Count s room, locker roo where a Leisure Fit ed facility usa 6 MC <u>Base</u> \$ 524 \$ 823 \$ 130	or older. y and Fairfax County ms, gymnasium, racq vailable. ness Passes ge during term of DNTHS <u>Discount</u> ¹ \$ 367 \$ 576 \$ 91	School employees and uetball court rental & d F pass) 12 M <u>Base</u> \$ 957 \$ 1,504 \$ 237	families. aily public ice skating session f ONTHS <u>Discount</u> ¹ \$ 669 \$ 1,052 \$ 166
biscount Fast Pass fees inclu Single Adult 2 Person Adult Dependent ⁴ Youth/Student ²	County emplo nde use of sw MO <u>Base</u> \$ 105 \$ 164	oyee rate available to vimming pool, fitness (Unlimit ONTHLY <u>Discount</u> ¹ \$ 74 \$ 115	³ Age 65 all Fairfax Count s room, locker roo where a Leisure Fit ed facility usa 6 MC <u>Base</u> \$ 524 \$ 823	or older. y and Fairfax County ms, gymnasium, racq vailable. ness Passes ge during term of DNTHS <u>Discount</u> ¹ \$ 367 \$ 576	School employees and uetball court rental & d Epass) 12 M <u>Base</u> \$ 957 \$ 1,504	families. aily public ice skating session f ONTHS <u>Discount</u> ¹ \$ 669 \$ 1,052
biscount Fast Pass fees inclu Single Adult 2 Person Adult Dependent ⁴	County emplo ide use of sw MO <u>Base</u> \$ 105 \$ 164 \$ 27	oyee rate available to vimming pool, fitness (Unlimit DNTHLY <u>Discount</u> ¹ \$ 74 \$ 115 \$ 19	³ Age 65 all Fairfax Count s room, locker roo where a Leisure Fit ed facility usa 6 MC <u>Base</u> \$ 524 \$ 823 \$ 130	or older. y and Fairfax County ms, gymnasium, racq vailable. ness Passes ge during term of DNTHS <u>Discount</u> ¹ \$ 367 \$ 576 \$ 91	School employees and uetball court rental & d F pass) 12 M <u>Base</u> \$ 957 \$ 1,504 \$ 237	families. aily public ice skating session f ONTHS <u>Discount</u> ¹ \$ 669 \$ 1,052 \$ 166
Discount Fast Pass fees inclu Single Adult 2 Person Adult Dependent ⁴ Youth/Student ²	County emplo nde use of sw MO <u>Base</u> \$ 105 \$ 164 \$ 27 \$ 105	oyee rate available to vimming pool, fitness (Unlimit ONTHLY <u>Discount</u> ¹ \$ 74 \$ 115 \$ 19 \$ 69	³ Age 65 all Fairfax Count s room, locker roo where a Leisure Fit ed facility usa 6 MC <u>Base</u> \$ 524 \$ 823 \$ 130 \$ 524	or older. y and Fairfax County ms, gymnasium, racq vailable. ness Passes ge during term of DNTHS <u>Discount</u> ¹ \$ 367 \$ 576 \$ 91 \$ 341	School employees and uetball court rental & d <u>F pass)</u> 12 M <u>Base</u> \$ 957 \$ 1,504 \$ 237 \$ 957	families. aily public ice skating session f ONTHS <u>Discount</u> ¹ \$ 669 \$ 1,052 \$ 166 \$ 622
Discount Fast Pass fees inclu Single Adult 2 Person Adult Dependent ⁴ Youth/Student ² Senior Single ³	County emplo ide use of sw MO <u>Base</u> \$ 105 \$ 164 \$ 27 \$ 105 \$ 105 \$ 105	vimming pool, fitness <i>imming pool, fitness</i> <i>(Unlimit)</i> NTHLY <u>Discount</u> ¹ \$ 74 \$ 115 \$ 19 \$ 69 \$ 69 \$ 69	³ Age 65 all Fairfax Count room, locker roo where a Leisure Fit ed facility usa 6 MC <u>Base</u> \$ 524 \$ 823 \$ 130 \$ 524 \$ 524 \$ 524	or older. y and Fairfax County ms, gymnasium, racq vailable. ness Passes ge during term of DNTHS <u>Discount</u> ¹ \$ 367 \$ 576 \$ 91 \$ 341 \$ 341	School employees and uetball court rental & d f pass) 12 M <u>Base</u> \$ 957 \$ 1,504 \$ 237 \$ 957 \$ 957 \$ 957	families. aily public ice skating session for CONTHS Discount ¹ \$ 669 \$ 1,052 \$ 166 \$ 622 \$ 622 \$ 622
Discount Fast Pass fees inclu Single Adult 2 Person Adult Dependent ⁴ Youth/Student ² Senior Single ³ Sr. 2 Person ³ Sr./Non-Senior ³	County emplo ide use of sw MO <u>Base</u> \$ 105 \$ 164 \$ 27 \$ 105 \$ 164 \$ 164 \$ 164	oyee rate available to vimming pool, fitness (Unlimit DNTHLY <u>Discount</u> ¹ \$ 74 \$ 115 \$ 19 \$ 69 \$ 69 \$ 69 \$ 107	³ Age 65 all Fairfax Count room, locker roo where a Leisure Fit ed facility usa 6 MC <u>Base</u> \$ 524 \$ 823 \$ 130 \$ 524 \$ 524	or older. y and Fairfax County ms, gymnasium, racq vailable. ness Passes ge during term of DNTHS <u>Discount</u> ¹ \$ 367 \$ 576 \$ 91 \$ 341 \$ 341 \$ 341 \$ 535	School employees and uetball court rental & d Epass) 12 M <u>Base</u> \$ 957 \$ 1,504 \$ 237 \$ 957 \$ 957 \$ 957 \$ 1,504 \$ 1,504	families. aily public ice skating session fo IONTHS Discount ¹ \$ 669 \$ 1,052 \$ 166 \$ 622 \$ 622 \$ 622 \$ 977 \$ 1,015
Discount Fast Pass fees inclu Single Adult 2 Person Adult Dependent ⁴ Youth/Student ² Senior Single ³ Sr. 2 Person ³	County emplo ide use of sw MO <u>Base</u> \$ 105 \$ 164 \$ 27 \$ 105 \$ 105 \$ 105 \$ 164	vyee rate available to vimming pool, fitness (Unlimit DNTHLY <u>Discount</u> ¹ \$ 74 \$ 115 \$ 19 \$ 69 \$ 69 \$ 69 \$ 107 \$ 111 \$ 137	³ Age 65 all Fairfax Count room, locker roo where a Leisure Fit ed facility usa 6 MC <u>Base</u> \$ 524 \$ 823 \$ 130 \$ 524 \$ 525 \$	or older. y and Fairfax County ms, gymnasium, racq vailable. ness Passes ge during term of DNTHS <u>Discount¹</u> \$ 367 \$ 576 \$ 91 \$ 341 \$ 341 \$ 535 \$ 556	School employees and uetball court rental & d <u>Epass)</u> 12 M <u>Base</u> \$ 957 \$ 1,504 \$ 237 \$ 957 \$ 957 \$ 957 \$ 1,504 \$ 1,504 \$ 1,504 \$ 1,785	families. aily public ice skating session fo CONTHS Discount ¹ \$ 669 \$ 1,052 \$ 166 \$ 622 \$ 622 \$ 622 \$ 977
Discount Fast Pass fees inclu Single Adult 2 Person Adult Dependent ⁴ Youth/Student ² Senior Single ³ Sr. 2 Person ³ Sr./Non-Senior ³	MO Base \$ 105 \$ 164 \$ 27 \$ 105 \$ 164 \$ 105 \$ 164 \$ 164 \$ 164 \$ 195	pyee rate available to vimming pool, fitness I (Unlimit DNTHLY Discount ¹ \$ 74 \$ 115 \$ 19 \$ 69 \$ 69 \$ 69 \$ 107 \$ 111 \$ 137 ¹ Discount	³ Age 65 all Fairfax Count room, locker roo where a Leisure Fit ed facility usa 6 MC <u>Base</u> \$ 524 \$ 823 \$ 130 \$ 524 \$ 825 \$ 825 \$ 975 rate available wit	or older. y and Fairfax County ms, gymnasium, racquilable. ness Passes ge during term of DNTHS <u>Discount</u> ¹ \$ 367 \$ 576 \$ 91 \$ 341 \$ 341 \$ 535 \$ 556 \$ 683 h proof of County Re	School employees and uetball court rental & d <u>Epass)</u> 12 M <u>Base</u> \$ 957 \$ 1,504 \$ 237 \$ 957 \$ 957 \$ 957 \$ 1,504 \$ 1,504 \$ 1,504 \$ 1,785	families. aily public ice skating session fo IONTHS Discount ¹ \$ 669 \$ 1,052 \$ 166 \$ 622 \$ 622 \$ 622 \$ 977 \$ 1,015 \$ 1,249
Discount Fast Pass fees inclu Single Adult 2 Person Adult Dependent ⁴ Youth/Student ² Senior Single ³ Sr. 2 Person ³ Sr./Non-Senior ³	County emplo ide use of sw MO <u>Base</u> \$ 105 \$ 164 \$ 27 \$ 105 \$ 164 \$ 164 \$ 164 \$ 195 ² Discount	pyee rate available to vimming pool, fitness I (Unlimit DNTHLY Discount ¹ \$ 74 \$ 115 \$ 19 \$ 69 \$ 69 \$ 69 \$ 107 \$ 111 \$ 137 ¹ Discount rate available for age	³ Age 65 all Fairfax Count room, locker roo where a Leisure Fit ed facility usa 6 MC <u>Base</u> \$ 524 \$ 823 \$ 130 \$ 524 \$ 524 \$ 524 \$ 524 \$ 825 \$ 825 \$ 825 \$ 975 rate available wit es 19-24 with a va ³ Age 65	or older. y and Fairfax County ms, gymnasium, racquilable. ness Passes ge during term of ONTHS <u>Discount</u> ¹ \$ 367 \$ 576 \$ 91 \$ 341 \$ 341 \$ 535 \$ 556 \$ 683 h proof of County Re lid high school, colle or older.	School employees and uetball court rental & d <u>Base</u> \$ 957 \$ 1,504 \$ 237 \$ 957 \$ 957 \$ 957 \$ 1,504 \$ 1,504 \$ 1,785 sidency ge or vocational school	families. aily public ice skating session fo IONTHS Discount ¹ \$ 669 \$ 1,052 \$ 166 \$ 622 \$ 622 \$ 622 \$ 977 \$ 1,015 \$ 1,249
Discount Fast Pass fees inclu Single Adult 2 Person Adult Dependent ⁴ Youth/Student ² Senior Single ³ Sr. 2 Person ³ Sr./Non-Senior ³	County emplo ide use of sw MO <u>Base</u> \$ 105 \$ 164 \$ 27 \$ 105 \$ 164 \$ 164 \$ 164 \$ 195 ² Discount	pyee rate available to vimming pool, fitness I (Unlimit DNTHLY Discount ¹ \$ 74 \$ 115 \$ 19 \$ 69 \$ 69 \$ 69 \$ 107 \$ 111 \$ 137 ¹ Discount rate available for age	³ Age 65 all Fairfax Count room, locker roo where a Leisure Fit ed facility usa 6 MC <u>Base</u> \$ 524 \$ 823 \$ 130 \$ 524 \$ 524 \$ 524 \$ 524 \$ 825 \$ 825 \$ 825 \$ 975 rate available wit es 19-24 with a va ³ Age 65	or older. y and Fairfax County ms, gymnasium, racquilable. ness Passes ge during term of DNTHS <u>Discount</u> ¹ \$ 367 \$ 576 \$ 91 \$ 341 \$ 341 \$ 535 \$ 556 \$ 683 h proof of County Red lid high school, colle	School employees and uetball court rental & d <u>Base</u> \$ 957 \$ 1,504 \$ 237 \$ 957 \$ 957 \$ 957 \$ 1,504 \$ 1,504 \$ 1,785 sidency ge or vocational school	families. aily public ice skating session fo IONTHS Discount ¹ \$ 669 \$ 1,052 \$ 166 \$ 622 \$ 622 \$ 622 \$ 977 \$ 1,015 \$ 1,249
Discount Fast Pass fees inclu Single Adult 2 Person Adult Dependent ⁴ Youth/Student ² Senior Single ³ Sr. 2 Person ³ Sr./Non-Senior ³ Family	County emploinde use of sw MO Base \$ 105 \$ 164 \$ 27 \$ 105 \$ 164 \$ 105 \$ 164 \$ 164 \$ 195 ² Discount	pyee rate available to vimming pool, fitness I (Unlimit DNTHLY Discount ¹ \$ 74 \$ 115 \$ 19 \$ 69 \$ 69 \$ 69 \$ 107 \$ 111 \$ 137 ¹ Discount rate available for age	³ Age 65 all Fairfax Count or room, locker roo where a Leisure Fit ed facility usa 6 MC <u>Base</u> \$ 524 \$ 823 \$ 130 \$ 524 \$ 524 \$ 524 \$ 524 \$ 524 \$ 825 \$ 825 \$ 825 \$ 975 rate available with es 19-24 with a va ³ Age 65 in conjunction with	or older. y and Fairfax County ms, gymnasium, racquilable. ness Passes ge during term of DNTHS <u>Discount</u> ¹ \$ 367 \$ 576 \$ 91 \$ 341 \$ 341 \$ 341 \$ 535 \$ 556 \$ 683 h proof of County Redid high school, colle or older. th a pass in one of the	School employees and uetball court rental & d f pass) 12 M Base \$ 957 \$ 1,504 \$ 237 \$ 957 \$ 957 \$ 957 \$ 1,504 \$ 1,504 \$ 1,785 sidency ge or vocational school e other categories.	families. aily public ice skating session fo IONTHS Discount ¹ \$ 669 \$ 1,052 \$ 166 \$ 622 \$ 622 \$ 622 \$ 977 \$ 1,015 \$ 1,249



Indoor S	wimming Pool Base Rates (pe	r hour)
	All RECenters	
Swimming Lanes	25 Yard Pools -	\$ 25.38
	50 Meter Pools -	\$ 53.98
Diving Wells	25 Yard Pools -	\$ 94.74
	50 Meter Pools -	\$118.14
Entire Pool	25 Yard Pools -	\$ 276.06
	50 Meter Pools -	\$ 475.19
	Leisure Pool (Cub Run)	\$ 496.00
For multi-use and long term pool	rental agreements, please call the Aquatics	Pool Contracts Coordinator
	at (703)324-8587 for rate information.	

RECenter Room Rental (per hour) – General Schedule of Rates All RECenters				
All RECenters				
Room Size				
Less than 300 square feet	\$ 40			
300 – 600 square feet	\$ 50			
601 – 1,000 square feet	\$ 55			
1,001 – 1,500 square feet	\$ 65			
1,501 – 2,000 square feet	\$ 80			
More than 2,000 square feet	\$ 100			
See RECenter Facility Rental Rates for application of	f these rates to specific rooms/spaces.			



<u>Audrey Moore RECenter</u>				
	Square		Security	
<u>Facility</u>	Footage	Hourly Fee	<u>Deposit</u>	
Entire Facility ¹		\$ 1,140	\$ 300	
Club Room # 1	930	\$ 55	\$ 50	
Club Room # 2	760	\$ 55	\$ 50	
Club Room 1 and 2	1,690	\$ 80	\$ 100	
Club Room # 3	360	\$ 50	\$ 50	
Club Room #4	1,200	\$ 65	\$ 50	
Senior Center Lobby	610	\$ 55	\$ 50	
Senior Center #1	530	\$ 50	\$ 50	
Senior Center #2	670	\$ 55	\$ 50	
Senior Center 1 and 2	1,200	\$ 65	\$ 100	
Dance Studio	1,650	\$ 80	\$ 150	
Full Gymnasium – Prime Time	10,000	\$ 110	\$ 250	
1/2 Gym – Prime Time	5,000	\$ 65	\$ 250	
Full Gymnasium – Non-Prime Time ²	10,000	\$ 55	\$ 250	
1/2 Gym – Non-Prime Time	² 5,000	\$ 33	\$ 250	
Outdoor Classroom		\$ 100	\$ 50	
Swimming Pool Please see	Indoor Swimming	g Pool Rates (Page 8))	
¹ Non-profit organizat	ions will receive a 20	percent discount on RECe	enter rental fees.	



	<u>Cub Run</u>	RECenter	
	Square		Security
<u>Facility</u>	Footage	Hourly Fee	<u>Deposit</u>
Entire Facility ¹		\$ 975	\$ 300
Club Room 1	1,700	\$ 80	\$ 50
Club Room 2 or 3 (half room)	1,500 ea.	\$ 65	\$ 50
Club Room 2 and 3	3,000	\$ 100	\$ 50
Party Room	270	\$ 40	\$ 50
Conference Room	180	\$ 40	\$ 50
Swimming Pool	Please see Indoor	Swimming Pool Rates	(Page 8)
¹ Non-profit or	ganizations will receive a 2	0 percent discount on RECen	ter rental fees.
Entire Facility ¹	<u>George Washir</u> Square <u>Footage</u>	ngton RECenter Hourly Fee \$ 270	Security <u>Deposit</u> \$ 300
Entire Facility ¹ Activity Room	Square	Hourly Fee	Deposit
•	Square <u>Footage</u> 380	<u>Hourly Fee</u> \$ 270	<u>Deposit</u> \$ 300



	Robert E. Le		Security
<u>Facility</u>	Footage	Hourly Fee	<u>Deposit</u>
Entire Facility ¹	<u>1001age</u>	\$ 1,255	\$ 300
Club Room # 1	893	\$ 1,255	\$ 500 \$ 50
Club Room # 2	893	\$ 55.00	\$ 50 \$ 50
Club Room # 3	1,066	\$ 65.00	\$ 50 \$ 50
Club Room #4	472	\$ 50.00	\$ 50 \$ 50
Overlook	2,500	\$ 100.00	\$ 150 \$ 150
Dance Studio	2,300	\$ 100.00	\$ 150 \$ 150
Playroom	400	\$ 50.00	\$ 150 \$ 50
Full Gymnasium – Prime Time	20,240	\$ 220.00	\$ 250 \$ 250
2/3 Gym – Prime Time	13,500	\$ 187.00	\$ 250 \$ 250
1/2 Gym – Prime Time Time	10,120	\$ 132.00	\$ 250 \$ 250
1/3 Gym – Prime Time 1/3	10,120	\$ 82.50	\$ 250 \$ 250
Full Gymnasium – Non-Prime Time ²	20,240	\$ 110.00	\$ 250 \$ 250
2/3 Gym – Non-Prime Time ²	13,500	\$ 93.50	\$ 250 \$ 250
1/2 Gym – Non-Prime Time ²	10,120	\$ 66.00	\$ 250
1/3 Gym – Non-Prime Time ²		\$ 41.25	\$ 250
Outdoor Classroom		\$ 100.00	\$ 50

 $^2 \mbox{Non-Prime Time is Monday-Friday opening until 5:00 p.m., September-May.}$



	<u>Mt. Vernon</u>	RECenter	
	Square		Security
Facility	Footage	Hourly Fee	Deposit
Entire Facility ¹		\$ 1,320	\$ 300
Dance Room (Room 1)	912	\$ 55	\$ 50
Club Room # 2	768	\$ 55	\$ 50
Club Room # 3	432	\$ 50	\$ 50
Club Room # 4	896	\$ 55	\$ 50
Ice Arena		Please see I	ce Skating (Page 15)
Swimming Pool	Р	lease see Indoor Swin	nming Pool Rates (Page 8)

	<u>Oak Ma</u>	arr RECenter
	Square	Security
Facility	Footage	Hourly Fee Deposit
Entire Facility ¹		\$ 1,065 \$ 300
<u>Upstairs</u> :		
Exercise Room 1	1,138	\$ 65 \$ 50
Arts & Crafts Room	547	\$ 50 \$ 50
Child Care Room	715	\$ 55 \$ 50
Downstairs:		
Exercise Room 2	1,358	\$ 65 \$ 50
Exercise Room 3	1,285	\$ 65 \$ 50
Multipurpose Room	1,200	\$ 65 \$ 50
Aquatic Classroom	470	\$ 50 \$ 50
Swimming Pool		Please see Indoor Swimming Pool Rates

Please see Indoor Swimming Pool Rates (Page 8)

¹ Non-profit organizations will receive a 20 percent discount on RECenter rental fees.

Providence RECenter

	Square		Security	
Facility	Footage	Hourly Fee	Deposit	
Entire Facility ¹		\$ 945	\$ 300	
Club Room #1	2,284	\$ 100	\$ 200	
Club Room #2	1,412	\$ 65	\$ 50	
Club Room #3	420	\$ 50	\$ 50	
Club Room #4	1,315	\$ 65	\$ 50	
Dance Studio	2,275	\$ 100	\$ 150	
Swimming Pool	P	lease see Indoor Swim	ming Pool Rates (Pa	age 8)

¹ Non-profit organizations will receive a 20 percent discount on RECenter rental fees.



Facility Rental Rates (cont.) South Run RECenter Square Security Facility Footage Hourly Fee Deposit Entire Facility¹ \$ 620 \$ 300 Club Room #1 \$ 50 \$ 50 460 Club Room #2 480 \$ 50 \$ 50 Club Room #3 484 \$ 50 \$ 50 Club Room # 4 (Vestibule) \$ 50 \$ 50 360 Swimming Pool Please see Indoor Swimming Pool Rates (Page 8) ¹ Non-profit organizations will receive a 20 percent discount on RECenter rental fees. **Spring Hill RECenter** Square Security Facility Footage Hourly Fee Deposit Entire Facility¹ \$ 1,185 \$ 300 Upstairs: Preschool 487 \$ 50 \$ 50 \$ \$ 50 SACC Room 491 50 Multipurpose Room 1 1,362 \$ 65 \$ 50 Fitness Room 1 \$ 55 50 685 \$ Fitness Room 2 1,388 \$ 65 \$ 50 Downstairs: Multipurpose Room 2 1,475 \$ 65 \$ 50 854 \$ 55 \$ 50 Multipurpose Room 3 Multipurpose Room 4 996 \$ 55 \$ 50 Multipurpose Room 5 614 \$ \$ 50 55 Fitness Room 3 1,345 \$ 65 \$ 50 Fitness Room 4 1,345 \$ 65 \$ 50 Full Gymnasium - Prime Time 15,000 \$165 \$250

99 1/2Gym - Prime Time 7,500 \$ \$250 Full Gymnasium – Non-Prime Time² 15,000 \$ 82.50 \$250 \$ 49.50 \$250 1/2Gym - Non-Prime Time2 7,500 Swimming Pool Please see Indoor Swimming Pool Rates (Page 8)

¹ Non-profit organizations will receive a 20 percent discount on RECenter rental fees.

² Non-prime time: Mon-Fri, opening – 5 PM, Sept-May.

Field House Rental – Full Field House (At South Run RECenter Only)		
In Season, Per Hour	\$ 140	
Off Season, Per Hour	\$ 110	
Security Deposit	\$ 300	
Note: One-half of fee forfeited if event is	cancelled within 30 days of scheduled date.	



Racquetball/Handball/Wallyball Court Rentals

Robert E. Lee RECenter Providence RECenter Spring Hill RECenter Oak Marr RECenter South Run RECenter Audrey Moore RECenter

Squash Court Rentals

Audrey Moore RECenter Only

<u>General Admission Users</u>: Hourly Court Rental Fee 10 Hour Pass

\$ 6.00 \$35.00

General Admission fee must be paid in addition to court fee. Court rental fee included with valid Leisure Fitness Pass, Discount Fast Pass or promotional pass. Court Rental Fee will be waived for Wallyball groups of six (6) or more.

Playroom Drop-In Robert E. Lee RECenter		
First Child & Chaperone Fee Each Additional Child	<u>Weekday</u> \$ 5.00 \$ 3.00	Weekends/Holidays ¹ \$ 6.00 \$ 4.00
¹ Rates apply Saturdays, Sund Leisure Fitness Pass or Discount Fast Pass		

Our Special Harbor Sprayground Lee District Park For Profit/Commercial Group Admission, Per Person County Resident \$5 Non-County Resident \$10 <u>Conditions</u>: 1 Groups of 12 or more will be required to coordinate their use of the spray park in advance with the Manager of the Lee

1. Groups of 12 or more will be required to coordinate their use of the spray park in advance with the Manager of the Lee District RECenter and will be required to submit their payment for group use to the Lee District RECenter.

2. Groups of 12 or more that are not scheduled to use the spray park in advance may be denied access to the facility if they show up unannounced.



Ice Ska	
(Mt. Vernon RE Public Skating S	
<u>r ubite Skating 5</u>	<u>cssions - Dany</u>
Children (0-4 years)	FREE
Adults (non-seniors 19 and older)	\$ 7.00
Youth/Student (5-18 years) ¹	\$ 5.50
Seniors ² Family (1-2 adults and up to 4 children for a total	\$ 5.50 of 5 related individuals)\$ 22.00
Public Skating Sessio	
Discount book expires 12 n	
Adults (non-seniors 19 and older)	\$ 62.70
Youth/Student $(5-18 \text{ years})^1$	\$ 52.40
Seniors ²	\$ 52.40
<u>Special S</u>	essions
Ice Dance, per session	\$12.00
Pick-Up Hockey, per session	\$12.00
Stick and Puck, per session	\$12.00
Power Skate, per session	\$ 9.00
Power Skate Pass, 10 visits	\$72.00
25% discount (12 or more with reservations made 1	
<u>Freestyle</u>	Sessions
Freestyle Skating, per session	\$ 12
Pre-Registered (20 visits, expires 12 months from	
Weekly Freestyle Pass	\$ 204
Ice Skate	Rental
Individual	\$ 3.50*
Group Discount	\$ 3.00*
Skate Sha	
24 Hour Service	\$ 8.00
Immediate Service	\$ 11.00
Ice Rink	
Per Hour	\$ 318
¹ Discount rate available for ages 19-24 with a value 2 Age 65 o	
*Item fee inc	ludes tax.
For information regarding public skating session dates and t	imes, please call Mt. Vernon RECenter at (703)768-3224



Amphitheater Rental Burke Lake Park Ellanor C. Lawrence Park Lake Fairfax Park Burke Lake Park Ellanor C. Lawrence Park Lake Fairfax Park Hourly Rate (4 hour minimum required) \$ 20 / \$ 15 Mason District Park Lee District Park Hourly Rate (4 hour minimum required) \$ 25 / \$ 20 'Prime rates apply Friday, Saturday, Sunday and holidays. Non-prime rates apply Monday – Thursday.

A multiple use discount for picnic shelters/areas and amphitheater rental is available - see page 20.

Boat Launch Fees

 Lake Accotink Park & Lake Fairfax Park

 Single Launch¹
 \$ 5.00

 Season Pass
 \$ 40.00

Riverbend Park & Burke Lake ParkSingle Launch1\$ 5.00Season Pass\$ 40.00

¹ Seniors (age 65 or older) receive 35% discount Monday - Friday, excluding Holidays

Clemyjontri Park

For Profit/Commercial Group Admission, Per PersonCounty Resident\$5Non-County Resident\$10

Conditions:

1. Groups of 12 or more will be required to coordinate their use of the spray park in advance with the Manager of Clemyjontri Park and will be required to submit their payment for group use to the Clemyjontri Park.

2. Groups of 12 or more that are not scheduled to use Clemyjontri Park in advance may be denied access to the facility if they show up unannounced.



	oe & Kayak I	
Lake Accotink Park	Burke Lake Pa	rk Lake Fairfax Park
	<u>Weekdays</u>	Weekends/Holidays ²
Lake Accotink Park		
Hourly Canoe Rental ¹	\$ 7.00*	\$ 8.00*
Hourly Kayak Rental ¹	\$ 7.00*	\$ 8.00*
Hourly 2-Person Kayak Rental ¹	\$ 10.00*	\$ 11.00*
Burke Lake Park		
Half-Day Canoe Rental ¹	\$ 12.50*	\$ 13.50*
Full-Day Canoe Rental ¹	\$ 18.00*	\$ 19.00*
Half-Day Kayak Rental ¹	\$ 12.50*	\$ 13.50*
Full-Day Kayak Rental ¹	\$ 18.00*	\$ 19.00*
Lake Fairfax Park		
Hourly 2-Person Kayak Rental ¹	\$ 10.00*	\$ 11.00*
Hourly Kayak Rental ¹	\$ 7.00*	\$ 8.00*
	ceive 35% discount Mo ply Saturdays, Sundays <i>*Item fee includes</i>	-



Camping <u>Campsite Rental</u>	s	
Non-Electric Camp Sites – Burke Lake and Lake Fairfa		
	Mon - Thurs	Weekends/Holidays4,5
Per night, per site ¹	\$ 28*	\$31*
Per night, per site (senior, County resident) ^{1,2}	\$ 18*	\$19*
Per night, per site (senior, Non-County resident) ^{1,2}	\$ 25*	\$28*
Wit	th 20/30 AMP	With 20/30/50 AMP
	Weekends/	Weekends/
Electric Camp Sites – Lake Fairfax Mon -	- Thurs Holidays ^{4,5}	Mon - Thurs Holidays ^{4,5}
Per night, per site ¹ \$	37* \$41*	\$45* \$50*
	24* \$26*	\$ 29* \$ 32*
Per night, per site (senior, Non-County resident) ^{1,2} \$	33* \$36*	\$ 40* \$ 44*
Group Camping	5 3	
	b	Weekends/
	Mon - Thurs	
Lake Fairfax Park	\$140*	\$ 155*
Burke Lake Park	\$105*	\$ 115*
Additional Per Person, Per Night	\$ 7*	\$ 9*
Wildowness Comm	in a	
Wilderness Campi Burke Lake Park Lake	<u>mg</u> Fairfax Park	
Per person, per night \$ 3.00*		0*
¹ Limit of seven people pe	er site	
² Senior discounts apply to those ag		
³ See website for maximum occupancy limits		eas.
⁴ Weekend/ <i>Holiday rates apply weekends (Friday-Sunday)</i> ,		
⁵ The following holidays require a minimum 3-night stay.		
*Item fee includes tax		, ,
•		

Burke Lake, Clemyjontri Park, Frying Pan Farm, Lake Accotink, Lake Fairfax, Lee District

Per Person, Per Ride	Weekdays \$ 2.00	Weekends/Holidays ¹ \$ 3.00
¹ Rates apply Saturdays, Sur	ndays and Holidays.	



Entrance Fees Burke Lake Park				
	Non-County <u>Resident</u> ¹	County <u>Resident²</u>		
Passenger Vehicles & Vans	\$ 10.00	FREE		
Motorcycles	\$ 5.00	FREE		
Buses	\$ 40.00	FREE		
¹ Non-County fees are charged on weeke				

ιy ² Discount rate available with proof of County Residency

Event Staging Area Rental Fee Burke Lake Park		
4 hou	r rental	\$50

For Profit/Commercial Group Admission Burke Lake Park Lake Accotink Park Lake Fairfax Park

County Non-County Per Person \$5 \$10

Conditions:

- 1. For Profit/Commercial groups of 12 or more will be required to coordinate their use of the park in advance with the park manager and will be required to submit their payment on the day of their visit.
- 2. For Profit/Commercial groups of 12 or more that are not scheduled to use the park in advance may be denied access to the park if they arrive unannounced.
- 3. Not applicable to groups with a paid facility reservation rental.

Tour Boat Rides Burke Lake Park Lake Accotink Park Lake Fairfax Park			
Per Person, Per Ride 2 years and younger ¹ Rates apply Saturdays, S	Weekdays \$ 3.00 FREE Sundays and Holidays.	Weekends/Holidays ¹ \$ 4.00 FREE	



Martin Luther King Pool

Group Admission (12 people or more), Per Person \$3.00

Conditions:

- 1. Groups of 12 or more will be required to coordinate their use of the pool in advance with the aquatics manager at Mt. Vernon RECenter and will be required to submit their payment for group use to Mt. Vernon RECenter.
- 2. Groups of 12 or more that are not scheduled to use the pool in advance may be denied access to the pool if they arrive unannounced.

Durte Lake Dark Oak Ma	m DEConton and Ist	fforson District Dorl
Burke Lake Park, Oak Ma		
A J14.	Weekdays	Weekends/Holidays
Adults	\$ 7.00	\$ 8.00
Juniors/Seniors ¹	\$ 6.00	\$ 7.00
Group Rate-Adults	\$ 6.00	\$ 7.00
Group Rate-Juniors/Seniors ¹	\$ 5.00	\$ 6.00
Private Rental	ntal \$100 + Greens Fees	
Lak	e Accotink Park	
	Weekdays	Weekends/Holidays
Adults	\$ 4.00	\$ 5.00
Juniors/Seniors ¹	\$ 3.00	\$ 4.00
Second 9-holes	\$ 3.00	\$ 3.00
Group Rate-Adults	\$ 3.00	\$ 4.00
Group Rate-Juniors/Seniors ¹	\$ 2.00	\$ 3.00
Private Rental		Greens Fees

Outdoor Multi-Purpose Area Rental – Lake Fairfax Park

Outdoor Multi-Purpose Areas A, B

Hourly Rental Fee, per field \$20

Pedal Boat Rentals			
Lake Accoti	nk Park Lake Fairfax	x Park	
	Monday-Friday	Weekends/Holidays	
Half-hour Rental Fee	6.00^{1*}	\$ 7.00*	
Hourly Rental Fee	10.00^{1*}	\$ 11.00*	
¹ Seniors (age 65 or older) receive 35% discount Monday - Friday, excluding Holidays * <i>Item fee includes tax.</i>			



Picnic Area Reservations					
For availability see: fairfaxcounty.gov/parks/picnics					
Full-Day Rental Half-Day Rental					
	Prime / Non-Prime	Prime / Non-Prime			
Burke Lake Park Area 2	\$ 125 / \$100	\$ 85 / \$ 65			
Colvin Run Mill Picnic Area	\$ 70/\$ 55	\$ 50 / \$ 35			
Lake Accotink Park Area 1	\$185 / \$100	NA / \$ 80			
Lake Accotink Park Area 2	\$ 90 / \$ 75	\$ 60 / \$ 50			
Lake Accotink Park Area 3	\$ 90 / \$ 75	\$ 60 / \$ 50			
Lake Accotink Park Playground Picnic Area	\$100 / \$ 80	NA / \$ 50			
Lake Fairfax Canopy Picnic Area G	\$300 / \$200	\$195 / \$130			
Lake Fairfax Water Mine Canopy Picnic Area F	\$300 / \$200	Not Available			
Lake Fairfax Park Area A	\$100 / \$ 80	\$65/\$50			
Lake Fairfax Park Areas B, C, D	\$85/\$70	\$ 55 / \$ 45			
Lake Fairfax Park Area L	\$125 / \$ 100	\$110/ \$ 85			
Lee District Picnic Area 1	\$ 65 / \$ 40	Not Available			
Lee District Picnic Area 2	\$ 65 / \$ 40	Not Available			
Lee High Park	\$ 70 / \$ 55	Not Available			
Mason District Park	\$ 70 / \$ 55	\$ 50 / \$ 35			
Martin Luther King Park	\$75/\$55	Not Available			
Nottoway Park	\$125 / \$ 100	\$ 80 / \$ 65			
Ossian Hall Plaza	\$250	Not Available			
Riverbend Patio Area 1	\$ 85 / \$ 70	Not Available			
Riverbend Picnic Area 2	\$100 / \$80	Not Available			
Rutherford Park	\$ 75 / \$ 50	Not Available			
Stratton Woods Park	\$55/\$40	Not Available			

Prime rates apply Friday, Saturday, Sunday & Holidays. Non-Prime rates apply Monday through Thursday Half day reservations available where indicated May 1 – September 30 for 9am – 1:30 pm or 3:30pm – 8:00 pm



Picnic Shelter Reservations For availability see: fairfaxcounty.gov/parks/picnics

	Full-Day Rental	Half-Day Rental	
	Prime / Non-Prime	Prime / Non-Prime	2 Hour Rental
Annandale Community Park	\$ 80 / \$ 60	Not Available	Not Available
Arrowbrook Park	\$125 / \$100	Not Available	Not Available
Braddock Park	\$ 75 / \$ 60	Not Available	Not Available
Bren Mar Park	\$ 75 / \$ 60	Not Available	Not Available
Brookfield Park	\$100 / \$80	Not Available	Not Available
Burke Lake Park-Shelters A, B, C	\$350 / \$250	\$230 / \$165	Not Available
Burke Lake Park Shelter D	Not Available	Not Available	\$ 80
Clemyjontri Park Shelter A	\$ 165	\$ 120	Not Available
Clemyjontri Park Shelter B	\$ 120	\$ 95	Not Available
Clemyjontri Park Canopy	Not Available	Not Available	\$ 80
Dunn Loring Park	\$ 75 / \$ 60	Not Available	Not Available
Dupell Park	\$ 75 / \$ 60	Not Available	Not Available
Ellanor C. Lawrence Park	\$75/\$60	Not Available	Not Available
Frying Pan Park	\$335 / \$225	\$215 / \$170	Not Available
Green Springs Gardens – Pond Gazebo	Not Available	Not Available	\$ 200
Green Springs Gardens – White Gazebo	Not Available	Not Available	\$ 200
Great Falls Grange	\$ 85 / \$ 70	\$ 55 / \$ 40	Not Available
Hidden Oaks – Outdoor Classroom Shelter	\$ 50 / \$ 40	Not Available	Not Available
Hidden Pond Shelter 1	\$55/\$40	Not Available	Not Available
Hidden Pond Shelter 2	\$75/\$55	Not Available	Not Available
Huntley Meadows - Outdoor Classroom Shelter	\$ 85 / \$ 70	\$ 55 / \$ 40	Not Available
Jefferson Manor Park	\$ 85 / \$ 70	Not Available	Not Available
Lake Accotink Park (Small)	\$110 / \$85	\$65/\$50	Not Available
Lake Accotink Park (Large Shelter)	\$335 / \$225	\$215 / \$150	Not Available
Lake Accotink Park (McLaren/Sargent Shelter)	\$350 / \$250	\$230 / \$165	Not Available
Lake Fairfax Park – Large Shelter	\$500 / \$420	NA / \$260	Not Available
Lake Fairfax Park – Shelters H and I	\$140 / \$115	NA /\$90	Not Available
Lake Fairfax Park – Shelters J and K	\$190 / \$140	NA / \$100	Not Available
Lake Fairfax Skate Park Shelter	\$ 70/ \$ 70	\$ 55 / \$ 55	Not Available

Prime rates apply Friday, Saturday, Sunday & Holidays. Non-Prime rates apply Monday through Thursday. Half day reservations available where indicated May 1 – September 30 for 9am – 1:30 pm or 3:30pm – 8:00 pm, except Huntley Meadows Outdoor Classroom Shelter where half day reservations available: April 1 – November 30, 9 AM – 12 PM or 1 PM – 4 PM.



Picnic Shelter Reservations For availability see: fairfaxcounty.gov/parks/picnics Half-Day Rental Full-Day Rental Prime / Non-Prime Prime / Non-Prime 2 Hour Rental Lee District Carousel Shelter: \$125/\$100 \$80/\$65 Not Available Pre & Post Sprayground season¹ \$80 Sprayground Season² Not Available Not Available \$50 Lee District Party Shelter A Not Available Not Available Lee District Party Shelter B Not Available Not Available \$50 \$150 / \$125 \$100 / \$80 Mason District Park Shelter 1 Not Available Mason District Park Shelter 2 \$100 / \$80 Not Available Not Available McLean Central Park Gazebo \$100 / \$80 Not Available Not Available Mount Eagle Shelter \$85/\$60 Not Available Not Available Nottoway Park Shelter 1 \$150/ \$125 \$105 / \$85 Not Available \$ 85 / \$ 70 \$ 55/\$ 40 Not Available Nottoway Park Shelter 2 Olney Park \$100/\$80 Not Available Not Available \$110/\$85 Riverbend Park Shelter A \$185 / \$135 Not Available Riverbend Park Shelter B Not Available Not Available \$200 / \$180 Roundtree Park \$100/\$75 Not Available Not Available Stuart Road Park Shelter \$ 70/\$ 70 \$ 55 / \$ 55 Not Available Not Available Sully Highlands Park \$165 / \$120 Not Available Turner Farm Shelter \$125 / \$100 Not Available Not Available **Tysons-Pimmit Park** \$75/\$60 Not Available Not Available

¹ Full day Available March 20 – May22, September 7th – November 30th. Half days are available April 1st – May 22nd, September 7th – September 30th.
 ² Available May 23rd – September 6th, 2 hour rental only.

Prime rates apply Friday, Saturday, Sunday & Holidays. Non-Prime rates apply Monday through Thursday. Half day reservations available where indicated May 1 – September 30 for 9am – 1:30 pm or 3:30pm – 8:00 pm

Outdoor Park Fees

Picnic Shelters/Areas and Amphitheater Rental Multiple Use Discount

A discount of 10% of the total rental fee will be applied to "long term" picnic rental groups who submit a request for and rent a picnic area, shelter, amphitheater or gazebo for a minimum of five (5) days in the calendar year.^{1, 2}

 ${}^{1}A$ "multiple use" rental will be defined as any individual or group that submits a picnic rental application requesting a minimum of five (5) rental dates. ${}^{2}G$ roups who do not request a minimum of five rental dates on the same request will not be granted long term status, and thus will not be eligible for receiving the 10% discount.

Private Group Food Vendor Permit Fee

Permit Fee \$50

Private Group Food Vendor Permit:

Where permitted, a private group food vendor permit is required for food trucks vending food on Fairfax County Park Authority property in conjunction with a picnic permit. This is only to be used if the food truck is not selling to the public and is reserved for your group's use. Please note this request on your picnic permit application and include a \$50 payment. We will contact you if your request is granted or denied by park management. If approved, this is a nonrefundable fee. If your request is denied, you will not be charged \$50.

Platform Tennis Rental			
Wakefie	ld Park Only		
Hourly Rental Fee	$\frac{\text{Base Rate}}{\$ 6.00} \qquad \frac{\text{Discount Rate}^{1}}{\$ 3.00}$ with proof of County Residency		



Rowboat I Burke Lake		
	Weekdays	Weekends/Holidays4
Rowboat Rental ^{1,2,3}		
Half Day Rental	\$ 12.50*	\$ 13.50*
Full Day Rental	\$ 18.00*	\$ 19.00*
Rowboat, Electric Motor & I	Battery ^{1,2,3}	
Half Day Rental	\$ 30.50*	\$ 31.50*
Full Day Rental	\$ 44.00*	\$ 45.00*
Electric Motor & Battery ¹		
Half Day Rental	\$ 19.00*	\$ 20.00*
Full Day Rental	\$ 27.00*	\$ 28.00*
Electric Motor Only ¹		
Half Day Rental	\$ 11.00*	\$ 12.00*
Full Day Rental	\$ 16.50*	\$ 17.50*
Battery Only ¹		
Half Day Rental	\$ 9.00*	\$ 10.00*
Full Day Rental	\$ 11.50*	\$ 12.50*
Life Prese Per use	* <u>rvers</u> \$ 1.00*	
¹ Half day rentals begin at 3 p.m. A full ² Seniors (age 65 or older) receive 35% discount Monday - Fric ³ Up to three personal flotation dev ⁴ Rates apply Saturdays, Su	day, excluding Holidays for <u>Row</u> vices included in rental fee.	
*Itom foo incl	u daa tau	

*Item fee includes tax.



Skate Park Rental Fees Wakefield Park Lake Fairfax Park			
Equipment Rental (WalHelmet\$2.00*Knee Pads\$2.00*Elbow Pads\$2.00*Wrist Guard\$2.00*Complete Set\$5.00*Facility Rental, Per How			
Wakefield Skate Park Entire Skate Park Ramp Section Plaza Section	\$80 \$50 \$33		
Lake Fairfax Skate Park Entire Skate Park *Item fee includes	\$75 s tax		

Tennis Court Reservations

1 Hour Reservation (Jefferson District & Wakefield only)	\$8
1 ¹ / ₂ Hour Reservation (Jefferson District & Wakefield only)	\$ 10
Tournament & Group (per court, per hour – all park locations with tennis courts)	\$10
For Profit Use (per court, per hour – all park locations with tennis courts)	\$15

Train Burke Lak				
Per Person, Per Ride	Weekdays \$ 3.00	Weekends/Holidays ¹ \$ 4.00		
¹ Rates apply Saturdays, Sundays and Holidays.				



Volleyball Court Rentals

 Sand Courts

 Burke Lake Lake Accotink Lee District Nottoway Stratton Woods

Hourly Rental Fee Hourly Rental w/ Paid Picnic Reservation

\$25 \$ 20

The Water Mine at Lake Fairfax Park						
Daily Admission						
		Monday-Frida	ay Weekends/Holidays ²			
Over 48" Tall		\$ 14.85	\$ 15.95			
Under 48" Tall		\$ 12.25	\$ 12.25			
2 Years & Under		FREE	FREE			
After 5 p.m. – Weekda	ys ¹	\$ 9.00				
	Seaso	on Passes*				
Single	Stast	<u>JII 1 45505</u>	\$105			
Family of 2			\$184			
Each Addition	al Person		\$ 58			
			ф <i>5</i> 6			
		os of twenty (20)) or more			
Per Individual			\$ 11.00			
Water Min	e Facility l	Rental – 3 Hou	r Minimum			
Per Hour	<u>Water Mine Facility Rental – 3 Hour Minimum</u> Per Hour \$1,200					
¹ After 5 n m, rate	¹ After 5 p.m. rate does not apply weekends and holidays					
		iys, Sundays and H				
*Use of the Carousel and Excursion	n Boat at Lake	Fairfax are include	ed with the purchase of a season pass			
Wate	r Mine Sh	ade Structure 1	Rental			
	Full-D	ay Rental				
	Prime ³	Non-Prime ⁴	<u>Half-Day Rental⁵</u>			
Ace-High Awnings	\$ 74	\$ 49	\$ 29			
Bunkhouse Cabanas \$89		\$ 64	\$ 44			
Pete's Bungalow	Pete's Bungalow \$104 \$7					
³ Print	e time is Frida	ay – Sunday and ho	lidays.			
⁴ Non-Prime time is Monday – Thursday, excluding holidays.						
5H3	alf-day rentals	begin after 3 PM d	aily.			



Historic Properties Rental Services Rental Rates For further information and to reserve a site, please call (703)324-8730				
	Private Rentals			
	Cabells' Mill			
	Base Rental (4 hours)		800	
	Extra Hour	\$	200	
	Clark House			
	Base Rental (4 hours)	\$	380	
	Extra Hour	\$	95	
	Dranesville Tavern			
	Base Rental (4 hours)	\$	380	
	Extra Hour	\$	95	
	Forestville Schoolhouse			
	Base Rental (4 hours)	\$	320	
	Extra Hour	\$ \$	80	
		Ψ		
	Great Falls Grange	¢	800	
	Base Rental (4 hours)	\$	800	
	Extra Hour	\$	200	
	Hunter House			
	Base Rental (4 hours)	\$	600	
	Extra Hour	\$	150	
	Stone Mansion			
	Base Rental (4 hours)	\$	600	
	Extra Hour		150	
	Wakefield Chapel			
	Base Rental (3hours)	¢	400	
	Extra Hour		140	
		ψ	140	
Security Dep				
	everage Permit Fee: \$200			
No alcoholic	beverages permitted at Wakefield	l Chapel		

A 10% discount is offered when Wakefield Chapel is rented with another site, or when any two properties are rented within a seven-day period.

¹Discount rate available with proof of Fairfax County residency.



Historic Properties Rental Services Rental Rates

For further information and to reserve a site, please call (703)324-8730

Community/Civic, Government, Performing Arts Rentals

Cabell's Mill		Great Falls Grange	
Community/Civic Rentals ¹		Community/Civic Rentals ¹	
First Hour	\$55	First Hour	\$55
Each Additional Hour	\$20	Each Additional Hour	\$20
Clark House		Performing Arts Rentals	
Community/Civic Rentals ¹		Per Hour	\$50*
First Hour	\$55		
Each Additional Hour	\$20	Hunter House	
		Community/Civic Rentals ¹	
Dranesville Tavern		First Hour	\$55
<i>Community/Civic Rentals</i> ¹		Each Additional Hour	\$20
First Hour	\$55		
Each Additional Hour	\$20	Fairfax County Government 1	Rentals
		Per Hour	\$50
Forestville Schoolhouse			
Community/Civic Rentals ¹		Stone Mansion	
First Hour	\$55	Community/Civic Rentals ¹	
Each Additional Hour	\$20	First Hour	\$55
		Each Additional Hour	\$20
Performing Arts Rentals			
Per Hour	\$50*	Wakefield Chapel	
		<i>Community/Civic Rentals</i> ¹	
		First Hour	\$55
		Each Additional Hour	\$20
		choolhouse, Great Falls Grange)	
	munity/Civic Rentals ¹		
	rst Hour	\$55	
Ea	ach Additional Hour	\$20	
Security De	anosit: \$ 75 comm	unity/civic and government rentals	
Security De		ning arts rentals	
		LIC BEVERAGES	

*Groups limited to four weekend rentals per calendar year at performing arts rate. ¹Available for community/civic rentals, Monday – Thursday, 9AM – 10 PM.



<u>Indoor Equestrian</u>	Center ¹
	<u>Full Arena</u>
Hourly Rental	\$ 115
Half Day Rental ²	\$ 250
Daily Rental – Prime Time ²	\$ 500
Daily Rental – Non-Prime Time ²	\$ 375
Individual Rider Day Pass	\$ 15
Instructor Day Pass	\$ 25
Individual Rider Annual Pass	\$ 200
Individual Rider Quarterly Pass	\$ 55
Instructor Annual Pass	\$ 300
Outdoor Equestrian	Facilities
Outdoor Arenas # 1 or # 2, per day – Prime Time	\$ 200
Outdoor Arenas # 1 or # 2, per day – Non-Prime Time	
Half-Day Outdoor Ring Rental	\$ 125
Stall Rental, per day	\$ 20
Security Deposit, Indoor or Outdoor Facilities	\$ 300
Cross Country Course, Exclusive Use (includes jump	
The Visitor Center at Frying	<u> Pan Farm Park</u>
Auditorium:	Classroom:
Mon-Thurs Fri, Sun Sat	Mon-Thurs Fri-S
4 Hour Rental* \$ 190 \$ 380 \$ 480	2 Hour Rental* \$ 60 \$11
Extra Hour* \$ 50 \$ 95 \$ 120	Extra Hour* \$30 \$5
Security Deposit \$ 300	Security Deposit \$ 75
*20% discount for Fairfax County Government and Rental arrangements for all Frying Pan Park facilities show	Community/Civic Group rentals

³Availability: Monday – Thursday, 5 p.m. – 9:30 p.m. Light refreshments allowed, kitchen not accessible.

For Profit/Commercial Group Admission Nature Centers, Historic Sites, and Green Spring Gardens

Group Admission, per person¹ \$3

¹Groups of 12 or more. Fee applicable at E.C Lawrence, Hidden Oaks Nature Center, Hidden Pond Nature Center, Huntley Meadows Park, Riverbend Park, Colvin Run Mill Park, Sully Historic Site and Green Spring Gardens Park



Park Authority-Wide Fees

Visitor Center Multi-Purpose Ro	om With Atrium:	
2 Hour Rental – Prime	\$210	
2 Hour Rental – Non-Prime	\$170	
Extra Hour	\$ 85	
Security Deposit	\$200	
<u>Library</u>		
2 Hour Rental – Prime	\$130	
2 Hour Rental – Non-Prime	\$100	
Extra Hour	\$ 50	
Security Deposit	\$120	
Kitchen (per hour)	\$ 25	
Classroom		
2 Hour Rental – Prime	\$130	
2 Hour Rental – Non-Prime	\$100	
Extra Hour	\$ 50	
Security Deposit	\$120	

Historic Huntley Facility Rental

Historic Huntley		Huntley Tenant Hou	se:	Huntley Historic Site	<u>e:</u>
Entire Facility, 3 Hour Rental	\$175	3 Hour Rental	\$175	3 Hour Rental	\$270
Entire Facility, Extra Hour	\$ 60	Extra Hour	\$ 60	Extra Hour	\$ 90
-					

Non-Profit organizations will receive a 20% discount on room rental fees.

Nature Center Room Rental

Ellanor C Lawrence, H	idden Oaks, Hidden Pond
Hourly Rental Fee	\$55
Security Deposit	\$75

Huntley Meadows – Norma Hoffman Visitor Ctr. Auditorium3 Hour Rental\$180Extra Hour\$60

Non-Profit organizations will receive a 20% discount on Multi-Purpose room rental fees



Riverbend Park

<u>Nature Center – Private Group Rental</u>

Hourly Rental Fee \$55 Security Deposit \$75 Availability: daily from 8a.m. to 5:30 p.m. No alcoholic beverages, no kitchen facility available Non-Profit organizations will receive a 20% discount on room rental fees.

Kayak, Canoe and Rowboat Rental

I	Half Day (Up to 3 hours)	<u>Full Day (Up to 6 hours)</u>
Single Person Kaya	k ¹ \$18	\$30
Two-Person Kayak ¹	\$25	\$35
Canoe Rental ²	\$20	\$32
Rowboat Rental ²	\$18	\$30

Paddleboard Rental Per Hour¹ \$20

¹*Rental fees include paddle, helmet and personal flotation device.* ²*Rental fees include paddles or oars and personal flotation device.*

Sully Visitor Center		
Hourly Classroom Rental Fee	\$55	
Security Deposit	\$75	
Non-Profit organizations will receive a 20% discount on Multi-	Purpose room rental fees	

Turner Farm Park Observatory & C	Turner Farm Park Observatory & Classroom Rental Fees	
Orientation Room		
1 st Hour	\$ 55	
Each Additional Hour	\$ 20	
Orientation Room & Observatory Per Hour	\$ 100	

Alcoholic Beverage Permit Indoor Park Authority Sites (check with individual site for availability)

Per event, per site \$200



Business Activities License Fees

No person shall sell or make an offer to sell goods or services or conduct business activities within a park without the express written permission of the Park Authority. If approved, such permission is granted through issuance of a Business Activity License.

Business Activity License Permit Fees:

- \$50 or 15% of gross revenues, whichever amount is greater.
 - The \$50 minimum fee is due at the time of application, and the balance (if applicable) is due no later than 30 days after the event.
 - Long term permits (lasting more than one month) must pay the Business Activity fee monthly.

OR

• The applicable athletic field rental fees established in the fee schedule for business activities held on tennis courts or athletic fields, including sports programs and camps, clinics and tournaments.

Gross revenue includes sales of any food and beverages, products or services, registration fees, participation fees, donations and ticket sales generated by an activity, clinic, workshop, program or any other event. The gross revenue may be adjusted by deducting Park Authority facility rental fees paid in conjunction with the activity/event.

The Park Authority offers a waiver of the gross revenue percentage for events that donate the proceeds to an organization registered as a Charity with the Commonwealth of Virginia. The fee for the permit is \$50 plus any applicable rental fees or other charges. The fee waiver only applies to the revenue that is donated to the Charity organization. Any revenues from the event not donated to the charity are excluded from the waiver.

Please call FCPA Business Office at (703) 324-8516 for further information.



Commercial Photography Fees

Commercial Photography Permit (Annual) Small group (12 – 19 people) Photo session reservation Large group (20 – 74 people) Photo session reservation \$25 \$25/hour (2 hour minimum) \$50/hour (2 hour minimum)

Photo session reservation is required only at the following sites: Ellanor C. Lawrence, Sully Historic Site, Green Spring Gardens, and Colvin Run Mill.

Commercial Use of Park Lands

For Profit/Commercial Use Non-Profit Commercial Use Staff Support Security Deposit (refundable) \$ 350 per day \$ 100 per day \$ 35 per hour \$ 100 per use

Users will also be charged for all staff and operating costs and/or loss of regular park revenue associated with each use. Call the Park Authority's Public Information Office at (703) 324-8662 for more information.

Garden Plots

Full Plot, 20x30, w/water availability Half Plot or Full Plot, w/out water availability

Rental Fee, Per Year \$125 \$120

Garden plots are administered by Green Spring Gardens Park staff and are available at parks throughout the County. Please phone (703) 642-5173 for further information.

Athletic Field Rental All Locations

<u>Field Type</u> Grass (rectangle or diamond) Synthetic Turf – without lights Field Lighting – all surfaces Long-Term Discount Hourly Rate \$ 45 \$ 100 \$ 25 10%, applied to

10%, applied to long-term rentals (minimum 20 hours per application)

Conditions:

- Fees not applicable to uses properly executed under terms of the CRS Field Allocation Policy and/or the Park Authority's Adopt-A-Field Full Adoption program and formal synthetic turf field agreements with partner groups. Contact the FCPA Business Office at (703)324-8516 for further information about conditions under which fees apply.
- 2. Fees applicable Monday Friday year-round prior to allocated community use times (prior to 4:30 p.m.)



Park Authority-Wide Fees

Park Use Permits

Park Use Permit Application Fee (refunded if permit not approved) \$25

Please call FCPA Business Office at (703) 324-8516 for further information about conditions under which park use permits are required.

Special Event Reservation Fees (per day, unless otherwise noted)*

500 to 1,500 Participants (November – March)	\$1,500
500 to 1,500 Participants (April – October)	\$2,000
1,501 to 3,000 Participants	\$3,000
3,001 to 4,500 Participants	\$4,500
4,501 to 6,000 Participants	\$6,000
6,001 to 7,500 Participants	\$7,500
Set-Up Fees:	
Half-Day (park open-12pm or 12pm-park close)	\$ 500
Full-Day (park open – park close)	\$1,000
5-Day (3 days prior to event & 2 days after)	\$3,000