

FAIRFAX COUNTY PARK AUTHORITY

M E M O R A N D U M

TO: Chairman and Members

Park Authority Board

VIA: Kirk W. Kincannon, Executive Director

FROM: Mike Baird, Fiscal Administrator

Financial Management Branch

David Bowden, Director

Planning and Development Division

Cindy Walsh, Director Park Services Division

DATE: November 7, 2019

Agenda

Budget Committee with Funding Policy and Bond (Committee of the Whole) Wednesday, November 13, 2019 – 5:25 p.m. Boardroom – Herrity Building Chairman: Ken Quincy Vice Chair: Maggie Godbold

- 1. FY 2020 First Quarter Budget Review, Fund 10001, Park Authority General Fund Information* (this item is going to the board on 11/13)
- 2. FY 2020 First Quarter Budget Review, Fund 80000, Park Authority Revenue and Operating Fund Information* (this item is going to the board on 11/13)
- 3. Review of Potential Fee Adjustments for FY 2020 Discussion*
- 4. 2020 Park Bond Process Information*

*Enclosures



INFORMATION

FY 2020 First Quarter Budget Review, Fund 10001, General Fund. Based on Board of Supervisor (BOS) approved compensation, the average salary increased by 4.25%.

Category	9/30/19	9/30/18	Variance	Reasons
Total Revenue	\$187,120	\$198,587	(\$11,467)	Revenue is down as a result of providing increased RecPAC scholarships.
Personnel Services	\$5,013,217	\$4,990,446	\$22,771	The increase is due to less vacancies and pay increases which is mostly offsets by seasonal salary savings as a results of cost control measures implementation.
Operating Expenditures	\$1,728,637	\$1,795,527	(\$66,890)	The decrease is mainly due to TRIRIGA License (\$108,350) hit in August for FY19 and has not hit in FY 2020 yet. This decrease partially offset by an increase in facilities and repair maintenance for parks.
Capital Equipment	\$0	\$0	\$0	
Recovered Cost	(\$890,330)	(\$812,081)	(\$78,249)	Recovered Costs are higher due to higher recovery rate to projects.
Total Expenditures	\$5,851,523	\$5,973,892	(\$122,368)	
Total Cost to the County (Rev-Exp)	\$5,664,403	\$5,775,305	(\$110,902)	

Board Agenda Item November 13, 2019

ENCLOSED DOCUMENTS:

None

STAFF: Kirk W. Kincannon, Executive Director Sara Baldwin, Deputy Director/COO Aimee L. Vosper, Deputy Director/CBD Michael P. Baird, Manager, Capital and Fiscal Services Susan Tavallai, Senior Budget Analyst

INFORMATION

FY 2020 First Quarter Budget Review, Fund 80000, Park Authority Revenue and Operating Fund

Revenue

First Quarter Fund 80000 revenue is \$10,383,347 as compared to \$10,446,625 last year, a decrease of \$63,278 or 0.61 percent. The FY 2020 revenue revised budget is \$50,468,548 and the first quarter actual revenue represents 20.6 percent of the budget versus 21 percent of the total budget in the prior year.

Revenue

Divisions	9/30/19	9/30/18	Variance	Reasons
Admin	\$200,939	\$212,702	(\$11,763)	Revenue is down due to minor decrease in rental revenue, and timing of sales tax payment.
Golf	\$2,891,508	\$2,557,472	\$334,036	Revenue is up due to increases in green's fees (improved weather over last year) as well as Oak Marr range being open (closed last year at this time).
Rec Activities	\$1,909,439	\$1,892,675	\$16,764	Revenue is up due to Water Mine's continued strong growth and increases in amusements at Lakefront Parks (improved weather).
RECenters	\$4,868,554	\$5,300,335	(\$431,781)	Revenue is down due to timing of swim rental contract payments and continuation of downward trends in class program revenue, especially youth aquatics.
Resource Management	\$512,907	\$483,441	\$29,466	The increase is due to boat rental at Riverbend (improved weather); and Huntley Meadows due to scouts, camps, and children's corner.
Total Revenue	\$10,383,347	\$10,446,625	(\$63,278)	

Board Agenda Item November 13, 2019

Expenditures

First Quarter Fund 80000 expenditures are \$14,396,392 as compared to \$15,290,165 last year, a decrease of \$893,773 or 5.8 percent. Savings are a result of cost control measures implemented

Expenditures

xpenditures				_
Divisions	9/30/19	9/30/18	Variance	Reasons
Admin	\$2,077,141	\$2,149,531	(\$72,390)	Decrease in expenditures are mainly due to lower leave payouts, and higher charge back (WPFO) expensed to project.
Golf	\$2,515,379	\$2,581,471	(\$66,092)	Expenditures are down due to decreases in operating costs and no capital equipment expense in this period (\$39k capital expense in Q1 last year).
Rec Activities	\$1,806,373	\$2,040,132	(\$233,759)	Expenditures are down mainly due to controlling personnel expenses at Lakefront parks and cutting operating costs.
RECENTERS	\$7,294,527	\$7,975,706	(\$681,179)	Expenditures are down due to continuation of seasonal staff hours cuts and charging of maintenance and repair related items to other funding sources and recoding contracted camp to RMD.
Resource Management	\$702,972	\$543,325	\$159,647	The increase is due to vendor contracted camp previously coded in RECenters.
Total Expenditures	14,396,392	\$15,290,165	(\$893,773)	
Net Revenue	(\$4,013,045)	(\$4,843,540)	\$830,495	

Board Agenda Item November 13, 2019

ENCLOSED DOCUMENTS:

Attachment 1: Quarterly Trends for Fund 80000 Attachment 2: Cumulative Trends for Fund 80000

Attachment 3: FY 2020 Revenue and Expenditure Analysis- By Site, Fund 80000

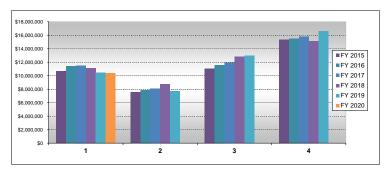
STAFF:

Kirk W. Kincannon, Executive Director Sara Baldwin, Deputy Director/COO Aimee Vosper, Deputy Director/CBD Michael P. Baird, Manager, Capital and Fiscal Services Susan Tavallai, Senior Budget Analyst

FY 2019 QUARTERLY TRENDS FOR FUND 80000

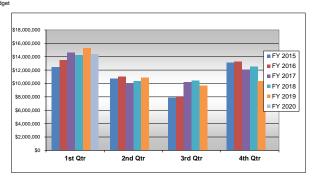
ACTUAL REVENUE TRENDS

Qtr	FY:	014	FY 2015		FY 2016		FY 2017		FY 2018		FY 2019		FY 2020
1st Qtr	24.43% \$10,752,	311 24.97%	\$10,680,321	23.90%	\$11,397,627	24.61%	\$11,498,054	24.32%	\$11,151,862	23.58%	\$10,446,625	22.09%	\$10,383,347
2nd Qt	17.35% \$7,601,	697 17.66%	\$7,552,882	16.90%	\$7,862,616	16.98%	\$8,071,277	17.07%	\$8,753,550	18.51%	\$7,733,119	16.35%	\$0
3rd Qtr	25.13% \$10,381,	622 24.11%	\$11,074,431	24.79%	\$11,572,848	24.99%	\$11,917,108	25.20%	\$12,794,378	27.06%	\$12,990,618	27.47%	\$0
4th Qtr	33.09% \$14,319,	183 33.26%	\$15,371,063	34.40%	\$15,482,944	33.43%	\$15,798,875	33.41%	\$15,143,976	32.03%	\$16,587,562	35.08%	\$0
Actual	100.00% \$43,055,	113	\$44,678,697		\$46,316,035		\$47,285,314		\$47,843,766		\$47,757,924		\$50,468,548



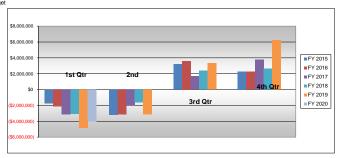
ACTUAL EXPENDITURE TRENDS

Qtr	FY 2014	FY 2015	FY 2016	FY 2017	FY 2018	FY 2019	FY 2020
1st Qtr	27.03% \$12,214,036	28.43% \$12,440,564	28.16% \$13,492,842	29.51% \$14,625,714	31.15% \$14,228,679	30.31% \$15,290,168	32.57% \$14,396,392
2nd Qtr	22.16% \$10,467,113	24.37% \$10,761,107	24.36% \$11,013,130	24.09% \$10,035,178	21.37% \$10,362,299	22.07% \$10,853,850	23.12%
3rd Qtr	20.03% \$7,561,571	17.60% \$7,898,407	17.88% \$7,970,530	17.43% \$10,237,249	21.80% \$10,423,339	22.20% \$9,658,481	20.57%
4th Qtr	30.78% \$12,713,945	29.60% \$13,083,745	29.61% \$13,241,980	28.96% \$12,051,457	25.67% \$12,509,660	26.64% \$10,393,054	22.14%
Actual	100.00% \$42,956,665	\$44,183,823	\$45,718,482	\$46,949,598	\$47,523,977	\$46,195,552	\$49,928,336



ACTUAL NET REVENUE TRENDS

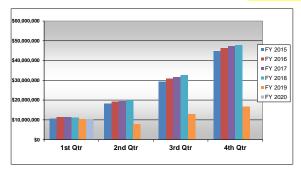
	FY 2014	FY 2015	FY 2016	FY 2017	FY 2018	FY 2019	FY 2020
1st Qtr	(\$1,461,425)	(\$1,760,243)	(\$2,095,215)	(\$3,127,660)	(\$3,076,817)	(\$4,843,543)	(\$4,013,045)
2nd Qtr	(\$2,865,416)	(\$3,208,225)	(\$3,150,514)	(\$1,963,901)	(\$1,608,749)	(\$3,120,730)	\$0
3rd Qtr	\$2,820,051	\$3,176,024	\$3,602,318	\$1,679,859	\$2,371,039	\$3,332,137	\$0
4th Qtr	\$1,605,238	\$2,287,318	\$2,240,964	\$3,747,418	\$2,634,316	\$6,194,508	\$0
Actual	\$98,448	\$494,874	\$597,553	\$335,716	\$319,789	\$1,562,372	(\$4,013,045)
Budget							



CUMULATIVE TRENDS FOR FUND 80000

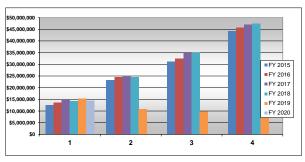
ACTUAL CUMULATIVE REVENUE TRENDS

qtr	FY 2014	FY 2015	FY 20	16	FY 2017	FY 2018		FY 2019		FY 2020
1st Qt	24.43% \$10,752,611	24.97% \$10,680,321	23.90% \$11,397,6	27 24.61% \$	\$11,498,054 24.32%	\$11,151,862	23.58%	\$10,446,625	22.09%	\$10,383,347
2nd Q	tr 41.78% \$18,354,308	42.63% \$18,233,203	40.81% \$19,260,2	l3 41.58% \$	\$19,569,331 41.39%	\$19,905,412	42.10%	\$7,733,119	16.35%	\$0
3rd Qt	r 66.91% \$28,735,930	66.74% \$29,307,634	65.60% \$30,833,0	91 66.57% \$	\$31,486,439 66.59%	\$32,699,790	69.15%	\$12,990,618	27.47%	\$0
4th Qt	100.00% \$43,055,113	100.00% \$44,678,697	100.00% \$46,316,0	35 100.00% \$	\$47,285,314 100.00%	\$47,843,766	101.18%	\$16,587,562	35.08%	\$0



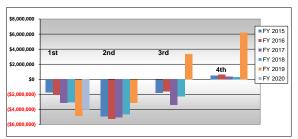
ACTUAL CUMULATIVE EXPENDITURE TRENDS

		FY 2014		FY 2015		FY 2016		FY 2017		FY 2018		FY 2019		FY 2020
1st C	Qtr 27.03%	\$12,214,036	28.43%	\$12,440,564	28.16%	\$13,492,842	29.51%	\$14,625,714	31.15%	\$14,228,679	30.31%	\$15,290,168	32.57%	\$14,396,392
2nd	Qtr 49.19%	\$22,681,149	52.80%	\$23,201,671	52.51%	\$24,505,972	53.60%	\$24,660,892	52.53%	\$24,590,978	52.38%	\$10,853,850	23.12%	\$0
3rd (Qtr 69.22%	\$30,242,720	70.40%	\$31,100,078	70.39%	\$32,476,502	71.04%	\$34,898,141	74.33%	\$35,014,317	74.58%	\$9,658,481	20.57%	\$0
4th C	Qtr 100.00%	\$42,956,665	100.00%	\$44,183,823	100.00%	\$45,718,482	100.00%	\$46,949,598	100.00%	\$47,523,977	101.22%	\$10,393,054	22.14%	\$0



ACTUAL CUMULATIVE NET REVENUE TRENDS

	FY 2014	FY 2015	FY 2016	FY 2017	FY 2018	FY 2019	FY 2020
1st Qtr	(\$1,461,424)	(\$1,760,243)	(\$2,095,215)	(\$3,127,660)	(\$3,076,817)	(\$4,843,543)	(\$4,013,045)
2nd Qtr	(\$4,326,841)	(\$4,968,468)	(\$5,245,729)	(\$5,091,561)	(\$4,685,566)	(\$3,120,730)	\$0
3rd Qtr	(\$1,506,790)	(\$1,792,444)	(\$1,643,411)	(\$3,411,702)	(\$2,314,527)	\$3,332,137	\$0
4th Qtr	\$98,448	\$494,874	\$597,553	\$335,716	\$319,789	\$6,194,508	\$0



FY 2019 REVENUE AND EXPENDITURES ANALYSIS BY SITE FUND 80000 AS OF SEPTEMBER 30, 2019

	FY	YTD REVENUE	YTD Expense	YTD NET
OVERALL				
ADMINISTRATION	2019_	212,702	2,149,531	(1,936,829)
VARIANCE	2020_	200,939	2,077,141 (72,390)	(1,876,202) 60,627
VARIANCE		(11,763)	(72,390)	
GOLF ENTERPRISES	2019	2,557,472	2,581,471	(23,999)
V4514N05	2020_	2,891,508	2,515,378	376,130
VARIANCE		334,036	(66,093)	400,129
REC ACTIVITIES	2019	7,193,010	10,015,838	(2,822,828)
	2020	6,777,992	9,100,900	(2,322,908)
VARIANCE	_	(415,018)	(914,938)	499,920
RESOURCE MANAGEMENT	2019	483,441	543,328	(59,887)
	2020	512,907	702,972	(190,065)
VARIANCE	_	29,466	159,644	(130,178)
COMBINED TOTAL	2019	10,446,625	15,290,168	(4,843,543)
	2020	10,383,346	14,396,391	(4,013,045)
VARIANCE		(63,279)	(893,777)	830,498
GOLF ENTERPRISES				
Administration	2019	5,545	63,204	(57,659)
	2020	14,850	63,168	(48,318)
VARIANCE		9,305	(36)	9,341
Burke Lk. Golf Course	2019	436,946	306,286	130,660
	2020	383,251	309,931	73,320
VARIANCE		(53,695)	3,645	(57,340)
Greendale Golf Course	2019	321,975	268,742	53,233
	2020	343,511	278,828	64,683
VARIANCE		21,536	10,086	11,450
Jefferson Golf Course	2019	308,100	276,279	31,821
	2020	327,824	235,394	92,430
VARIANCE	_	19,724	(40,885)	60,609
Pinecrest Golf Course	2019	185,978	233,733	(47,755)
	2020	198,638	216,850	(18,212)
VARIANCE		12,660	(16,883)	29,543
Twin Lakes Golf Course	2019	683,943	657,088	26,855
	2020	705,591	678,177	27,414
VARIANCE		21,648	21,089	559
Oak Marr Golf Course	2019	107,163	226,082	(118,919)
	2020	391,152	229,485	161,667
VARIANCE		283,989	3,403	280,586
Laurel Hill Golf Course	2010	507 921	550 056	(A2 22E)
Laurer Filli Golf Course	2019 _ 2020	507,821 526,691	550,056 503,545	(42,235) 23,146
VARIANCE		18,870	(46,511)	65,381
			, , ,	

FY 2019 REVENUE AND EXPENDITURES ANALYSIS BY SITE FUND 80000 AS OF SEPTEMBER 30, 2019

	FY	YTD REVENUE	YTD EXPENSE	YTD NET
RECenters Admin Rec Ctr	2019	0	994,925	(994,925)
	2020		547,796	(547,796)
VARIANCE		0	(447,129)	447,129
George Washington Rec Ctr	2019_	87,421	133,204	(45,783)
	2020_	74,118	126,774	(52,657)
VARIANCE		(13,303)	(6,430)	(6,874)
Lee Rec Ctr	2019	751,668	993,431	(241,763)
	2020	646,387	948,378	(301,991)
VARIANCE		(105,281)	(45,053)	(60,228)
Oak Marr Rec Ctr	2019_	866,365	941,121	(74,756)
VARIANCE	2020_	788,466	901,074	(112,607)
VARIANCE		(77,899)	(40,047)	(37,851)
Providence Rec Ctr	2019	470,933	899,785	(428,852)
	2020	460,073	810,244	(350,171)
VARIANCE		(10,860)	(89,541)	78,681
South Run Rec Ctr	2019	607,051	825,172	(218,121)
	2020	622,211	849,144	(226,933)
VARIANCE		15,160	23,972	(8,812)
Springhill Rec Ctr	2019	678,720	885,865	(207,145)
	2020	744,729	1,020,135	(275,406)
VARIANCE		66,009	134,270	(68,261)
Audrey Moore Recenter	2019	719,882	844,286	(124,404)
	2020	609,146	785,169	(176,023)
VARIANCE		(110,736)	(59,117)	(51,619)
Cub Run Recenter	2019	614,862	761,158	(146,296)
	2020_	482,605	689,918	(207,313)
VARIANCE		(132,257)	(71,240)	(61,017)
Mt Vernon Rec Ctr	2019_	503,432	696,757	(193,325)
	2020_	440,819	615,895	(175,077)
VARIANCE		(62,613)	(80,862)	18,248
Marketing	2019	0	59,984	(59,984)
•	2020	0	56,310	(56,310)
VARIANCE		0	(3,674)	3,674
Business Office	2019	0	239,373	(239,373)
	2020	0	231,128	(231,128)
VARIANCE		0	(8,245)	8,245
Production Services	2019	0	240,638	(240,638)
	2020	0	228,401	(228,401)
VARIANCE		0	(12,237)	12,237
Clemyjontri	2019	66,558	25,952	40,606
Cicinyjonari	2020	72,516	26,920	45,596
VARIANCE		5,958	968	4,990
Rec Activities Admin	2019	332 076	147,145	184,931
100 Admines Admin	2019_	332,076 236,830	132,656	104,931
VARIANCE	_020_	(95,246)	(14,489)	(80,758)
Burke Lake Park	2010			
DUING LANG FAIR	2019 _ 2020	347,994 375,996	256,719 208,133	91,275 167,863
VARIANCE		28,002	(48,586)	76,588
		0,00	(.5,555)	. 0,000

FY 2019 REVENUE AND EXPENDITURES ANALYSIS BY SITE FUND 80000 AS OF SEPTEMBER 30, 2019

	FY	YTD REVENUE	YTD EXPENSE	YTD NET
Lake Fairfax Park	2019	1,105,545	1,002,240	103,305
	2020	1,166,603	842,200	324,403
VARIANCE		61,058	(160,040)	221,098
Lake Accotink	2019	40,502	68,080	(27,578)
	2020	57,494	80,625	(23,131)
VARIANCE		16,992	12,545	4,447
RESOURCE MANAGEMENT				
Administration	2019	0	64,642	(64,642)
	2020	2,178	67,951	(65,773)
VARIANCE		2,178	3,309	(1,131)
Colvin Run Mill	2019	4,191	8,173	(3,982)
	2020	8,496	7,336	1,160
VARIANCE		4,305	(837)	5,142
E.C. Lawrence	2019	17,671	29,468	(11,797)
	2020		30,458	(11,340)
VARIANCE		1,447	990	457
Frying Pan Farm Park	2019	267,851	156,743	111,108
, .	2020		317,977	(54,176)
VARIANCE		(4,050)	161,234	(165,284)
Green Spring Gardens	2019	64,383	78,325	(13,942)
3	2020	·	81,172	(27,001)
VARIANCE	_	(10,212)	2,847	(13,059)
Hidden Oaks Nature Ctr	2019	28,193	30,198	(2,005)
	2020		37,456	(6,414)
VARIANCE		2,849	7,258	(4,409)
Hidden Pond Nature Ctr	2019	22,437	31,215	(8,778)
	2020	•	24,050	(9,104)
VARIANCE		(7,490)	(7,165)	(326)
Huntley Meadows Park	2019	25,500	27,735	(2,235)
Truffiley Meadows Fark	2020		15.735	22,009
VARIANCE	2020_	12,244	(12,000)	24,244
Riverbend Park	2019	34,573	86,666	(52,093)
MVCIDCHA I AIR	2020		102,654	(37,791)
VARIANCE	2020_	30,290	15,988	14,302
Cully	2010	10.644	20.462	(44.504)
Sully	2019_		30,162 18,181	(11,521)
VARIANCE	2020_	(2,094)	(11,981)	(1,634) 9,887
			(11,001)	
Historic Prop. Rent & Services	2019_	0	0	0
VARIANCE	2020_		0	0
VARIANCE		0	0	0

DISCUSSION

Review of Potential Fee Adjustments for FY 2020

This item involves a discussion of potential fee adjustments proposed by staff for FY 2020 (Attachment 1). The current fee schedule is also provided for reference (Attachment 2). The November discussion step in the annual fee review calendar provides the committee with an initial opportunity to review and comment on proposed revisions to the Board's fee schedule for FY 2020.

Staff is proposing fee adjustments in the following areas for 2020:

- Golf greens fees Greendale (off-season 9 & 18 holes); Jefferson (off-season and in-season 9 holes); Laurel Hill (weekend in-season 18 holes, 9 holes after 4 pm);
- RECenters Leisure Fitness Pass recurring billing option New; Weekend/ holiday general admission (Cub Run) – New; indoor swimming pool base rates; ice rink rental (Mt. Vernon);
- Water Mine, Lake Fairfax daily admission, shade structure rental, season passes, group rate;
- Train, Burke Lake after-hour/season rental *New*;
- Group camping Burke Lake and Lake Fairfax parks;
- Picnic reservation (select locations);
- Volleyball court rental Burke Lake, Lake Accotink, Lee District, Nottoway and Stratton Woods parks;
- Amphitheater rental Lee District and Mason District Parks;
- Business Activity License minimum fee;
- Athletic field rental, grass fields, per hour;
- Frying Pan Farm Park Visitor Center Auditorium weekend rental;
- Group campfire rental Burke Lake, Ellanor C. Lawrence, Lake Accotink and Lake Fairfax parks – New;

The proposed package of fee adjustments for FY 2020 is expected to produce a projected \$358,713 in annual incremental revenue for FY 2021. By comparison, the annual incremental revenue worth of last year's fee proposal was \$656,408 and the average of last five years was \$407,429. Last year's fee proposal, the largest since 2009, was sized to help address the financial challenges faced by the Park Authority's Revenue and Operating Fund in FY 2019. This year's proposal returns to a value more typical of the year's preceding last year – average annual value of the fee proposals from FY 2015 to FY 2018 was \$345,184.

Committee Agenda Item November 13, 2019

ENCLOSED DOCUMENTS:

Attachment 1: Proposed Fee Adjustments, FY 2020

Attachment 2: Schedule of Rates, Fees & Other Charges, Effective April 1, 2019

STAFF:

Kirk W. Kincannon, Executive Director
Sara Baldwin, Deputy Director/COO
Aimee L. Vosper, Deputy Director/CBD
Todd Johnson, Manager, Golf Enterprises
Barbara Nugent, Director, Resource Management Division
Cindy Walsh, Director, Park Services Division
Nick Duray, Marketing Services Manager, Park Services Division

Proposed Fee Adjustments

FY 2020



Fairfax County Park Authority

Contents

Organization of the FY 2020 Fee Proposal	3
Current Situation – System-wide Considerations	3
Proposed Fee Adjustments:	
Golf	7
RECenters	9
Managed Parks	12
Reservable Picnic Areas and Shelters, Amphitheaters and Volleyball Courts	15
Business Activities License Fees	19
Athletic Field Rental Fees	20
Frying Pan Farm Park Visitor Center Auditorium Rental Fees	21
Group Campfire Rentals	22

Organization of the FY 2020 Fee Proposal

The FY 2020 Park Authority Fee Proposal begins with the Current Situation – Systemwide Considerations, which describes the important factors in the Park Authority's overall operating environment that influenced the composition of this year's fee adjustment proposal. (Note that data presented in this section is current as of August – September 2019 when this portion of the document was prepared.) This overview is followed by separate sections for each of the specific fee adjustments that are being proposed. Each of these sections briefly outlines important situational factors specific to that business area that influenced the development of the proposed fee adjustments. This is then followed by a summary of the fee adjustments proposed for that business area.

The Park Authority Board maintains oversight approval for approximately 500 facility use/rental fees in its Schedule of Rates, Fees and Other Charges. Although staff reviews the entire fee schedule annually, only new fees and/or those recommended for adjustment are included in the annual fee proposal. Fee adjustments resulting from review of the FCPA Fee Schedule are designated as Park Authority Board approved. Program and administrative fees are not included in this process. Those are designated by Policy 109 – User Fees as director-approved.

Current Situation – System-wide Considerations

- Fees generated in the Park Authority's Revenue and Operating Fund (ROF) pay for personnel expenses and operating costs at all Park Authority-operated golf courses and RECenters; at managed parks for fee-sustained facilities and program operations; and for rental facilities, programs, and store sales at nature centers, visitor centers, historic sites and other parks. Sustained revenue growth is essential to support the ROF and to offset increases in operating expenses. Income from fees must also pay back debt service associated with revenue bonds used to develop golf course facilities.
- Revenue growth is intended, by design, to come from multiple sources, including new facility improvements and expansions, program participation growth, new facility users, cost management and fee increases. Several facility expansions that will contribute to future revenue growth have been completed in the past few years, including those adding fitness and recreational space at Oak Marr and Spring Hill RECenters, expansion of event rental space and bunker renovations at Twin Lakes golf course, development of a new clubhouse and driving range improvements at Burke Lake golf course and completion of driving range improvements at Oak Marr golf course.
- As a matter of policy, the Park Authority prefers to adopt regular, gradual fee increases rather than infrequent, but larger increases that are more disruptive to its

- customers. As the Park Authority's fee policy states "where feasible, comparatively small and regular fee increases are preferred over less frequent, larger increases."
- Debt obligations for FY 2020 and FY 2021 are \$1,714,690 and \$1,746,463 respectively. Final payment for the Park Facilities Revenue Refunding Bonds; Series 2013 (Twin Lakes/Oak Marr) will be made in FY 2021.
- The Park Authority's Park Revenue Funds Financial Management Annual Update identifies several significant near-term budgetary impacts, including the following:
 - Benefits. Benefit costs continue to rise. In FY 2019, the total cost associated with benefits for the ROF increased as follows:
 - Retirement contributions increased \$208,244 or 9.3% to \$2,455,064.
 - Because of the shift from merit staff to seasonal staff, health care benefits for all ROF personnel decreased \$29,347 or 1.2% to \$2,264,777
 - Other Post-Employment Benefits (OPEB) costs for ROF employees were transferred from the county to the Park Authority beginning in FY 2011. The OPEB charge to the ROF in FY 2019 was \$379,750 and is budgeted to increase nearly 18% in FY 2020 to \$447,510.
 - Employee compensation market rate adjustment and performance-based and longevity increases. The FY 2020 budget includes a 2.1% market rate adjustment (MRA), and funding for performance-based and longevity increases, both effective in July 2019 resulting in additional expenses of nearly \$1 million. The average FY 2021combined compensation increase is unknown at this time, but historical information suggests that the estimated impact to the ROF is about \$950,000.
 - Retirement impacts leave payouts. Like the general county, the Park Authority is facing an increased number of retirements as Baby Boomers exit the work force. The ROF incurred \$195,539 in leave payouts in FY 2019. Retirement payouts are projected to be \$64,423 in FY 2020 and \$89,785 in FY 2021. Future projections are based on employees currently in DROP and their anticipated termination dates.
 - Indirect costs. The county assesses the Park Authority annual charges for indirect costs for provision of legal, human resources and other centralized services. The indirect cost assessment for FY 2020 is \$820,000, unchanged from the prior year.
 - Cost recovery expectations. The primary use of net revenue in the ROF is facility and services reinvestment into projects such as the Revenue Facilities Capital Sinking Fund that provides support for planned, long-term, life-cycle maintenance

of revenue facilities and information system replacements for recreation and golf management. FY 2019 ROF actual net revenue was \$1,562,371. The FY2019 net revenue achievement was due to stringent controls on expenses which were nearly \$3.2 million less than budgeted, while revenue continued to lag and was about \$1.9 million less than budgeted. Based on some adjustments at FY 2019 Carryover, the revised FY 2020 net revenue budget is \$536,701. Factors impacting FY 2020 net revenue include debt service payments, rising health care costs, employee compensation growth, retirement payouts and indirect charges from the County.

General market conditions and Park Authority use/revenue trends that have influenced the composition of the FY 2020 fee proposal are outlined below. Collective consideration of these factors has resulted in a modest fee proposal that attempts to remain sensitive to economic conditions, known demand and supply factors and the need for revenue growth.

Consumer price index (CPI). Annual growth in the Washington-Baltimore CPI at this point in the calendar year has grown marginally. Over the 12-month period July 2018 – July 2019, the CPI grew 1.2%, compared to 2.0% annual growth at the same time the previous year. Over the past two years, the Washington-Baltimore region CPI has experienced cumulative growth of 3.2%; three-year CPI growth was 4.3%.

Other measures of the current condition of the local economy that are typically considered in the annual fee proposal include trends in the Fairfax County unemployment rate and sales tax receipts for retail sales. The plan also tracks consumer confidence in the economy by reporting recent trends in the national consumer confidence index developed by The Conference Board.

<u>Unemployment</u>. While seasonal fluctuations occur, local unemployment continues to remain low. Fairfax County's seasonally unadjusted unemployment rate for July 2019 was 2.3%, down from 2.4% the previous July. During that time period, the monthly unemployment rate has ranged from 2.7% to 2.1% and has averaged 2.4%. As is the typical pattern, current unemployment in Fairfax County is considerably lower than at either the national or state level (3.7% and 2.9% respectively for July 2019). Within northern Virginia, Fairfax County unemployment remains about 'middle-of-the-pack' – higher than Arlington County (1.9%), comparable to Loudoun County (2.4%) and slightly lower than Prince William County (2.6%).

Retail sales. Fairfax County retail sales tax receipts are a barometer of the health of local consumer spending. Growth in annual retail sales tax receipts continued in FY 2019, climbing 2.7% from the previous year. Annual sales tax revenue has grown for two consecutive years and three of the last four years. Monthly sales tax revenue compared to the same month in the prior year has increased in 11 of the last 12 months.

Consumer confidence. The Conference Board's consumer confidence index (CCI) is a national measure of consumer optimism on the state of the economy and is viewed by economists as a leading indicator of the U.S. economy. While the monthly index can be volatile, the general long-term trend since 2013 has been one of gradually improving consumer confidence. The most recent 12-month trend has been variable with consumer confidence growing in seven of the 12 months and declining in the other five. However, consumer confidence (as of July 2019) is currently at its highest point since last November, and the 12-month average CCI (July 2018 – July 2019) sits about five points higher than the previous year. According to Conference Board analysis, current consumer optimism is being driven primarily by positive perceptions of both the current business climate and the short-term outlook, and "these high levels of confidence should continue to support robust spending in the near-term despite slower growth in GDP."

• Park Authority use/revenue trends.

Golf. The total number of golf rounds played at Park Authority courses in FY 2019 declined 3.8% from the previous year and associated greens fee revenue was about even. Rounds play suffered from unusually wet weather in the first two quarters of FY2019. Program/instruction and driving range use were bright spots for golf in FY 2019. Program/instruction revenue increased more than 3% over the prior year. Driving range revenue was down only 2%, despite a four-month closure at Oak Marr due to range renovation. Both lines of business were bolstered by expansion of golf instruction partnerships and recent improvements at Pinecrest indoor range and the driving range renovations at Burke Lake and Oak Marr.

RECenters. Total RECenter attendance declined 7.0% in FY 2019 with decreases in general admissions, pass and program check-ins. Overall attendance declines were experienced at all locations. Total RECenter revenue decreased -0.7%%. Growth was seen in rental revenue of all types at 6.6% and 'Other' revenue at 20.3%. General admission revenue declined 1.0%, pass revenue was relatively flat (down 0.3%), and programs were down 2.7%. Three sites posted revenue gains.

<u>Managed Parks</u>. With over 2 million visitors, attendance at managed parks decreased by -20.3% in FY 2019. Total revenue increased by 2.1%. Most of this increase resulted from attendance growth at the Water Mine, in classes and camping. Decreases were seen in amusements, marina, programs and rentals.

Resource Management. Despite challenging weather conditions, overall revenue grew by 5% in FY 2019, with programs and amusements both increasing 11% over FY 2018. Weather dependent fee categories showed the largest decrease in revenues. The rainy weather and Potomac River flooding reduced boat rentals by 55% and boat launch fees were down 41%.

Golf

Current Situation

- Greens fee revenue from rounds played at Park Authority courses in FY 2019 was down less than 1% from the previous year. Total Golf Enterprises revenue was flat from FY 2018 to FY 2019 due to strong performance in multi-round passes, golf instruction and Public Links programs. Golf rounds play was down 3.8% at FCPA courses in FY 2019.
- Poor weather had an unusually negative impact on rounds play at Park Authority courses and in the local Washington-Baltimore market in the 1st three Quarters of FY 2019. However, better than average weather and increased operating days in the 4th Quarter resulted increases revenue from greens fees and range use.
- Despite recent challenges, the independent golf analysis firm Pellucid ranks the Washington golf market 7th healthiest in its most recent ranking of the top 25 golf markets nationwide, up from a ranking of 10th in 2014.
- Recent data from local market surveys indicates that once again most golf courses are holding list price fees at current levels with only a few raising them slightly. Most of the effort is being targeted at looking for the right mix of discounting to attract play to slower periods of the day. The National Golf Foundation continues to report that golfers are maintaining past frequency of play by more carefully managing their cost per round, most typically by shifting play to off-peak times and less expensive courses.
- Given the continued economic pressures on golf's customers, this year's fee
 proposal includes only minor adjustments to greens fees. The adjustments are
 focused on facilities where greens fees were not adjusted in FY 2019. Greens fees
 were adjusted at Twin Lakes, Pinecrest and Burke Lake in FY 2019. In FY 2020,
 staff recommends greens fees adjustments at Laurel Hill, Greendale and Jefferson
 District. Market survey results and course utilization data support this
 recommendation.

Proposed Golf Fee Adjustments

Based on the conditions described above, proposed golf fee adjustments for FY 2020 are as follows.

1. <u>Greendale Golf Course greens fees</u>. Staff recommends the following changes to the off-season Greendale weekend and weekday greens fees.

Greens Fees – Greendale Gol	f Course	
	CURRENT	PROPOSED
Weekday Off-Season – 9 Holes (Nov 1- Mar 31)	\$ 21	\$ 22
Weekend Off-Season – 18 Holes (Nov 1-Mar 31)	\$ 30	\$ 31

2. <u>Jefferson District Course greens fees</u>. Staff recommends the following changes to the in-season and off-season Jefferson District greens fees.

Greens Fees – Jefferson District	Golf Course	
	CURRENT	PROPOSED
Weekday Off-Season – 9 Holes (Nov 1 – Mar 31)	\$ 18	\$ 19
Weekend Off-Season – 9 Holes (Nov 1 – Mar 31)	\$ 18	\$ 19
Weekday In-Season – 9 Holes (Apr 1 – Oct 31)	\$ 20	\$ 21
Weekend In-Season – 9 Holes (Apr 1 – Oct 31)	\$ 25	\$ 26

3. <u>Laurel Hill Golf Club greens fees</u>. Staff recommends the following changes to the inseason and off-season Laurel Hill weekend and weekday greens fees.

Greens Fees – Laurel Hill G	olf Club	
	CURRENT	PROPOSED
Weekend In-Season – 18 Holes (Apr 1- Oct 31)	\$ 99	\$ 104
Weekend In-Season – 18 holes- Twilight	\$ 89	\$ 94
Weekend In-Season – 9 Holes- After 4nm	\$ 44	\$ 49

RECenters

Current Situation

- With over 1.3 million general admission and passholder visits in FY 2019, RECenters continue to be heavily used and in high demand.
- General admission and pass fees were last adjusted across all fee categories in FY 2012; in FY 2015 the 12-month fees were adjusted; and in FY 2017 only the adult and family categories were adjusted. Based on current market dynamics and existing economic conditions, staff is recommending a targeted increase in RECenter admission fees.
- RECenter memberships are only available through a 100% up-front payment, putting RECenters at a competitive disadvantage and potentially creating a financial burden for some customers. Staff recommends introducing a recurring billing option to increase opportunity for all members and be consistent with other providers.
- All RECenters see increased visitation during weekends and holidays, however, Cub Run RECenters' attendance on these days is significantly higher because of the leisure pool feature. Staff recommends establishing weekend and holiday general admission fees specific to Cub Run RECenter to reflect high demand.
- A comparative analysis of hourly rink rental shows that Mount Vernon fees are not consistent with those of other facilities located in northern Virginia and suburban Maryland.
- RECenter swimming pool rental fees are structured to encourage high-volume rental. Groups renting at least 3,000 hours per contract are eligible for a discounted rental rate. Low-volume users pay the base rental rates. Although most RECenter swimming pool contracts come from low-volume users, the vast majority of rental hours are generated by high-volume renters. Base rental fees were last adjusted in FY 2019 along with discounted pool rental rates for high-volume users. To maintain an appropriate discount for high-volume renters, the base rate must be adjusted annually.

Proposed RECenter Fee Adjustments

1. Recurring billing option for RECenter Leisure Fitness Pass. Staff recommends offering the following payment option for RECenter memberships. The fee will be billed bi-weekly. Each additional member will add a fixed price to the membership. A total of 8 persons can join a single membership. A total of 2 persons can join a senior membership.

RECenter Leis	sure Fitness	s Pass – Recurr	ing Billing Op	tion
	CUR	RENT	PR	OPOSED
	<u>Base</u>	<u>Discount</u>	<u>Base</u>	<u>Discount</u> *
Single				\$ 26.00
1 st Additional Member				+\$ 15.00
2 nd Additional Member				+ \$ 4.00
3 rd – 7 th Additional Member				+ \$2.00/member
Single Senior				\$ 24.00
Additional Member *Fees billed bi-weekly				+ \$ 14.00
recommed by weekly				

Cub Run RECenter Weekend and Holiday General Admission Fees CURRENT* PROPOSED

			<u>Base</u>	<u>Discount</u>
	<u>Base</u>	<u>Discount</u>	Weekends/Holidays1	Weekends/Holidays1
Adult	\$12.50	\$10.00	\$14.50	\$12.00
Youth/Student	\$10.50	\$ 6.50	\$12.50	\$ 8.50
Child	Free	Free	Free	Free
Senior	\$10.50	\$ 6.50	\$12.50	\$ 8.50
Family	\$34.00	\$20.00	\$39.00	\$25.00
Chaperone	\$2	\$2	Eliminate	Eliminate

^{*}Current fees apply seven days a week, including holidays

^{2. &}lt;u>Cub Run RECenter weekend and holiday general admission fees</u>. Staff recommends the following changes to RECenter general admission fees. (Changes apply to Cub Run RECenter only.) No changes are proposed in Monday – Friday rates. These fees were last updated in FY 2017.

¹Rates apply Saturday, Sunday, holidays and all FCPS holiday/teacher workdays

3. <u>RECenter indoor swimming pool base rates</u>. Staff recommends increasing the indoor swimming pool base rental fees as follows. Base rental rates were last adjusted in FY 2019.

Indoor Swimming Pool Base Rates, Per Hour

	CURRENT	PROPOSED
Swimming Lane – 25-yard lane	\$26.52	\$27.37
Swimming Lane – 50-meter lane	\$53.98	NC
Diving Well – 25-yard pool	\$99.00	\$102.17
Diving Well – 50-meter pool	\$123.46	\$127.41
Entire Pool – 25-yard pool	\$288.48	\$297.71
Entire Pool – 50-meter pool	\$496.57	\$512.46

NC denotes no change in fee

4. <u>Ice rink rental, per hour</u>. An adjustment to the ice rink rental per hour fee is recommended to better align this fee with the surrounding market and to aid in site cost recovery. Ice operations, along with natatorium operations, are major consumers of utilities. The ice rink rental per hour fee was last updated in FY 2018.

	Ice Rink Rental, Per Hour – Mt. Vernon RE	Center
	CURRENT	PROPOSED
Rink Rental	\$318	\$327

Managed Parks

Current Situation

- With over 2 million visits in FY 2019, managed parks continue to be heavily used and in high demand.
- Given continued Park Authority commitment to providing services at managed parks
 despite General Fund budget challenges, there is a need to improve cost recovery at
 these locations. This year's fee recommendations will continue to address those areas
 that have the potential to improve cost recovery at these sites.
- The Water Mine is challenged with increased operating costs. These increases are especially significant in the areas of utilities, chemicals, staffing and repair/maintenance of aging infrastructure.
- An opportunity exists to promote increased group camping at Burke Lake and Lake Fairfax parks. Increased demand can be fostered by standardizing the unit price for group camping at both parks and by reconfiguring group camping areas to allow for greater flexibility in accommodating varying group sizes.
- Staff has reviewed all fees at the managed parks and has conducted a comparative analysis of other local public and private providers. The analysis showed that fees at managed parks are in-line with other providers for similar facilities and services.

Proposed Managed Parks Fee Adjustments

1. <u>Water Mine – daily admission fees</u>. Staff recommends the following adjustments to Water Mine daily admission fees. These fees were last adjusted in FY 2019.

Water Mine – Daily Admission Fees				
	CUR	RENT	PROF	POSED
	Monday - Friday Weekends/Holidays		<u> Monday - Friday</u>	Weekends/Holidays
Over 48" Tall	\$15.50	\$16.50	\$16.00	\$17.00
Under 48" Tall	\$12.75	\$12.75	\$13.00	\$13.00
2 Years & Under	FREE	FREE	FREE	FREE
Twilight ¹	\$9.50		\$10.00	

¹Twilight Rate Memorial Day – July 31 after 5 p.m. August 1 – Labor Day after 4 p.m. Twilight Rate does not apply weekends and holidays.

2. <u>Water Mine – Shade structure rentals</u>. Staff proposes the following adjustments to shade structure rental fees within the Water Mine. These fees were last updated in FY 2019.

Water Mine – Shade Structure Rental Fees				
	CURF	RENT	PROP	OSED
	Full-Day Rental	Half-Day Rental ³	Full-Day Rental	Half-Day Rental ³
	Prime ¹ /Non-Prime ²	Half-Day Rental ³	Prime ¹ /Non-Prime ²	Prime ¹ /Non-Prime ²
Ace-High Awnings	\$79/\$54	\$34/	\$85/\$59	\$39/\$35
Bunkhouse Cabanas	\$94/\$69	\$49/	\$99/NC	\$59/\$49
Pete's Bungalow	\$109/\$84	\$64/	NC/NC	\$69/\$64
Big Auger	\$325/\$225	\$225/\$150	\$350/\$250	\$250/\$175
Top Railer	\$325/\$225	\$225/\$150	\$350/\$250	\$250/\$175
Pete's Bungalow	\$99/\$99	\$49	NC	\$59/\$49

¹Prime is Weekends (Friday, Saturday & Sunday) and Holidays

3. <u>Water Mine – season pass fees</u>. Staff recommends the following adjustments to Water Mine season pass fees. These fees were last adjusted in FY 2015.

Water Min	e – Season Pass Fee	es
	CURRENT	PROPOSED
Single	\$ 105	\$ 115
Family of 2	\$ 184	\$ 189
Each additional person	\$ 58	\$ 65

²Non-Prime is Weekdays Monday through Thursday excluding Holidays

³ Half day reservations available 10am – 2:30pm or 3:30pm – 8:00pm

NC denotes no change in fee

4. <u>Water Mine – group rate</u>. Staff recommends the following adjustments to Water Mine group rate. This fee was last adjusted in FY 2015.

Water Mine – Group Rate*
CURRENT PROPOSED
Per Individual \$ 11 \$ 12

*Groups of 20 or more

Train after-hour/season rental fee. Staff recommends creating a private use rental fee
that would be applied in addition to the current established train ride fee to
accommodate facility rental requests that are made during non-operating hours/
season.

Train After-Hours/Season Rental Fee - Burke Lake Park
CURRENT PROPOSED
Per hour ---- \$100

6. Group camping fees – Burke Lake and Lake Fairfax parks. Staff proposes the following adjustments to the group camping fees at Burke Lake and Lake Fairfax parks. Additional per person, per night camping fees remain unchanged. Group camping fees were last adjusted in FY 2018 when the Burke Lake Park additional person fee was increased, and in FY 2017 when Lake Fairfax Park and Burke Lake Park weekend/holiday group camping rates were increased.

Group Camping – Lake Fairfax Park

	CURRENT		PF	ROPOSED
	Mon-Thurs Weekend /Holiday		Mon-Thurs	Weekend /Holiday
Hill Top, Forest 1, Forest 2	\$140	\$155	\$140	\$180
Flexible Group Sites	\$140	\$155	\$126	\$162
Electric Upgrade	-	-	\$10	\$15

Group Camping – Burke Lake Park

	CURRENT		PROPOSED	
	Mon-Thurs	Weekend /Holiday	Mon-Thurs	Weekend /Holiday
Flexible Group Sites	\$105	\$115	\$126	\$162

Maximum capacity of tent/RV sites is 6 people.

Memorial Day, July 4th and Labor Day holidays will require a minimum two-night stay

Reservable Picnic Areas and Shelters, Amphitheaters and Volleyball Courts

Current Situation

- After each picnic season, evaluations are conducted to determine reservation demands. The data collected reflects the potential need for additions or the potential need to remove reservable picnic areas from the inventory. Staff is also surveyed at the end of the season for suggestions and/or identification of possible service enhancements.
- Fee adjustments are recommended at 40 of 76 existing picnic area/shelter fees due to demand.
- Shelter renovations at Annandale, Mason District Shelter A and Roundtree also warrant minimal fee increases at those facilities.
- Several reservable areas no longer exist or are no longer available for rental, so these should be removed from the fee schedule.
- Fees for three new shelters at Laurel Hill Central Green are also recommended.
- Staff recommends an increase in the hourly rental rate for amphitheaters at Mason District and Lee District parks. These fees have not been adjusted since FY 2006.
- An opportunity also exists to adjust the rental fees for sand volleyball courts due to increased demand. These fees were last adjusted in FY 2018.

Proposed Picnic Reservation, Amphitheater and Volleyball Court Rental Fee Adjustments

1. <u>Picnic reservation rental fees</u>. Staff proposes the following changes to picnic reservation fees.

Full-Day Rental Half-Day Rental Prime/Non-Prime Prime/Non-		CURRENT		PROPOSED	
Picnic Areas Surke Lake Picnic Area 2 \$150 / \$100 / \$65 \$160 / NC / NC		1			
Burke Lake Picnic Area 2 \$150 / \$100 / \$65 \$160 / NC / NC		Prime/Non-Prime	Prime/Non-Prime	Prime/Non-Prime	Prime/Non-Prime
Lake Accotink Park Area 2 \$90 / \$75 / \$50 \$95 / NC / NC Lake Accotink Park Playground Picnic Area \$85 / \$75 / \$50 \$90 / NC / NC Lake Fairfax Canopy Picnic Area G \$325 / \$225 \$225 / \$150 \$330 / NC Delete / NC Lake Fairfax Park Area A \$100 / \$80 \$65 / \$50 \$105 / NC Delete / NC Lake Fairfax Park Area B, C, D \$85 / \$70 \$55 / \$45 \$90 / NC Delete / NC Lake Fairfax Park Area L \$125 / \$100 \$110 / \$85 Delete Delete Lee District Picnic Area 1 \$65 / \$40 / Delete Delete Lee District Picnic Area 2 \$65 / \$40 / Delete Delete Nottoway Park \$125 / \$100 \$80 / \$65 \$130 / NC NC / NC Riverbend Patio Area 1 \$85 / \$70 / Delete Delete Stratton Woods Park \$75 / \$50 / Delete Delete Picnic Shelters \$80 / \$60 / \$100 / NC NC / NC Arrowbrook P	Picnic Areas				
Lake Accotink Park Playground Picnic Area \$85 / \$75 / \$50 \$90 / NC / NC Lake Fairfax Canopy Picnic Area G \$325 / \$225 \$225 / \$150 \$330 / NC Delete / NC Lake Fairfax Park Area A \$100 / \$80 \$65 / \$50 \$105 / NC Delete / NC Lake Fairfax Park Area B, C, D \$85 / \$70 \$55 / \$45 \$90 / NC Delete / NC Lake Fairfax Park Area B, C, D \$85 / \$70 \$55 / \$45 \$90 / NC Delete / NC Lake Fairfax Park Area B, C, D \$85 / \$70 \$55 / \$45 \$90 / NC Delete / NC Lake Fairfax Park Area B, C, D \$85 / \$70 \$55 / \$45 \$90 / NC Delete / NC Lake Fairfax Park Area B, C, D \$85 / \$70 \$110 / \$85 Delete Delete Delete Lake District Picnic Area 1 \$65 / \$40 / Delete Rutherford Park \$75 / \$50 / Delete Delete Delete Delete Delete	Burke Lake Picnic Area 2	\$150 / \$100	/ \$65	\$160 / NC	/ NC
Area \$637\$/3 /\$50 \$90/NC /NC Lake Fairfax Canopy Picnic Area G \$325/\$225 \$225/\$150 \$330/NC Delete / NC Lake Fairfax Park Area A \$100/\$80 \$65/\$50 \$105/NC Delete / NC Lake Fairfax Park Area B, C, D \$85/\$70 \$55/\$45 \$90/NC Delete / NC Lake Fairfax Park Area L \$125/\$100 \$110/\$85 Delete Delete Lee District Picnic Area 1 \$65/\$40 / Delete Delete Lee District Picnic Area 2 \$65/\$40 / Delete Delete Nottoway Park \$125/\$100 \$80/\$65 \$130/NC NC / NC Riverbend Patio Area 1 \$86/\$70 / Delete Delete Rutherford Park \$75/\$50 / Delete Delete Stratton Woods Park \$55/\$40 / Delete Delete Picnic Shelters Annandale Community Park \$80/\$60 / \$100/NC NC / NC Braddock Park \$125/		\$90 / \$75	/ \$50	\$95 / NC	/ NC
Lake Fairfax Park Area A \$100 / \$80 \$65 / \$50 \$105 / NC Delete / NC Lake Fairfax Park Area B, C, D \$85 / \$70 \$55 / \$45 \$90 / NC Delete / NC Lake Fairfax Park Area B, C, D \$85 / \$70 \$55 / \$45 \$90 / NC Delete / NC Lake Fairfax Park Area L \$125 / \$100 \$110 / \$85 Delete Delete Lee District Picnic Area 1 \$65 / \$40 / Delete Delete Nottoway Park \$125 / \$100 \$80 / \$65 \$130 / NC NC / NC Riverbend Patio Area 1 \$85 / \$70 / Delete Delete Rutherford Park \$75 / \$50 / Delete Delete Stratton Woods Park \$55 / \$40 / Delete Delete Picnic Shelters / \$100 / NC NC / NC Arrowbrook Park \$125 / \$100 / \$100 / NC NC / NC Braddock Park \$100 / \$80 / \$80 / NC NC / NC Burke Lake Park - Shelters A, B, C \$350 / \$250 \$230 / \$1		\$85 / \$75	/ \$50	\$90 / NC	/ NC
Lake Fairfax Park Area B, C, D \$85 / \$70 \$55 / \$45 \$90 / NC Delete / NC Lake Fairfax Park Area L \$125 / \$100 \$110 / \$85 Delete Delete Lee District Picnic Area 1 \$65 / \$40 / Delete Delete Lee District Picnic Area 2 \$65 / \$40 / Delete Delete Nottoway Park \$125 / \$100 \$80 / \$65 \$130 / NC NC / NC Riverbend Patio Area 1 \$85 / \$70 / Delete Delete Rutherford Park \$75 / \$50 / Delete Delete Stratton Woods Park \$55 / \$40 / Delete Delete Picnic Shelters / \$100 / NC NC / NC Arrowbrook Park \$125 / \$100 / \$130 / \$105 NC / NC Braddock Park \$75 / \$60 /	Lake Fairfax Canopy Picnic Area G	\$325 / \$225	\$225 / \$150	\$330 / NC	Delete / NC
Lake Fairfax Park Area L \$125 / \$100 \$110 / \$85 Delete Delete Lee District Picnic Area 1 \$65 / \$40 / Delete Delete Lee District Picnic Area 2 \$65 / \$40 / Delete Delete Nottoway Park \$125 / \$100 \$80 / \$65 \$130 / NC NC / NC Riverbend Patio Area 1 \$85 / \$70 / Delete Delete Rutherford Park \$75 / \$50 / Delete Delete Stratton Woods Park \$55 / \$40 / Delete Delete Picnic Shelters / \$100 / NC NC / NC Arrowbrook Park \$125 / \$100 / \$130 / \$105 NC / NC Braddock Park \$75 / \$60 / \$80 / NC NC / NC Brookfield Park \$100 / \$80 / \$110 / NC NC / NC Burke Lake Park - Shelters A, B, C \$350 / \$250 \$230 / \$165 \$365 / \$260 NC / NC Burke Lake Park Shelter \$170 \$125 \$175 \$1	Lake Fairfax Park Area A	\$100 / \$80	\$65 / \$50	\$105 / NC	Delete / NC
Lee District Picnic Area 1 \$65 / \$40 / Delete Delete Lee District Picnic Area 2 \$65 / \$40 / Delete Delete Nottoway Park \$125 / \$100 \$80 / \$65 \$130 / NC NC / NC Riverbend Patio Area 1 \$85 / \$70 / Delete Delete Rutherford Park \$75 / \$50 / Delete Delete Stratton Woods Park \$55 / \$40 / Delete Delete Picnic Shelters Annandale Community Park \$80 / \$60 / \$100 / NC NC / NC Arrowbrook Park \$125 / \$100 / \$130 / \$105 NC / NC Braddock Park \$75 / \$60 / \$80 / NC NC / NC Brookfield Park \$100 / \$80 / \$80 / NC NC / NC Burke Lake Park - Shelters A, B, C \$350 / \$250 \$230 / \$165 \$365 / \$260 NC / NC Burke Lake Park Shelter D \$80 (2-hour rental) \$90 (2-hour rental) Clemyjontri Park Canopy A/B \$120 \$95 \$130 \$110 Clemyjontri Park Canopy A/B (2HR Rental – Memorial - Labor Day) Dupell Park \$75 / \$60 / \$80 / NC NC / NC Frying Pan Park \$335 / \$225 \$225 / \$170 \$340 / \$230 \$230 / NC	Lake Fairfax Park Area B, C, D	\$85 / \$70	\$55 / \$45	\$90 / NC	Delete / NC
Lee District Picnic Area 2 \$65 / \$40 / Delete Delete Nottoway Park \$125 / \$100 \$80 / \$65 \$130 / NC NC / NC Riverbend Patio Area 1 \$85 / \$70 / Delete Delete Rutherford Park \$75 / \$50 / Delete Delete Stratton Woods Park \$55 / \$40 / Delete Delete Picnic Shelters / \$100 / NC NC / NC Arrowbrook Park \$80 / \$60 / \$100 / NC NC / NC Arrowbrook Park \$125 / \$100 / \$130 / \$105 NC / NC Braddock Park \$75 / \$60 / \$80 / NC NC / NC Brookfield Park \$100 / \$80 / \$80 / NC NC / NC Burke Lake Park - Shelters A, B, C \$350 / \$250 \$230 / \$165 \$365 / \$260 NC / NC Burke Lake Park Shelter D \$80 (2-hour rental) \$90 (2-hour rental) Clemyjontri Park Canopy A/B \$120 \$95 \$130 \$110	Lake Fairfax Park Area L	\$125 / \$100	\$110 / \$85	Delete	Delete
Nottoway Park \$125 / \$100 \$80 / \$65 \$130 / NC NC / NC	Lee District Picnic Area 1	\$65 / \$40	/	Delete	Delete
Riverbend Patio Area 1 \$85 / \$70 / Delete Delete	Lee District Picnic Area 2	\$65 / \$40	/	Delete	Delete
Rutherford Park \$75 / \$50 / Delete Delete Stratton Woods Park \$55 / \$40 / Delete Delete Picnic Shelters / \$100 / NC NC / NC Annandale Community Park \$80 / \$60 / \$100 / NC NC / NC Arrowbrook Park \$125 / \$100 / \$130 / \$105 NC / NC Braddock Park \$75 / \$60 / \$80 / NC NC / NC Brookfield Park \$100 / \$80 / \$110 / NC NC / NC Burke Lake Park - Shelters A, B, C \$350 / \$250 \$230 / \$165 \$365 / \$260 NC / NC Burke Lake Park Shelter D \$80 (2-hour rental) \$90 (2-hour rental) Clemyjontri Park Shelter \$170 \$125 \$175 \$130 Clemyjontri Park Canopy A/B \$120 \$95 \$130 \$110 Clemyjontri Park Canopy A/B (2HR Rental – Memorial - Labor Day) \$80 \$90 Real All All All All All All All All All A	Nottoway Park	\$125 / \$100	\$80 / \$65	\$130 / NC	NC / NC
Stratton Woods Park \$55 / \$40 / Delete Delete	Riverbend Patio Area 1	\$85 / \$70	/	Delete	Delete
Picnic Shelters \$80 / \$60 / \$100 / NC NC / NC Arrowbrook Park \$125 / \$100 / \$130 / \$105 NC / NC Braddock Park \$75 / \$60 / \$80 / NC NC / NC Brookfield Park \$100 / \$80 / \$110 / NC NC / NC Burke Lake Park - Shelters A, B, C \$350 / \$250 \$230 / \$165 \$365 / \$260 NC / NC Burke Lake Park Shelter D \$80 (2-hour rental) \$90 (2-hour rental) Clemyjontri Park Shelter \$170 \$125 \$175 \$130 Clemyjontri Park Canopy A/B \$120 \$95 \$130 \$110 Clemyjontri Park Canopy A/B (2HR Rental – Memorial - Labor Day) \$80 \$90 \$80 / NC NC / NC Dupell Park \$75 / \$60 / \$80 / NC NC / NC Eakin Mantua Shelter (NEW 2019) \$80 / \$50 / NC / NC NC / NC Frying Pan Park \$335 / \$225 \$225 / \$170 \$340 / \$230 \$230 / NC	Rutherford Park	\$75 / \$50	/	Delete	Delete
Annandale Community Park \$80 / \$60 / \$100 / NC NC / NC Arrowbrook Park \$125 / \$100 / \$130 / \$105 NC / NC Braddock Park \$75 / \$60 / \$80 / NC NC / NC Brookfield Park \$100 / \$80 / \$110 / NC NC / NC Burke Lake Park - Shelters A, B, C \$350 / \$250 \$230 / \$165 \$365 / \$260 NC / NC Burke Lake Park Shelter D \$80 (2-hour rental) \$90 (2-hour rental) Clemyjontri Park Shelter \$170 \$125 \$175 \$130 Clemyjontri Park Canopy A/B \$120 \$95 \$130 \$110 Clemyjontri Park Canopy A/B (2HR Rental – Memorial - Labor Day) \$80 \$90 \$90 Dupell Park \$75 / \$60 / \$80 / NC NC / NC Eakin Mantua Shelter (NEW 2019) \$80 / \$50 / NC / NC NC / NC Frying Pan Park \$335 / \$225 \$225 / \$170 \$340 / \$230 \$230 / NC	Stratton Woods Park	\$55 / \$40	/	Delete	Delete
Arrowbrook Park \$125 / \$100 / \$130 / \$105 NC / NC Braddock Park \$75 / \$60 / \$80 / NC NC / NC Brookfield Park \$100 / \$80 / \$110 / NC NC / NC Burke Lake Park - Shelters A, B, C \$350 / \$250 \$230 / \$165 \$365 / \$260 NC / NC Burke Lake Park Shelter D \$80 (2-hour rental) \$90 (2-hour rental) Clemyjontri Park Shelter \$170 \$125 \$175 \$130 Clemyjontri Park Canopy A/B \$120 \$95 \$130 \$110 Clemyjontri Park Canopy A/B (2HR Rental - Memorial - Labor Day) Dupell Park \$75 / \$60 / \$80 / NC NC NC / NC Eakin Mantua Shelter (NEW 2019) \$80 / \$50 / NC / NC Frying Pan Park \$340 / \$230 \$230 / NC	Picnic Shelters				
Braddock Park \$75 / \$60 / \$80 / NC NC / NC Brookfield Park \$100 / \$80 / \$110 / NC NC / NC Burke Lake Park - Shelters A, B, C \$350 / \$250 \$230 / \$165 \$365 / \$260 NC / NC Burke Lake Park Shelter D \$80 (2-hour rental) \$90 (2-hour rental) Clemyjontri Park Shelter \$170 \$125 \$175 \$130 Clemyjontri Park Canopy A/B \$120 \$95 \$130 \$110 Clemyjontri Park Canopy A/B (2HR Rental - Memorial - Labor Day) \$80 \$90 \$90 Dupell Park \$75 / \$60 / \$80 / NC NC / NC Eakin Mantua Shelter (NEW 2019) \$80 / \$50 / NC / NC NC / NC Frying Pan Park \$335 / \$225 \$225 / \$170 \$340 / \$230 \$230 / NC	Annandale Community Park	\$80 / \$60	/	\$100 / NC	NC / NC
Brookfield Park \$100 / \$80 / \$110 / NC NC / NC Burke Lake Park - Shelters A, B, C \$350 / \$250 \$230 / \$165 \$365 / \$260 NC / NC Burke Lake Park Shelter D \$80 (2-hour rental) \$90 (2-hour rental) Clemyjontri Park Shelter \$170 \$125 \$175 \$130 Clemyjontri Park Canopy A/B \$120 \$95 \$130 \$110 Clemyjontri Park Canopy A/B (2HR Rental – Memorial - Labor Day) \$80 \$90 \$80 / NC NC / NC Dupell Park \$75 / \$60 / \$80 / NC NC / NC Eakin Mantua Shelter (NEW 2019) \$80 / \$50 / NC / NC NC / NC Frying Pan Park \$335 / \$225 \$225 / \$170 \$340 / \$230 \$230 / NC	Arrowbrook Park	\$125 / \$100	/	\$130 / \$105	NC / NC
Burke Lake Park - Shelters A, B, C \$350 / \$250 \$230 / \$165 \$365 / \$260 NC / NC Burke Lake Park Shelter D \$80 (2-hour rental) \$90 (2-hour rental) Clemyjontri Park Shelter \$170 \$125 \$175 \$130 Clemyjontri Park Canopy A/B \$120 \$95 \$130 \$110 Clemyjontri Park Canopy A/B (2HR Rental – Memorial - Labor Day) \$80 \$90 \$90 Dupell Park \$75 / \$60 / \$80 / NC NC / NC Eakin Mantua Shelter (NEW 2019) \$80 / \$50 / NC / NC NC / NC Frying Pan Park \$335 / \$225 \$225 / \$170 \$340 / \$230 \$230 / NC	Braddock Park	\$75 / \$60	/	\$80 / NC	NC / NC
Burke Lake Park Shelter D \$80 (2-hour rental) \$90 (2-hour rental) Clemyjontri Park Shelter \$170 \$125 \$175 \$130 Clemyjontri Park Canopy A/B \$120 \$95 \$130 \$110 Clemyjontri Park Canopy A/B (2HR Rental – Memorial - Labor Day) \$80 \$90 \$990 Dupell Park \$75 / \$60 / \$80 / NC NC / NC Eakin Mantua Shelter (NEW 2019) \$80 / \$50 / NC / NC NC / NC Frying Pan Park \$335 / \$225 \$225 / \$170 \$340 / \$230 \$230 / NC	Brookfield Park	\$100 / \$80	/	\$110 / NC	NC / NC
Clemyjontri Park Shelter \$170 \$125 \$175 \$130 Clemyjontri Park Canopy A/B \$120 \$95 \$130 \$110 Clemyjontri Park Canopy A/B (2HR Rental – Memorial - Labor Day) \$80 \$90 \$90 Dupell Park \$75 / \$60 / \$80 / NC NC / NC Eakin Mantua Shelter (NEW 2019) \$80 / \$50 / NC / NC NC / NC Frying Pan Park \$335 / \$225 \$225 / \$170 \$340 / \$230 \$230 / NC	Burke Lake Park - Shelters A, B, C	\$350 / \$250	\$230 / \$165	\$365 / \$260	NC / NC
Clemyjontri Park Canopy A/B \$120 \$95 \$130 \$110 Clemyjontri Park Canopy A/B (2HR Rental – Memorial - Labor Day) \$80 \$90 \$90 \$100	Burke Lake Park Shelter D	\$80 (2-hour rental)		\$90 (2-hour rental)	
Clemyjontri Park Canopy A/B (2HR Rental – Memorial - Labor Day) \$80 \$90 Dupell Park \$75 / \$60 / \$80 / NC NC / NC Eakin Mantua Shelter (NEW 2019) \$80 / \$50 / NC / NC NC / NC Frying Pan Park \$335 / \$225 \$225 / \$170 \$340 / \$230 \$230 / NC	Clemyjontri Park Shelter	\$170	\$125	\$175	\$130
Rental – Memorial - Labor Day) \$80 \$90 Dupell Park \$75 / \$60 / \$80 / NC NC / NC Eakin Mantua Shelter (NEW 2019) \$80 / \$50 / NC / NC NC / NC Frying Pan Park \$335 / \$225 \$225 / \$170 \$340 / \$230 \$230 / NC	Clemyjontri Park Canopy A/B	\$120	\$95	\$130	\$110
Eakin Mantua Shelter (NEW 2019) \$80 / \$50 / NC / NC NC / NC Frying Pan Park \$335 / \$225 \$225 / \$170 \$340 / \$230 \$230 / NC		\$80		\$90	
Frying Pan Park \$335 / \$225 \$225 / \$170 \$340 / \$230 \$230 / NC	Dupell Park	\$75 / \$60	/	\$80 / NC	
	Eakin Mantua Shelter (NEW 2019)	\$80 / \$50	/	NC / NC	NC / NC
Great Falls Grange \$85 / \$70 \$55 / \$40 NC / NC Delete	Frying Pan Park	\$335 / \$225	\$225 / \$170	\$340 / \$230	\$230 / NC
	Great Falls Grange	\$85 / \$70	\$55 / \$40	NC / NC	Delete

Huntley Meadows - Outdoor Classroom Shelter	\$85 / \$70	\$55 / \$40	\$90 / NC	\$60 / NC
Jefferson Manor Park	\$85 / \$70	/	\$95 / NC	/
Lake Accotink Park (Small)	\$110 / \$85	\$65 / \$50	\$120 / NC	Delete / NC
Lake Accotink Park (Large Shelter)	\$335 / \$225	\$215 / \$150	\$345 / NC	Delete / NC
Lake Accotink Park (McLaren/Sargent Shelter)	\$350 / \$250	\$230 / \$165	\$360 / NC	Delete / NC
Lake Fairfax Park - Shelters H & I	\$140 / \$115	/ \$90	\$150 / \$120	/ NC
Lake Fairfax Park - Shelters J & K	\$190 / \$140	/ \$100	\$200 / \$150	/ NC
Laurel Hill Central Green Shelter A (NEW 2020)	/	/	\$335 / \$225	NA / NA
Laurel Hill Central Green Shelter B, C (NEW 2020)	/	/	\$250 / \$150	NA / NA
Lee District Carousel Shelter	\$125 / \$100	\$80 / \$65	\$150 / NC	\$100 / NC
Lee District Carousel Shelter	\$80 (2 H	2 Hour Rental) \$90 (2 Hour Rental)		our Rental)
Lee District Party Shelter A	\$50 (2 Hour Rental)		\$80 (2 Hour Rental)	
Lee District Party Shelter B	\$50 (2 Hour Rental)		\$80 (2 Hour Rental)	
Mason District Park Shelter 1	\$150 / \$125	\$100 / \$80	\$155 / NC	Delete
Mason District Park Shelter 2	\$100 / \$80	/	\$105 / NC	/
McLean Central Park Gazebo	\$100 / \$80	/	\$105 / NC	/
Nottoway Park Shelter 1	\$150 / \$125	\$105 / \$85	\$160 / \$130	Delete
Nottoway Park Shelter 2	\$85 / \$70	\$55 / \$40	NC / NC	Delete
Riverbend Park Shelter A	\$185 / \$135	\$110 / \$85	NC / NC	Delete
Roundtree Park	\$100 / \$75	/	\$105 / NC	/
Sully Highlands Park	\$165 / \$120	/	NC / \$100	/

N/A denotes a fee that is not available for the time slot indicated.

NC denotes time slots in which no change is proposed to the current fee.

2. <u>Volleyball court rentals fees</u>. Staff proposes the following adjustments to volleyball court rental fees, last adjusted in FY 2018.

Volleyball Court Rentals, Sand Courts – Burke Lake, Lake Accotink, Lee District, Nottoway and Stratton Woods Parks

Hourly rental fee with paid picnic reservation \$20 \$25
Hourly rental fee without paid picnic reservation \$25 \$30

3. <u>Amphitheater rental fees</u>. Staff proposes the following adjustments to Lee District and Mason District amphitheater rental fees, which have not been adjusted since FY 2006. Amphitheater rental fees at other locations were adjusted in FY 2017.

Amphitheater Rental – Lee District and Mason District Parks

CURRENT

PROPOSED

Prime / Non-Prime*
Hourly rate (4-hour minimum) \$ 25 / \$ 20

Prime / Non-Prime* \$ 30 / \$ 25

*Prime rates apply Friday, Saturday, Sunday and holidays.

Business Activities License Fees

Current Situation

- Business Activity License permits are currently issued with a payment of \$50 or 15% of gross revenues, whichever amount is greater.
- The minimum fee of \$50 is collected at time of permit application. Staff recommends increasing the minimum fee for a Business Activity License.
- Staff does not recommend adjusting the percent of the balance due in order to stay in line with industry standards.

Proposed Business Activities License Fee Adjustments

1. <u>Business Activity License minimum fee</u>. Staff recommends the following fee adjustment for Business Activity License permits. This fee has remained unchanged since 1997.

Business Activity License Fees – Minimum Fee

CURRENT PROPOSED

Business Activity License Fee – Minimum Fee \$50 \$75

Athletic Field Rental Fees

Current Situation

- At the conclusion of each Fiscal Year an evaluation is conducted on the fees charged for use of athletic fields. Usage data and fee comparisons with other jurisdictions are used to determine if fees should be adjusted.
- The grass field rental fee was established in FY 2008 at \$40/hour. It was adjusted in FY 2015 to \$45 an hour.
- Other jurisdictions have many different options for use of fields including daily fees, per team fees, or fees based on number of participants. There were only a few close jurisdictions charging rental fees like the Park Authority's hourly rate structure. The proposed fees are adjusted for the increased demand for our grass fields.
- Staff proposes to increase the grass field fee to \$50/hour.
- Staff recommends maintaining current synthetic field rental fees to remain competitive with surrounding jurisdictions.

Proposed Athletic Field Rental Fee Adjustments

1. <u>Field Rental Fee:</u> Staff proposes the following change to athletic field rental fees:

Athletic Field Rental

CURRENT PROPOSED

Grass field rental, per hour \$45 \$50

Frying Pan Farm Park Visitor Center Auditorium Rental

Current Situation

- Demand for rental of the Frying Pan Visitor Center auditorium is highest on Saturdays. Pricing reflects demand with peak rates in effect for Saturday rentals.
 In CY 2018, there were 67 4-hour Saturday rentals of the Frying Pan Visitor Center auditorium, and a combined 67 rentals for Friday and Sunday.
- Pricing is structured so that customers seeking a lower cost weekend rental option can rent the auditorium on Fridays or Sundays.
- Saturday auditorium rental fees were last adjusted in FY 2016 when the rental rate for a base 4-hour rental increased from \$380 to \$480.

Proposed Frying Pan Farm Park Visitor Center Auditorium Rental Fee Adjustments

1. <u>Visitor Center Auditorium Rental – weekend fees</u>. Staff proposes the following adjustments to the weekend fees for private auditorium rentals, which were last adjusted in FY 2016. Monday-Thursday rates remain unchanged.

Frying Pan Farm Park Visitor Center Auditorium – Friday, Sunday and Saturday Rental Fees

Visitor Center Rental Saturday	4-hour rental Extra hour	CURRENT \$ 480 \$ 120	PROPOSED \$ 600 \$ 150
Visitor Center Rental Friday and Sunday	4-hour rental	\$ 380	\$ 480
	Extra Hour	\$ 95	\$120

Group Campfire Rentals

Current Situation

- Over the past few years, staff received multiple requests at Ellanor C. Lawrence Park to rent the campfire ring for private parties and events.
- Several parks are well-suited to establish this new rental service, including Ellanor C. Lawrence, Burke Lake, Lake Accotink and Lake Fairfax.

Proposed Campfire Rental Fees

1. <u>Group campfire rental – Burke Lake, Ellanor C. Lawrence, Lake Accotink and Lake Fairfax Parks</u>. Staff proposes new campfire rental rates at selected parks as follows.

Group Campfire Rental* – Burke Lake, Ellanor C. Lawrence, Lake Accotink and Lake Fairfax Parks

	CURRENT	PROPOSED
Base 2 hours		\$ 128
Extra hour		\$ 63
+D : ()		

^{*}Designated areas only.



Schedule of Rates, Fees & Other Charges









Effective April 1, 2019

Alcoholic Beverage Permit	
Amphitheater Rental	
Athletic Field Rental	
Batting Cage Fees	17
Boat Launch	17
Business Activities License Fees	35
Camping	19
Canoe & Kayak Rentals	18
Carousel Rides	19
Clemyjontri Park	
Commercial Photography Fees	
Commercial Use of Park Lands	
Entrance Fees – Burke Lake	
Event Staging Area Rental Fee – Burke Lake	
For Profit/Commercial Group Admission – Burke Lake, Lake Accotink, Lake Fairfax	
Frying Pan Park Equestrian Center and Visitor Center	31
Garden Plots	
Golf Course Fees	
Frequent Player Passes	3
Greens Fees	
Laurel Hill Golf Club	
Miscellaneous Golf Fees	
Green Spring Gardens Room Rental Fees	
Group Admission Fees – Nature Centers, Historic Sites, Frying Pan & Green Spring	33
Group Walk/Run Trail Use Fees	
Historic Huntley Facility Rental	
Historic Properties Rental Rates	
Martin Luther King Pool	
Miniature Golf	
Mobile Food Vending Fees	
Nature Center Room Rental	
Outdoor Multi-Purpose Area Rental – Lake Fairfax Park	
Park Use Permits	
Pedal Boat Rentals.	
Picnic Area & Picnic Shelter Reservations.	
Platform Tennis Rental	
Private Group Food Vendor Permit Fee	
RECenter Fees	23
Discount Fast Pass	7
Facility Rental Rates.	
Field House Rental	
General Admissions.	
Ice Skating Fees.	
Indoor Swimming Pool Base Rates	
Leisure Fitness Passes	7
Our Special Harbor Sprayground.	
Playroom Drop-In	
Room Rental Fees – General Schedule of Rates.	
Racquetball/Handball/Walleyball and Squash Court Rentals	
Riverbend Park	
Rowboat Rentals	
Skate Park Rental Fees	
Special Event Reservation Fees	
Sully Visitor Center	
Tennis Court Reservations.	
Tour Boat Rides	
Train Ride – Burke Lake	
Turner Farm Observatory & Classroom Rental Fees	
Volleyball Court Rental	2/
Water Mine Family Swimmin' Hole	28

Greens Fees

Burke Lake, Jefferson, Oak Marr, Pinecrest, Greendale, Twin Lakes

In-Season Greens Fees

	We	ekday	Weekend	
<u>Course</u>	9 Holes	18 Holes	9 Holes	18 Holes
Burke Lake	\$ 17	\$ 22	\$ 20	\$ 27
Jefferson	\$ 20		\$ 25	
Oak Marr	\$ 17		\$ 20	
Pinecrest	\$ 20		\$ 23	
Greendale	\$ 22	\$ 31	\$ 28	\$ 40
Twin Lakes-Lakes & Oaks Courses	\$ 27	\$ 41	\$ 34	\$ 53

In-season: April - October

Weekday Rates: Monday – Friday Weekend Rates: Saturday, Sunday and Holidays

Off-Season Greens Fees

	We	ekday	Weekend	
Course	9 Holes	18 Holes	9 Holes	18 Holes
Burke Lake	\$ 17	\$ 22	\$ 17	\$ 22
Jefferson	\$ 18		\$ 18	
Oak Marr	\$ 17		\$ 17	
Pinecrest	\$ 18		\$ 18	
Greendale	\$ 21	\$ 30	\$ 22	\$ 32
Twin Lakes-Lakes & Oaks Courses	\$ 23	\$ 35	\$ 28	\$ 42

Off-season: November - March

Weekday Rates: Monday – Friday Weekend Rates: Saturday, Sunday and Holidays

Pleasant Valley Golfer's Club at Richard Jones Park is managed independently from the other FCPA courses by a lessee. For fee information call, (703) 222-7900.



Frequent Player Pass Rates

Burke Lake Jefferson Oak Marr Pinecrest Greendale Twin Lakes

Conditions

- 1. Discount passes are available for purchases of 5, 10 or 15 greens fees.
- 2. Passes expire 24 months from date of sale.
- 3. Multi-round junior and senior discounts are also offered for non-prime time play.
- 4. These discounts do not apply to Pleasant Valley Golfers Club.

Percent Discount off Green Fees

5% - 5 Round Pass

10% - 10 Round Pass

15% - 15 Round Pass

35% - Junior/Senior Pass (Non-Prime Time)¹

¹Senior discount applies to those aged 65 or older. Junior discount applies to age 17 and under.

Laurel Hill Golf Club				
Greens Fees – 18 Holes ¹				
Prime Season (April 1 – October 31)		Non-Prime Season (Nov 1 – March 31)		
Weekdays (Mon-Fri)	\$ 74	Weekdays (Mon-Fri)	\$ 64	
Weekdays, Twilight (start time varies)	\$ 64	Weekdays, Twilight (start time varies)	\$ 54	
Weekends and Holidays	\$ 99	Weekends and Holidays	\$ 79	
Weekends and Holidays, Twilight		Weekends and Holidays, Twilight		
(start time varies)	\$ 79	(start time varies)	\$ 69	

Greens Fees – 9 Holes¹

Prime Season (April 1 – October 31)

Weekdays (Mon-Fri), after 4 p.m. \$ 34 Weekends/Holidays, after 4 p.m. \$ 44

¹Greens fees include power cart or accessible power cart rental.

Weekday Multi-Round Golf Passes

Conditions

- 1. Junior and senior discount passes are available for purchases of 5, 10 or 15 weekday green fees at a time. Senior discount applies to those aged 65 or older.
- 2. Passes expire 24 months from date of sale.
- 3. Prime season multi-round discount: 35% off Prime Season, Weekdays (Monday-Thursday) greens fee. Use limited to weekdays throughout the year.
- 4. Non-prime season multi-round discount: 35% off Non-Prime Season, Weekdays (Monday-Thursday) greens fee. Use limited to weekdays in non-prime season only.

Annual Memberships

Full Golf Membership - Individual	\$ 5,000
Full Golf Membership - Spouse or Other Immediate Family Member	\$ 2,500
Weekday Golf Membership – Individual	\$ 3,000

Driving Range Fees Golf Practice Chipping Area

Small Bag \$ 7 Large Bag \$ 12

Facility Rentals

Conference Room (per hour) \$ 125

Banquet Room:	Banquet Room and Tower Grill:

Per Hour, 6 Hour Minimum\$300Per Hour, 6 Hour Minimum\$400Each Additional Hour\$300Each Additional Hour\$400

Miscellaneous Golf Fees

Power Cart Rentals

Greendale & Twin Lakes Golf Courses (per person)

Jefferson, Oak Marr & Pinecrest Golf Courses (per person)

9 Holes \$ 13* 9 Holes \$ 11* 2nd nine \$ 5* 2nd nine \$ 5*

Accessible Power Cart Rentals

 Burke Lake
 Jefferson, Oak Marr & Pinecrest
 Greendale & Twin Lakes

 9 holes
 \$ 11*
 9 holes
 \$ 13*

 18 holes
 \$ 19*
 18 holes
 \$ 18*

Group Use Scheduling Fee

All Golf Courses, except Laurel Hill Regular - \$10 per golfer <u>plus</u> Greens Fee Shotgun - \$10 per golfer <u>plus</u> Greens Fee

Driving Cage Fees

Pinecrest Golf Course Only
Small Bucket \$ 3

Large Bucket \$ 4

Driving Net Fees

Greendale Golf Course Only
Small Bucket \$ 1

Golf Simulator Rental Fees - Pinecrest Golf Course

1st hour \$ 50 Each additional hour \$ 30

*Item fee includes tax.

Miscellaneous Golf Fees (cont.)

Facility Rental

Twin Lakes Oaks Room

Weddings/Parties: \$400/hour, 6 hour minimum *Meetings*: \$225/hour, 3 hour minimum

Driving Range Fees

Burke Lake Golf Center & Oak Marr Golf Complex

Small Bucket	\$ 7
Medium Bucket	\$12
Large Bucket	\$16
Jumbo Bucket	\$19
Super Jumbo Bucket	\$22

Twin Lakes Golf Course

Small Bucket \$ 7 Large Bucket \$12

Golf Practice Area

Oak Marr Golf Complex Only

Per Use \$ 4

Indoor Range

Pinecrest Golf Course Only
Range Use (½ Hour) \$ 5

Shelter Rental (per hour) - Burke Lake Golf Center

Upper Level before 5 pm	\$120
Upper Level after 5 pm	\$250
Lower Level before 5 pm	\$150
Lower Level after 5 pm	\$290



General Admissions – All RECenters

Single Entry Admissions

Per Visit	Base Rate	Discount Rate ¹
Adult (non-seniors 19 and older)	\$12.50	\$10.00
Youth/Student (5-18 Years) ²	\$10.50	\$ 6.50
Child (0-4 years with adult or senior admission)	FREE	FREE
Senior ³	\$10.50	\$ 6.50
Family (1-2 adults and up to 4 children for a total of 5 related individuals)	\$39.00	\$25.00

Facility Group Rate

Groups of 12-50 with advance reservation and single payment receive 25% off daily admission rate Groups of 51 or more with advance reservation and a single payment receive 10% off daily admission rate

Chaperone Fee

Fee for a non-participating adult accompanying a fee paying youth/student: \$2.00

County Programs

\$7.00 per participant

Corporate Rates

Please call (703) 324-8516 for rate information.

All general admission fees include use of swimming pool, fitness room, locker rooms & gymnasium, where available.

Discount Fast Passes

(25 admissions, expires 24 months from date of sale)

Pass Type	Base Rate	Discount Rate ¹
Adult (non-seniors 19 and older)	\$250	\$175
Youth/Student (5-18 Years) ²	\$250	\$162
Senior ³	\$250	\$162
Fairfax County Employees ⁴		\$162

¹ Discount rate available with proof of County Residency.

Discount Fast Pass fees include use of swimming pool, fitness room, locker rooms, gymnasium, racquetball court rental & daily public ice skating session fees, where available

Leisure Fitness Passes

(Unlimited facility usage during term of pass)

	MON	THLY	6 MON	THS	12 MO	NTHS
	<u>Base</u>	Discount ¹	Base	Discount ¹	Base	Discount ¹
Single Adult	\$ 105	\$ 74	\$ 524	\$ 367	\$ 957	\$ 669
2 Person Adult	\$ 164	\$ 115	\$ 823	\$ 576	\$ 1,504	\$ 1,052
Child ⁴	\$ 27	\$ 19	\$ 130	\$ 91	\$ 237	\$ 166
Youth/Student ²	\$ 105	\$ 69	\$ 524	\$ 341	\$ 957	\$ 622
Senior Single ³	\$ 105	\$ 69	\$ 524	\$ 341	\$ 957	\$ 622
Sr. 2 Person ³	\$ 164	\$ 107	\$ 825	\$ 535	\$ 1,504	\$ 977
Sr./Non-Senior ³	\$ 164	\$ 111	\$ 825	\$ 556	\$ 1,504	\$ 1,015
Family	\$ 195	\$ 137	\$ 975	\$ 683	\$ 1,785	\$ 1,249

¹ Discount rate available with proof of County Residency

Leisure Fitness Pass fees include use of swimming pool, fitness room, locker rooms, gymnasium, racquetball court rental & daily public ice skating session fees, where available.

¹ Discount rates available with proof of County Residency

²Discount rate available for ages 19-24 with a valid high school, college or vocational school I.D. ³Age 65 or older.

²Discount rate available for ages 19-24 with a valid high school, college or vocational school I.D. ³Age 65 or older.

⁴County employee rate available to all Fairfax County and Fairfax County School employees and families.

²Discount rate available for ages 19-24 with a valid high school, college or vocational school I.D. ³Age 65 or older.

⁴ Must be purchased in conjunction with a pass in one of the other categories.



Indoor Swimming Pool Base Rates (per hour) All RECenters				
Swimming Lanes	25 Yard Pools -	\$ 26.52		
Swimming Lanes	50 Meter Pools -	\$ 53.98		
Diving Wells	25 Yard Pools -	\$ 99.00		
	50 Meter Pools -	\$123.46		
Entire Pool	25 Yard Pools -	\$ 288.48		
	50 Meter Pools -	\$ 496.57		
	Leisure Pool (Cub Run)	\$ 496.00		
For multi-use and long term pool rental agreements, please call the Aquatics Pool Contracts Coordinator at (703)324-8587 for rate information.				

Room Size	
Less than 300 square feet	\$ 40
300 - 600 square feet	\$ 50
601 - 1,000 square feet	\$ 55
1,001 - 1,500 square feet	\$ 65
1,501 - 2,000 square feet	\$ 80
More than 2,000 square feet	\$ 100

This fee is applied in addition to regular room rental fees for rentals that occur outside standard operating hours.



	Facility Rental Rates				
	Audrey Moore RECenter				
	Square		Security		
<u>Facility</u>	<u>Footage</u>	Hourly Fee	<u>Deposit</u>		
Entire Facility ¹		\$ 1,140	\$ 300		
Club Room # 1	930	\$ 55	\$ 50		
Club Room # 2	760	\$ 55	\$ 50		
Club Room 1 and 2	1,690	\$ 80	\$ 100		
Club Room # 3	360	\$ 50	\$ 50		
Club Room #4	1,200	\$ 65	\$ 50		
Senior Center Lobby	610	\$ 55	\$ 50		
Senior Center #1	530	\$ 50	\$ 50		
Senior Center #2	670	\$ 55	\$ 50		
Senior Center 1 and 2	1,200	\$ 65	\$ 100		
Dance Studio	1,650	\$ 80	\$ 150		
Full Gymnasium – Prime Time	10,000	\$ 110	\$ 250		
1/2 Gym – Prime Time	5,000	\$ 65	\$ 250		
Full Gymnasium – Non-Prime Time ²	10,000	\$ 55	\$ 250		
1/2 Gym – Non-Prime Time ²	5,000	\$ 33	\$ 250		
Outdoor Classroom		\$ 100	\$ 50		
Swimming Pool Please see l	Indoor Swimmi	ing Pool Rates (Page 8)			
For After-Hou	For After-Hours Supplemental Room Rental Fee see page 8				
¹ Non-profit organizati	ons will receive a 2	20 percent discount on RECente	r rental fees.		
² Non-Prime Time i	s Monday-Friday o	opening until 5:00 p.m., Septem	ber-May.		

Effective April 1, 2019



Facility Rental Rates (cont.)

Cub Run RECenter

	Square		Security
<u>Facility</u>	<u>Footage</u>	Hourly Fee	<u>Deposit</u>
Entire Facility ¹		\$ 975	\$ 300
Club Room 1	1,700	\$ 80	\$ 50
Club Room 2 or 3 (half room)	1,500 ea.	\$ 65	\$ 50
Club Room 2 and 3	3,000	\$ 100	\$ 50
Party Room	270	\$ 40	\$ 50
Conference Room	180	\$ 40	\$ 50
Swimming Pool	Please see Indoor Swimr	ning Pool Rates (F	Page 8)

For After-Hours Supplemental Room Rental Fee see page 8

George Washington RECenter

	Square		Security
	<u>Footage</u>	Hourly Fee	<u>Deposit</u>
Entire Facility ¹		\$ 300	\$ 300
Activity Room	380	\$ 50	
Swimming Pool	Please see In	door Swimming Pool Ra	ites (Page 8)

For After-Hours Supplemental Room Rental Fee see page 8

¹ Non-profit organizations will receive a 20 percent discount on RECenter rental fees.

¹ Non-profit organizations will receive a 20 percent discount on RECenter rental fees.



Facility Rental Rates (cont.)				
Lee District RECenter				
Square Security				
<u>Facility</u>	Footage	<u>Hourly Fee</u> <u>Deposit</u>		
Entire Facility ¹		\$ 1,255 \$ 300		
Club Room # 1	893	\$ 55.00 \$ 50		
Club Room # 2	893	\$ 55.00 \$ 50		
Club Room # 3	1,066	\$ 65.00 \$ 50		
Club Room #4	472	\$ 50.00 \$ 50		
Overlook	2,500	\$ 100.00 \$ 150		
Dance Studio	2,280	\$ 100.00 \$ 150		
Playroom	400	\$ 50.00 \$ 50		
Full Gymnasium – Prime Time	20,240	\$ 220.00 \$ 250		
2/3 Gym – Prime Time	13,500	\$ 187.00 \$ 250		
1/2 Gym – Prime Time	10,120	\$ 132.00 \$ 250		
1/3 Gym – Prime Time		\$ 82.50 \$ 250		
Full Gymnasium – Non-Prime Time ²	20,240	\$ 110.00 \$ 250		
2/3 Gym – Non-Prime Time ²	13,500	\$ 93.50 \$ 250		
1/2 Gym – Non-Prime Time ²	10,120	\$ 66.00 \$ 250		
1/3 Gym – Non-Prime Time ²		\$ 41.25 \$ 250		
Outdoor Classroom		\$ 100.00 \$ 50		
Swimming Pool		Please see Indoor Swimming Pool Rates (Page 8)		
For After-Hou	rs Suppleme	ental Room Rental Fee see page 8		
¹ Non-profit organizatio	ons will receive	a 20 percent discount on RECenter rental fees.		
² Non Prima Tima is	Mondov Erida	ay opening until 5:00 n m. September May		

 $^{^2\}mbox{Non-Prime}$ Time is Monday-Friday opening until 5:00 p.m., September-May.



Facility Rental Rates (cont.)					
Mt. Vernon RECenter					
	Square		Security		
<u>Facility</u>	<u>Footage</u>	Hourly Fee	<u>Deposit</u>		
Entire Facility ¹		\$ 1,320	\$ 300		
Dance Room (Room 1)	912	\$ 55	\$ 50		
Club Room # 2	768	\$ 55	\$ 50		
Club Room # 3	432	\$ 50	\$ 50		
Club Room # 4	896	\$ 55	\$ 50		
Ice Arena		Please see Io	ce Skating (Page 15)		
Swimming Pool	P	lease see Indoor Swin	nming Pool Rates (Page 8)		

For After-Hours Supplemental Room Rental Fee see page 8

Oak Marr RECenter

	Square		Security
<u>Facility</u>	<u>Footage</u>	Hourly Fee	<u>Deposit</u>
Entire Facility ¹		\$ 1,065	\$ 300
<u>Upstairs</u> :			
Exercise Room 1	1,138	\$ 65	\$ 50
Arts & Crafts Room	547	\$ 50	\$ 50
Child Care Room	715	\$ 55	\$ 50
<u>Downstairs</u> :			
Exercise Room 2	1,358	\$ 65	\$ 50
Exercise Room 3	1,285	\$ 65	\$ 50
Multipurpose Room	1,200	\$ 65	\$ 50
Aquatic Classroom	470	\$ 50	\$ 50
Swimming Pool	P	lease see Indoor Swim	ming Pool Rates (Page 8)
Sundeck Rental:			
2-hour minimum		\$ 200	
Each additional hour		\$ 100	
Mini-Golf Canopy Rental:			
Per hour		\$ 50	

For After-Hours Supplemental Room Rental Fee see page 8

¹ Non-profit organizations will receive a 20 percent discount on RECenter rental fees.

¹ Non-profit organizations will receive a 20 percent discount on RECenter rental fees.



Facility Rental Rates (cont.)					
Providence RECenter					
Square Security					
<u>Facility</u>	<u>Footage</u>	Hourly Fee	<u>Deposit</u>		
Entire Facility ¹		\$ 945	\$ 300		
Club Room #1	2,284	\$ 100	\$ 200		
Club Room #2	1,412	\$ 65	\$ 50		
Club Room #3	420	\$ 50	\$ 50		
Club Room #4	1,315	\$ 65	\$ 50		
Dance Studio	2,275	\$ 100	\$ 150		
Swimming Pool Please see Indoor Swimming Pool Rates (Page 8)					

For After-Hours Supplemental Room Rental Fee see page 8

South Run RECenter

	Square		Security
<u>Facility</u>	<u>Footage</u>	Hourly Fee	<u>Deposit</u>
Entire Facility ¹		\$ 620	\$ 300
Club Room # 1	460	\$ 50	\$ 50
Club Room # 2	480	\$ 50	\$ 50
Club Room # 3	484	\$ 50	\$ 50
Club Room # 4 (Vestibule)	360	\$ 50	\$ 50

Please see Indoor Swimming Pool Rates (Page 8)

Swimming Pool

¹ Non-profit organizations will receive a 20 percent discount on RECenter rental fees.

For After-Hours Supplemental Room Rental Fee see page 8

¹ Non-profit organizations will receive a 20 percent discount on RECenter rental fees.



Facility Rental Rates (cont.)					
Spring Hill RECenter					
Square Security					
<u>Facility</u>	<u>Footage</u>	Hourly Fee	<u>Deposit</u>		
Entire Facility ¹		\$ 1,185	\$ 300		
<u>Upstairs</u> :					
Preschool	487	\$ 50	\$ 50		
SACC Room	491	\$ 50	\$ 50		
Multipurpose Room 1	1,362	\$ 65	\$ 50		
Fitness Room 1	685	\$ 55	\$ 50		
Fitness Room 2	1,388	\$ 65	\$ 50		
<u>Downstairs</u> :					
Multipurpose Room 2	1,475	\$ 65	\$ 50		
Multipurpose Room 3	854	\$ 55	\$ 50		
Multipurpose Room 4	996	\$ 55	\$ 50		
Multipurpose Room 5	614	\$ 55	\$ 50		
Fitness Room 3	1,345	\$ 65	\$ 50		
Fitness Room 4	1,345	\$ 65	\$ 50		
Full Gymnasium – Prime Time	15,000	\$ 165	\$ 250		
1/2Gym – Prime Time	7,500	\$ 99	\$ 250		
Full Gymnasium – Non-Prime Time ²	15,000	\$ 82.50	\$ 250		
1/2Gym – Non-Prime Time ²	7,500	\$ 49.50	\$ 250		
Swimming Pool	I	Please see Indoor Swim	ming Pool Rates (Page 8)		
For After-Hou		l Room Rental Fee see			
¹ Non-profit organizati	ons will receive a 20	percent discount on RECent	er rental fees.		
² Non-p	rime time: Mon-Fri,	opening – 5 PM, Sept-May.			

Field House Rent	al – Full Field House		
(At South Run RECenter Only)			
In Season, Per Hour	\$ 140		
Off Season, Per Hour	\$ 110		
Security Deposit	\$ 300		
Note: One-half of fee forfeited if event is cancelled within 30 days of scheduled date.			



Racquetball/Handball/Wallyball Court Rentals

Lee District RECenter
Providence RECenter
Spring Hill RECenter
Audrey Moore RECenter

Squash Court Rentals

Audrey Moore RECenter Only

General Admission Users:

Hourly Court Rental Fee \$ 6.00 10 Hour Pass \$35.00

General Admission fee must be paid in addition to court fee.

Court rental fee included with valid Leisure Fitness Pass, Discount Fast Pass or promotional pass.

Court Rental Fee will be waived for Wallyball groups of six (6) or more.

Playroom Drop-In

Lee District RECenter

First Child & Chaperone Fee \$5.00 \$6.00 Each Additional Child \$3.00 \$4.00

¹Rates apply Saturdays, Sundays and holidays. Leisure Fitness Pass or Discount Fast Pass valid for chaperone admission.

Our Special Harbor Sprayground

Lee District Park

For Profit/Commercial Group Admission, Per Person

County Resident \$5 Non-County Resident \$10

Conditions:

- 1. Groups of 12 or more will be required to coordinate their use of the spray park in advance with the Manager of the Lee District RECenter and will be required to submit their payment for group use to the Lee District RECenter.
- 2. Groups of 12 or more that are not scheduled to use the spray park in advance may be denied access to the facility if they show up unannounced.



Ice Skating

(Mt. Vernon RECenter Only)

Public Skating Sessions - Daily

Children (0-4 years)	FREE
Adults (non-seniors 19 and older)	\$ 7.00
Youth/Student (5-18 years) ¹	\$ 5.50
Seniors ²	\$ 5.50
Family (1-2 adults and up to 4 children for a total of 5 related ind	lividuals)\$ 22.00

Public Skating Sessions - Discount Book

Discount book expires 12 months from date of sale.

Adults (non-seniors 19 and older)	\$ 62.70
Youth/Student (5-18 years) ¹	\$ 52.40
Seniors ²	\$ 52.40

Special Sessions

Ice Dance, per session	\$12.00
Pick-Up Hockey, per session	\$12.00
Stick and Puck, per session	\$12.00
Power Skate, per session	\$ 9.00
Power Skate Pass, 10 visits	\$72.00

Facility Group Rate

25% discount (12 or more with reservations made 14 days in advance, payment made at time of use)

Freestyle Sessions

Freestyle Skating, per session	\$	8
Pre-Registered (20 visits, expires 12 months from date of sale)	\$ 1	25
Weekly Freestyle Pass	\$ 2	:04

Per Hour

10	e	21	kat	e I	K(n	tal

Individual	\$ 3.50*
Group Discount	\$ 3.00*
Skate Sharper	ning
24 Hour Service	\$ 8.00
Immediate Service	\$ 11.00
Ice Rink Ren	tal

\$ 318

For information regarding public skating session dates and times, please call Mt. Vernon RECenter at (703)768-3224

 $^{^{1}}$ Discount rate available for ages 19-24 with a valid high school, college or vocational school I.D. 2 Age 65 or older.

^{*}Item fee includes tax.

Amphitheater Rental

Burke Lake Park Ellanor C. Lawrence Park Lake Fairfax Park

Prime / Non-Prime¹

Hourly Rate (4 hour minimum required) \$ 20 / \$ 15

> Mason District Park Lee District Park

> > Prime / Non-Prime1

Hourly Rate (4 hour minimum required) \$ 25 / \$ 20

 I Prime rates apply Friday, Saturday, Sunday and holidays. Non-prime rates apply Monday – Thursday.

A multiple use discount for picnic shelters/areas and amphitheater rental is available – see page 20.

Batting Cage Fees

Braddock Park

2 Token \$ 5 5 Token \$ 10 12 Token \$ 20 1/2 Hour Rental \$ 24 One Hour Rental \$ 44 150 Pitches \$ 14

Boat Launch Fees

Lake Accotink Park & Lake Fairfax Park

Single Launch¹ \$ 5.00 \$ 40.00 Season Pass

Riverbend Park & Burke Lake Park

Single Launch¹ \$ 5.00 Season Pass \$ 40.00

¹ Seniors (age 65 or older) receive 35% discount Monday - Friday, excluding Holidays

Clemyjontri Park

For Profit/Commercial Group Admission, Per Person

County Resident \$5 Non-County Resident \$10

- Groups of 12 or more will be required to coordinate their use of the spray park in advance with the Manager of Clemyjontri Park and will be required to submit their payment for group use to the Clemyjontri Park.
- Groups of 12 or more that are not scheduled to use Clemyjontri Park in advance may be denied access to the facility if they show up unannounced.



Canoe & Kayak Rentals				
Lake Accotink Park	Burke Lake Pa	rk Lake Fairfax Park		
	<u>Weekdays</u>	Weekends/Holidays ²		
Lake Accotink Park				
Hourly Canoe Rental ¹	\$ 7.00*	\$ 8.00*		
Hourly Kayak Rental ¹	\$ 7.00*	\$ 8.00*		
Hourly 2-Person Kayak Rental ¹	\$ 10.00*	\$ 11.00*		
Burke Lake Park				
Half-Day Canoe Rental ¹	\$ 12.50*	\$ 13.50*		
Full-Day Canoe Rental ¹	\$ 18.00*	\$ 19.00*		
Half-Day Kayak Rental ¹	\$ 12.50*	\$ 13.50*		
Full-Day Kayak Rental ¹	\$ 18.00*	\$ 19.00*		
<u>Lake Fairfax Park</u>				
Hourly 2-Person Kayak Rental ¹	\$ 10.00*	\$ 11.00*		
Hourly Kayak Rental ¹	\$ 7.00*	\$ 8.00*		
¹ Seniors (age 65 or older) receive 35% discount Monday - Friday, excluding Holidays				
² Rates apply Saturdays, Sundays and Holidays.				
*Item fee includes tax.				

Camping

Campsite Rentals

Non-Electric Camp Sites – Burke Lake and Lake Fairfax

	<u>Mon - Thurs</u>	Weekends/Holidays ^{4,3}
Per night, per site ¹	\$ 28*	\$31*
Per night, per site (senior, County resident) 1,2	\$ 18*	\$19*
Per night, per site (senior, Non-County resident) 1,2	\$ 25*	\$28*

	With 20/30) AMP	With 20/30/50 AMP
		Weekends/	Weekends/
Electric Camp Sites – Lake Fairfax	Mon - Thurs	Holidays ^{4,5}	Mon - Thurs Holidays ^{4,5}
Per night, per site ¹	\$ 37*	\$41*	\$ 45* \$ 50*
Per night, per site (senior, County resident) 1,2	\$ 24*	\$ 26*	\$ 29* \$ 32*
Per night, per site (senior, Non-County resident) 1,	² \$ 33*	\$ 36*	\$ 40* \$ 44*

Group Camping³

		Weekends/
	Mon - Thurs	Holidays ^{4,5}
Lake Fairfax Park	\$140*	\$ 155*
Burke Lake Park	\$105*	\$ 115*
Additional Per Person, Per Night	\$ 7*	\$ 9*

Wilderness Camping

Burke Lake Park Lake Fairfax Park

Per person, per night \$ 3.00*

¹Limit of seven people per site

²Senior discounts apply to those aged 65 or older.

³See website for maximum occupancy limits in group camping areas.

⁴Weekend/Holiday rates apply weekends (Friday-Sunday), Memorial Day, July 4th and Labor Day.

⁵The following holidays require a minimum 3-night stay: Memorial Day, July 4th, Labor Day

*Item fee includes tax.

Carousel Ride Fees

Burke Lake, Clemyjontri Park, Frying Pan Farm, Lake Accotink, Lake Fairfax, Lee District

 $\frac{\text{Weekdays}}{\text{Per Person, Per Ride}} \frac{\text{Weekends/Holidays}^1}{\$ 2.00} \$ 3.00$

¹ Rates apply Saturdays, Sundays and Holidays.

After-Hour/Season Rental Fee (Per Hour)² \$ 100

²The after-hour/season hourly rental fee is applied in addition to the established per person ride fee for rentals occurring during non-operating hours/season.

Entrance Fees

Burke Lake Park

	Non-County	County
	Resident	Resident ²
Passenger Vehicles & Vans	\$ 10.00	FREE
Motorcycles	\$ 5.00	FREE
Buses	\$ 40.00	FREE

Non-County fees are charged on weekends and Holidays April through late October Discount rate available with proof of County Residency

Event Staging Area Rental Fee

Burke Lake Park

4 hour rental \$50

For Profit/Commercial Group Admission

Burke Lake Park Lake Accotink Park Lake Fairfax Park

Per Person Sounty Non-County \$ 10

Conditions:

- 1. For Profit/Commercial groups of 12 or more will be required to coordinate their use of the park in advance with the park manager and will be required to submit their payment on the day of their visit.
- 2. For Profit/Commercial groups of 12 or more that are not scheduled to use the park in advance may be denied access to the park if they arrive unannounced.
- 3. Not applicable to groups with a paid facility reservation rental.

Tour Boat Rides

Burke Lake Park Lake Accotink Park Lake Fairfax Park

WeekdaysWeekends/Holidays¹Per Person, Per Ride\$ 3.00\$ 4.002 years and youngerFREEFREE

¹ Rates apply Saturdays, Sundays and Holidays.



Martin Luther King Pool

Group Admission (12 people or more), Per Person \$3.00

Conditions:

- 1. Groups of 12 or more will be required to coordinate their use of the pool in advance with the aquatics manager at Mt. Vernon RECenter and will be required to submit their payment for group use to Mt. Vernon RECenter.
- 2. Groups of 12 or more that are not scheduled to use the pool in advance may be denied access to the pool if they arrive unannounced.

Miniature Golf

Burke Lake Park, Oak Marr RECenter and Jefferson District Park

	<u>Weekdays</u>	Weekends/Holidays
Adults	\$ 7.00	\$ 8.00
Juniors/Seniors ¹	\$ 6.00	\$ 7.00
Group Rate-Adults	\$ 6.00	\$ 7.00
Group Rate-Juniors/Seniors ¹	\$ 5.00	\$ 6.00
Private Rental	\$100 -	Greens Fees

Lake Accotink Park

	<u>Weekdays</u>	Weekends/Holidays
Adults	\$ 4.00	\$ 5.00
Juniors/Seniors ¹	\$ 3.00	\$ 4.00
Second 9-holes	\$ 3.00	\$ 3.00
Group Rate-Adults	\$ 3.00	\$ 4.00
Group Rate-Juniors/Seniors ¹	\$ 2.00	\$ 3.00
Private Rental	\$65 + G	breens Fees

¹Senior discounts apply to those aged 65 or older and junior discounts to those 12 and under.

Outdoor Multi-Purpose Area Rental – Lake Fairfax Park

Outdoor Multi-Purpose Areas A, B

Hourly Rental Fee, per field \$30

Pedal Boat Rentals				
Lake Accotink Park Lake Fairfax Park				
Half-hour Rental Fee	1onday-Friday \$ 6.00 ¹ *	Weekends/Holidays \$ 7.00*		
Hourly Rental Fee	\$ 10.001*	\$ 11.00*		
¹ Seniors (age 65 or older) receive 35% discount Monday - Friday, excluding Holidays *Item fee includes tax.				



Picnic Area Reservations For availability see: fairfaxcounty.gov/parks/picnics

	Full-Day Rental	Half-Day Rental
	Prime / Non-Prime	Prime / Non-Prime
Burke Lake Park Area 2	\$150 / \$100	NA/\$ 65
Colvin Run Mill Picnic Area	\$ 70 / \$ 55	\$ 50 / \$ 35
Frying Pan Canopy Picnic Area	\$100 / \$ 75	\$ 75 / \$ 50
Lake Accotink Park Area 1	\$125 / \$100	NA / \$ 75
Lake Accotink Park Area 2	\$ 90 / \$ 75	\$ 60 / \$ 50
Lake Accotink Park Area 3	\$125 / \$100	NA / \$ 75
Lake Accotink Park Playground Picnic Area	\$ 85 / \$ 75	NA / \$ 50
Lake Fairfax Canopy Picnic Area G	\$325 / \$225	\$225 / \$150
Lake Fairfax Park Area A	\$100 / \$ 80	\$ 65 / \$ 50
Lake Fairfax Park Areas B, C, D	\$ 85 / \$ 70	\$ 55 / \$ 45
Lake Fairfax Park Area L	\$125 / \$ 100	\$110/ \$ 85
Lee District Picnic Area 1	\$ 65 / \$ 40	Not Available
Lee District Picnic Area 2	\$ 65 / \$ 40	Not Available
Lee High Park	\$ 70 / \$ 55	Not Available
Mason District Park	\$ 70 / \$ 55	\$ 50 / \$ 35
Martin Luther King Park	\$ 100 / \$ 80	Not Available
Nottoway Park	\$125 / \$ 100	\$ 80 / \$ 65
Ossian Hall Plaza	\$250	Not Available
Riverbend Patio Area 1	\$ 85 / \$ 70	Not Available
Riverbend Picnic Area 2	\$100 / \$ 80	Not Available
Rutherford Park	\$ 75 / \$ 50	Not Available
Stratton Woods Park	\$ 55 / \$ 40	Not Available
Sully Picnic Area	\$125 / \$ 75	Not Available

Prime rates apply Friday, Saturday, Sunday & Holidays. Non-Prime rates apply Monday through Thursday Half day reservations available where indicated May 1 – September 30 for 9am - 1:30 pm or 3:30pm – 8:00 pm



Picnic Shelter Reservations For availability see: fairfaxcounty.gov/parks/picnics

	Full-Day Rental	Half-Day Rental	
	Prime / Non-Prime	Prime / Non-Prime	2 Hour Rental
Annandale Community Park	\$ 80 / \$ 60	Not Available	Not Available
Arrowbrook Park	\$125 / \$100	Not Available	Not Available
Braddock Park	\$ 75 / \$ 60	Not Available	Not Available
Bren Mar Park	\$ 80 / \$ 60	Not Available	Not Available
Brookfield Park	\$100 / \$ 80	Not Available	Not Available
Burke Lake Park-Shelters A, B, C	\$350 / \$250	\$230 / \$165	Not Available
Burke Lake Park Shelter D	Not Available	Not Available	\$ 80
Clemyjontri Park Shelter	\$170 / \$170	\$125 / \$125	Not Available
Clemyjontri Park Canopy A	\$ 120	\$ 95	Not Available
Clemyjontri Park Canopy B	Not Available	Not Available	\$ 80
Dunn Loring Park	\$ 75 / \$ 60	Not Available	Not Available
Dupell Park	\$ 75 / \$ 60	Not Available	Not Available
Eakin Community Shelter	\$ 80 / \$ 50	Not Available	Not Available
Ellanor C. Lawrence Park	\$ 75 / \$ 60	Not Available	Not Available
Frying Pan Park	\$335 / \$225	\$225 / \$170	Not Available
Green Springs Gardens - Pond Gazebo	Not Available	Not Available	\$ 200
Green Springs Gardens - White Gazebo	Not Available	Not Available	\$ 200
Great Falls Grange	\$ 85 / \$ 70	\$ 55 / \$ 40	Not Available
Hidden Oaks – Outdoor Classroom Shelter	\$ 50 / \$ 40	Not Available	Not Available
Hidden Pond Shelter 1	\$ 55 / \$ 40	Not Available	Not Available
Hidden Pond Shelter 2	\$ 75 / \$ 55	Not Available	Not Available
Huntley Meadows - Outdoor Classroom Shelter	\$ 85 / \$ 70	\$ 55 / \$ 40	Not Available
Jefferson Manor Park	\$ 85 / \$ 70	Not Available	Not Available
Lake Accotink Park (Small)	\$110 / \$ 85	\$ 65 / \$ 50	Not Available
Lake Accotink Park (Large Shelter)	\$335 / \$225	\$215 / \$150	Not Available
Lake Accotink Park (McLaren/Sargent Shelter)	\$350 / \$250	\$230 / \$165	Not Available
Lake Fairfax Park – Large Shelter	\$500 / \$420	NA / \$260	Not Available
Lake Fairfax Park - Shelters H and I	\$140 / \$115	NA / \$ 90	Not Available
Lake Fairfax Park – Shelters J and K	\$190 / \$140	NA / \$100	Not Available
Lake Fairfax Skate Park Shelter	\$ 70/\$ 70	\$ 55 / \$ 55	Not Available

Prime rates apply Friday, Saturday, Sunday & Holidays. Non-Prime rates apply Monday through Thursday.

Half day reservations available where indicated May 1 – September 30 for 9am – 1:30 pm or 3:30pm – 8:00 pm,

except Huntley Meadows Outdoor Classroom Shelter where half day reservations available: April 1 – November 30, 9 AM – 12 PM or 1 PM – 4 PM.

Picnic Shelter Reservations For availability see: fairfaxcounty.gov/parks/picnics

	Full-Day Rental	Half-Day Rental	
	Prime / Non-Prime	Prime / Non-Prime	2 Hour Rental
Lee District Carousel Shelter:			
Pre & Post Sprayground season ¹	\$125/\$100	\$ 80/ \$ 65	Not Available
Sprayground Season ²	Not Available	Not Available	\$80
Lee District Party Shelter A	Not Available	Not Available	\$50
Lee District Party Shelter B	Not Available	Not Available	\$50
Mason District Park Shelter 1	\$150 / \$125	\$100 / \$80	Not Available
Mason District Park Shelter 2	\$100 / \$ 80	Not Available	Not Available
McLean Central Park Gazebo	\$100 / \$ 80	Not Available	Not Available
Mount Eagle Shelter	\$ 85/\$ 60	Not Available	Not Available
Nottoway Park Shelter 1	\$150/ \$125	\$105 / \$85	Not Available
Nottoway Park Shelter 2	\$ 85 / \$ 70	\$ 55 / \$ 40	Not Available
Olney Park	\$100 / \$ 80	Not Available	Not Available
Riverbend Park Shelter A	\$185 / \$135	\$110/\$85	Not Available
Riverbend Park Shelter B	\$200 / \$180	Not Available	Not Available
Roundtree Park	\$100/\$ 75	Not Available	Not Available
Stuart Road Park Shelter	\$ 70/\$ 70	\$ 55 / \$ 55	Not Available
Sully Highlands Park	\$165 / \$120	Not Available	Not Available
Turner Farm Shelter	\$125 / \$100	Not Available	Not Available
Tysons-Pimmit Park	\$ 75 / \$ 60	Not Available	Not Available

¹ Full day Available March 20 – May22, September 7th – November 30th. Half days are available April 1st – May 22nd, September 7th – September 30th.

² Available May 23rd – September 6th, 2 hour rental only.

Prime rates apply Friday, Saturday, Sunday & Holidays. Non-Prime rates apply Monday through Thursday. Half day reservations available where indicated May 1 – September 30 for 9am - 1:30 pm or 3:30 pm - 8:00 pm

Picnic Shelters/Areas and Amphitheater Rental Multiple Use Discount

A discount of 10% of the total rental fee will be applied to "long term" picnic rental groups who submit a request for and rent a picnic area, shelter, amphitheater or gazebo for a minimum of five (5) days in the calendar year. 1, 2

 $^{1}\!A \ \ "multiple use" \ rental \ will \ be \ defined \ as \ any \ individual \ or \ group \ that \ submits \ a \ picnic \ rental \ application \ requesting \ a \ minimum \ of \ five \ (5) \ rental \ dates.$

Private Group Food Vendor Permit Fee

Permit Fee \$50

Private Group Food Vendor Permit:

Where permitted, a private group food vendor permit is required for food trucks vending food on Fairfax County Park Authority property in conjunction with a picnic permit. This is only to be used if the food truck is not selling to the public and is reserved for your group's use. Please note this request on your picnic permit application and include a \$50 payment. We will contact you if your request is granted or denied by park management. If approved, this is a nonrefundable fee. If your request is denied, you will not be charged \$50.

Platform Tennis Rental			
Wakefield Park Only			
Hourly Rental Fee	Base Rate Discount Rate ¹ \$ 6.00 \$ 3.00		
¹ Discount rate available with proof of County Residency			

²Groups who do not request a minimum of five rental dates on the same request will not be granted long term status, and thus will not be eligible for receiving the 10% discount.

Rowboat Rentals					
Burke Lake Pa	Burke Lake Park				
	Weekdays	Weekends/Holidays ⁴			
Rowboat Rental 1,2,3					
Half Day Rental	\$ 12.50*	\$ 13.50*			
Full Day Rental	\$ 18.00*	\$ 19.00*			
Rowboat, Electric Motor & Batt	tery ^{1,2,3}				
Half Day Rental	\$ 30.50*	\$ 31.50*			
Full Day Rental	\$ 44.00*	\$ 45.00*			
Electric Motor & Battery ¹					
Half Day Rental	\$ 19.00*	\$ 20.00*			
Full Day Rental	\$ 27.00*	\$ 28.00*			
Electric Motor Only ¹					
Half Day Rental	\$ 11.00*	\$ 12.00*			
Full Day Rental	\$ 16.50*	\$ 17.50*			
Battery Only ¹					
Half Day Rental	\$ 9.00*	\$ 10.00*			
Full Day Rental	\$ 11.50*	\$ 12.50*			

Life Preservers use \$1.00*

Per use

*Item fee includes tax.

Effective April 1, 2019

¹ Half day rentals begin at 3 p.m. A full day begins at 6 am at Burke Lake.

² Seniors (age 65 or older) receive 35% discount Monday - Friday, excluding Holidays for <u>Rowboat portion of fee only</u>
³Up to three personal flotation devices included in rental fee.

⁴Rates apply Saturdays, Sundays and Holidays.

Skate Park Rental Fees

Wakefield Park Lake Fairfax Park

Equipment Rental (Wakefield Only)

Helmet \$2.00* Knee Pads \$2.00* Elbow Pads \$2.00* Wrist Guard \$2.00* Complete Set \$5.00*

Facility Rental, Per Hour

Wakefield Skate Park

Entire Skate Park \$80 Ramp Section \$50 Plaza Section \$33

Lake Fairfax Skate Park

Entire Skate Park \$75

*Item fee includes tax

Tennis Court Reservations

1 Hour Reservation (Jefferson District & Wakefield only) \$ 8 1 ½ Hour Reservation (Jefferson District & Wakefield only) \$ 10 Tournament & Group (per court, per hour – all park locations with tennis courts) \$ 10 For Profit Use (per court, per hour – all park locations with tennis courts) \$ 15

Train Ride

Burke Lake Park

WeekdaysWeekends/Holidays¹Per Person, Per Ride\$ 3.00\$ 4.00

¹Rates apply Saturdays, Sundays and Holidays.

Volleyball Court Rentals

Sand Courts

Burke Lake Lake Accotink Lee District Nottoway Stratton Woods

Hourly Rental Fee \$ 25 Hourly Rental w/ Paid Picnic Reservation \$ 20

The Water Mine at Lake Fairfax Park

D	A 1		
Daily	Δdn	110014	nn
Dany	Aun	11221	,,,,,

	<u>Monday-Friday</u>	Weekends/Holidays
Over 48" Tall	\$ 15.50	\$ 16.50
Under 48" Tall	\$ 12.75	\$ 12.75
2 Years & Under	FREE	FREE
Twilight ¹	\$ 9.50	

Season Passes*

Single	\$105
Family of 2	\$184
Each Additional Person	\$ 58

Group Rate - groups of twenty (20) or more

Per Individual \$11.00

Water Mine Facility Rental – 3 Hour Minimum

Per Hour \$1,20

¹Twilight Rate Memorial Day – July 30 after 5 p.m. August 1 – Labor Day after 4 p.m. Twilight Rate does not apply weekends and holidays ²Rates apply Saturdays, Sundays and Holidays.

*Use of the Carousel and Excursion Boat at Lake Fairfax are included with the purchase of a season pass

Water Mine Shade Structure & Canopy Tent Rental

	Full-L	ay Rental	
	Prime ³	Non-Prime ⁴	Half-Day Rental ⁵
Shade Structures:			
Ace-High Awnings	\$ 79	\$ 54	\$ 34
Bunkhouse Cabanas	\$ 94	\$ 69	\$ 49
Pete's Bungalow	\$109	\$ 84	\$ 64
Picnic Areas:			
Big Auger	\$325	\$225	\$225/\$150
¹ / ₄ Big Auger	*	99	\$ 49
Top Railer	\$325	\$225	\$225/\$150
¹ / ₄ Top Railer	\$	99	\$ 49

³Prime time is Friday – Sunday and holidays. ⁴Non-Prime time is Monday – Thursday, excluding holidays. ⁵Half-day rentals available 10 am – 2:30 pm or 3:30 pm – 8:00 pm.

Historic Properties Rental Rates

For further information and to reserve a site, please call (703)324-8730

Private Rentals

Cabells' Mill		
Base Rental (4 hours)	\$	
Extra Hour	\$	225
Clark House		
Base Rental (4 hours)	\$	400
Extra Hour	\$	100
Extra Hour	Φ	100
<u>Dranesville Tavern</u>		
Base Rental (4 hours)	\$	380
Extra Hour	\$	95
Formatvilla Saha alkaysa		
Forestville Schoolhouse	Φ	250
Base Rental (4 hours)	\$	
Extra Hour	\$	100
Great Falls Grange		
Base Rental (4 hours)	\$	850
Extra Hour	\$	
Extra Hour	Φ	223
<u>Hunter House</u>		
Base Rental (4 hours)	\$	625
Extra Hour	\$	175
Stone Mansion		
Base Rental (4 hours)	\$	625
Extra Hour	\$	175
Wakefield Chapel		
Base Rental (3hours)	\$	450
Extra Hour	\$	150

Security Deposit: \$300

Alcoholic Beverage Permit Fee: \$200

No alcoholic beverages permitted at Wakefield Chapel

A 10% discount is offered when Wakefield Chapel is rented with another site, or when any two properties are rented within a seven-day period.

¹Discount rate available with proof of Fairfax County residency.



Historic Properties Rental Rates

For further information and to reserve a site, please call (703)324-8730

Community/Civic, Government, Performing Arts Rentals

Cabell's Mill		Great Falls Grange	
Community/Civic Rentals ¹		Community/Civic Rentals ¹	
First Hour	\$60	First Hour \$60	
Each Additional Hour	\$25	Each Additional Hour \$25	
Clark House		Performing Arts Rentals	
Community/Civic Rentals ¹		Per Hour \$50*	
First Hour	\$60		
Each Additional Hour	\$25	<u>Hunter House</u>	
		Community/Civic Rentals ¹	
<u>Dranesville Tavern</u>		First Hour \$60	
Community/Civic Rentals ¹		Each Additional Hour \$25	
First Hour	\$60		
Each Additional Hour	\$25	Fairfax County Government Rental	
		Per Hour \$50	
Forestville Schoolhouse			
Community/Civic Rentals ¹		Stone Mansion	
First Hour	\$60	Community/Civic Rentals ¹	
Each Additional Hour	\$25	First Hour \$60	
		Each Additional Hour \$25	
Performing Arts Rentals			
Per Hour	\$50*	Wakefield Chapel	
		Community/Civic Rentals ¹	
		First Hour \$60	
		Each Additional Hour \$25	

Security Deposit: \$ 75, community/civic and government rentals \$300, performing arts rentals

NO ALCOHOLIC BEVERAGES

*Groups limited to four weekend rentals per calendar year at performing arts rate.

¹Available for community/civic rentals, Monday – Thursday, 9AM – 10 PM.

Frying Pan Farm Park Equestrian Center and Visitor Center

Indoor Equestrian Center¹

	Full Arena
Hourly Rental	\$ 115
Half Day Rental ²	\$ 250
Daily Rental – Prime Time ²	\$ 500
Daily Rental – Non-Prime Time ²	\$ 375
Individual Rider Day Pass	\$ 15
Instructor Day Pass	\$ 25
Individual Rider Annual Pass	\$ 200
Individual Rider Quarterly Pass	\$ 55
Instructor Annual Pass	\$ 300

Outdoor Equestrian Facilities

Outdoor Arenas # 1 or # 2, per day – Prime Time	\$ 200
Outdoor Arenas # 1 or # 2, per day – Non-Prime Time	\$ 150
Half-Day Outdoor Ring Rental	\$ 125
Stall Rental, per day	\$ 20
Security Deposit, Indoor or Outdoor Facilities	\$ 300
Cross Country Course, Exclusive Use (includes jump equipment)	\$ 350

The Visitor Center at Frying Pan Farm Park

Auditorium:				<u>Classroom</u> :		
	Mon-Thurs	Fri, Sun	<u>Sat</u>		Mon-Thurs	Fri-Sun
4 Hour Rental	\$ 190	\$ 380	\$ 480	2 Hour Rental	\$ 60	\$110
Extra Hour	\$ 50	\$ 95	\$ 120	Extra Hour	\$ 30	\$ 55

Security Deposit \$ 75

Rental arrangements for all Frying Pan Park facilities should be made by calling (703) 437-9101

Security Deposit \$300

¹ Arena rentals are half price for nonprofit educational youth groups (groups must contain at least five participants under the age of 19).

² A full day is 8 am to 6 pm, a half day is either 8 am to 1 pm or 1 pm to 6 pm. Any additional hour or portion thereof will be billed at the hourly rate.

³ Availability: Monday – Thursday, 5 p.m. – 9:30 p.m. Light refreshments allowed, kitchen not accessible.

Green Spring Gardens Room Rental Fees

For reservation information call (703)642-5173

Visitor Center Multi-Purpose Room With Atrium:

2 Hour Rental – Prime \$210

2 Hour Rental – Non-Prime \$170

Extra Hour \$85

Security Deposit \$200

Library

 2 Hour Rental – Prime
 \$130

 2 Hour Rental – Non-Prime
 \$100

 Extra Hour
 \$ 50

 Security Deposit
 \$120

 Kitchen (per hour)
 \$ 25

Classroom

 2 Hour Rental – Prime
 \$130

 2 Hour Rental – Non-Prime
 \$100

 Extra Hour
 \$ 50

 Security Deposit
 \$120

Non-Profit organizations will receive a 20% discount on room rental fees. Non-prime time is Mon. – Thurs. 8:30~AM - 5:00~PM

Historic Huntley Facility Rental

<u>Historic Huntley</u> <u>Huntley Tenant House:</u> <u>Huntley Historic Site:</u>

Entire Facility, 3 Hour Rental \$175 3 Hour Rental \$175 3 Hour Rental \$270 Entire Facility, Extra Hour \$60 Extra Hour \$60 Extra Hour \$90

Non-Profit organizations will receive a 20% discount on room rental fees.

Nature Center Room Rental

Ellanor C Lawrence, Hidden Oaks, Hidden Pond Huntley Meadows – Norma Hoffman Visitor Ctr. Auditorium

Hourly Rental Fee\$553 Hour Rental\$180Security Deposit\$75Extra Hour\$60

Non-Profit organizations will receive a 20% discount on Multi-Purpose room rental fees



Group Admission

Nature Centers, Historic Sites, Frying Pan Farm Park and Green Spring Gardens

Group Admission, per group (12-60 people) \$ 30 Group Admission, per person, each additional person in groups over 60 people \$ 1

Fees apply to groups of 12 or more. Fees applicable at E.C Lawrence, Hidden Oaks Nature Center, Hidden Pond Nature Center, Huntley Meadows Park, Riverbend Park, Colvin Run Mill Park, Sully Historic Site, Green Spring Gardens and Frying Pan Farm Park.

Riverbend Park

Nature Center – Private Group Rental

Hourly Rental Fee \$55

Security Deposit \$75

Availability: daily from 8a.m. to 5:30 p.m. No alcoholic beverages, no kitchen facility available Non-Profit organizations will receive a 20% discount on room rental fees.

Kayak, Canoe and Rowboat Rental

Half Day (Up to 3 hours) Full Day (Up to 6 hours)

Single Person Kayak ¹	\$18	\$30
Two-Person Kayak ¹	\$25	\$35
Canoe Rental ²	\$20	\$32
Rowboat Rental ²	\$18	\$30

Paddleboard Rental

Per Hour¹

\$20

Sully Visitor Center

Hourly Classroom Rental Fee \$55

Security Deposit \$75

Non-Profit organizations will receive a 20% discount on Multi-Purpose room rental fees

Turner Farm Park Observatory & Classroom Rental Fees

Orientation Room

1st Hour \$ 55 Each Additional Hour \$ 20

Orientation Room & Observatory, Per Hour \$ 100

¹Rental fees include paddle, helmet and personal flotation device. ²Rental fees include paddles or oars and personal flotation device.

Alcoholic Beverage Permit

Indoor Park Authority Sites (check with individual site for availability)

Per event, per site \$200

Athletic Field Rental

All Locations

Field Type Hourly Rate
Grass (rectangle or diamond) \$ 45
Synthetic Turf – without lights \$ 100
Field Lighting – all surfaces \$ 25

Long-Term Discount 10%, applied to long-term rentals (minimum 20 hours per application)

Conditions:

- 1. Fees not applicable to uses properly executed under terms of the CRS Field Allocation Policy and/or the Park Authority's Adopt-A-Field Full Adoption program and formal synthetic turf field agreements with partner groups. Contact the FCPA Business Office at (703)324-8516 for further information about conditions under which fees apply.
- 2. Fees applicable Monday Friday year-round prior to allocated community use times (prior to 4:30 p.m.)

Business Activities License Fees

No person shall sell or make an offer to sell goods or services or conduct business activities within a park without the express written permission of the Park Authority. If approved, such permission is granted through issuance of a Business Activity License.

Business Activity License Permit Fees:

- \$50 or 15% of gross revenues, whichever amount is greater.
 - The \$50 minimum fee is due at the time of application, and the balance (if applicable) is due no later than 30 days after the event.
 - Long term permits (lasting more than one month) must pay the Business Activity fee monthly.

OR

• The applicable athletic field rental fees established in the fee schedule for business activities held on tennis courts or athletic fields, including sports programs and camps, clinics and tournaments.

Gross revenue includes sales of any food and beverages, products or services, registration fees, participation fees, donations and ticket sales generated by an activity, clinic, workshop, program or any other event. The gross revenue may be adjusted by deducting Park Authority facility rental fees paid in conjunction with the activity/event.

The Park Authority offers a waiver of the gross revenue percentage for events that donate the proceeds to an organization registered as a Charity with the Commonwealth of Virginia. The fee for the permit is \$50 plus any applicable rental fees or other charges. The fee waiver only applies to the revenue that is donated to the Charity organization. Any revenues from the event not donated to the charity are excluded from the waiver.

Please call FCPA Business Office at (703) 324-8516 for further information.

Commercial Photography Fees

Commercial Photography Permit (Annual) \$25

Small group (12 – 19 people) Photo session reservation
Large group (20 – 74 people) Photo session reservation
\$25/hour (2 hour minimum)
\$50/hour (2 hour minimum)

Photo session reservation is required only at the following sites:

Ellanor C. Lawrence, Sully Historic Site, Green Spring Gardens, and Colvin Run Mill.

Commercial Use of Park Lands

For Profit/Commercial Use \$ 350 per day
Non-Profit Commercial Use \$ 100 per day
Staff Support \$ 35 per hour
Security Deposit (refundable) \$ 100 per use

Users will also be charged for all staff and operating costs and/or loss of regular park revenue associated with each use. Call the Park Authority's Public Information Office at (703) 324-8662 for more information.

Effective April 1, 2019

Garden Plots

Rental Fee, Per Year

Full Plot, 20x30, w/water availability \$130 Half Plot or Full Plot, w/out water availability \$125

Garden plots are administered by Green Spring Gardens Park staff and are available at parks throughout the County. Please phone (703) 642-5173 for further information.

Group Walk/Run Trail Use Fees

Walk/Run Trail Use (25-99 people) \$ 50 Walk/Run Trail Use (100-249 people) \$100 Walk/Run Trail Use (250-499 people) \$200

Group Walk/Run trail use fees apply to an activity on trails, parts of trails, or park paths, whether or not the event begins or ends on park property. These fees are not charged for school cross country practices, but are applicable to all cross country meets held on park property. These fees are in addition to any other applicable fees.

For events with more than 500 people, see Large Special Event Reservation fees.

Mobile Food Vending Fees

Mobile Food Vending Permit Application Fee \$200

Mobile Food Vending Fee \$200/month or 15% of gross revenue,

whichever is greater

Park Use Permits

Park Use Permit Application Fee (refunded if permit not approved) \$25

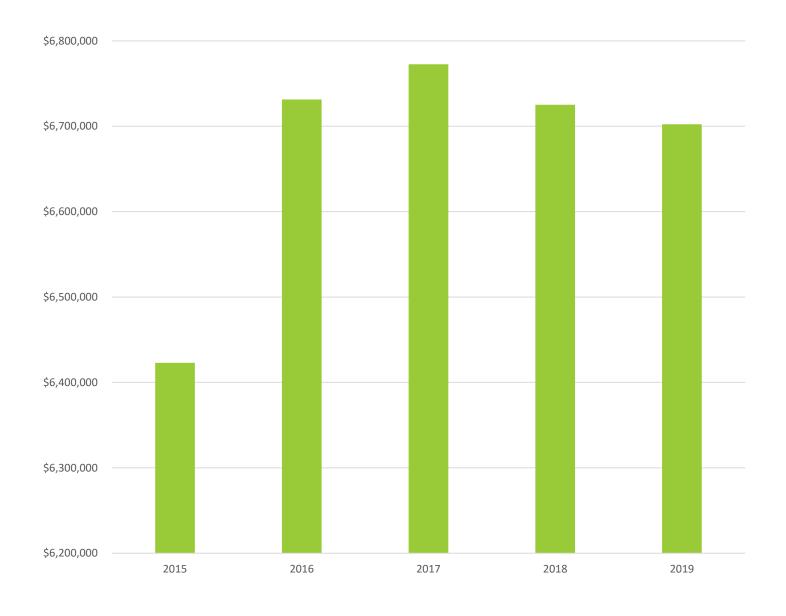
Please call FCPA Business Office at (703) 324-8516 for further information about conditions under which park use permits are required.

700 - 1 700 P - 1 - 1 - 1 - 1 - 1	01.500
500 to 1,500 Participants (November – March)	\$1,500
500 to 1,500 Participants (April – October)	\$2,000
1,501 to 3,000 Participants	\$3,000
3,001 to 4,500 Participants	\$4,500
4,501 to 6,000 Participants	\$6,000
6,001 to 7,500 Participants	\$7,500
Set-Up Fees:	
Half-Day (park open-12pm or 12pm-park close)	\$ 500
Full-Day (park open – park close)	\$1,000
5-Day (3 days prior to event & 2 days after)	\$3,000

Budget Committee with Funding Policy and Bond

NEW RECENTER
PAYMENT OPTION
FOR OUR
CUSTOMERS:
RECURRING BILLING

NOVEMBER 13, 2019



Current Situation

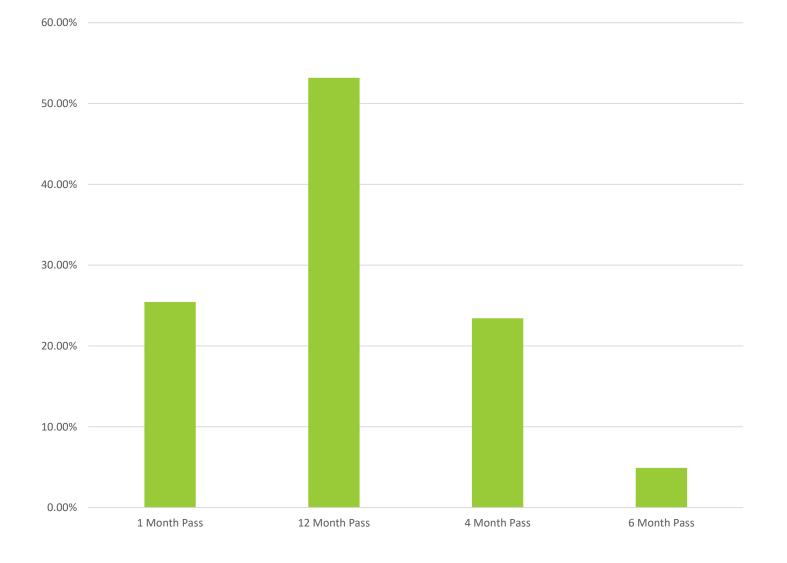
RECenter Membership sales have been flat to slight decline for several years.

Pass Type	1-Month	6-Month	12-Month
Adult Single	\$74	\$367	\$669
Adult 2-Person	\$115	\$576	\$1,052
Dependent	\$19	\$91	\$166
Youth/Student	\$69	\$341	\$622
Senior Single	\$69	\$341	\$622
Senior 2-Person	\$107	\$535	\$977
Adult/Senior Combo	\$111	\$556	\$1,015
Family	\$137	\$683	\$1,249

Current Payment Program Option

High initial price point

Requires 100% up-front payment



Member Breakdown

What is Recurring Billing?

 Payment option that offers customers an opportunity to pay on a set schedule

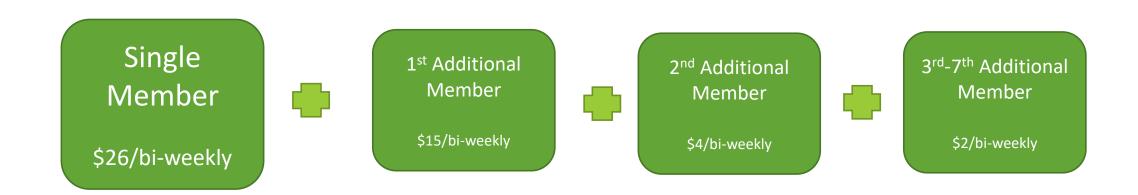
•Most commonly associated with subscription services, membership dues, or installment plans (examples: Netflix, Cable)

No action required by customer- payment is automatically taken on schedule

Proposed Fee Adjustment

Customers will have an opportunity to "Build a Membership" to fit their needs.

Pricing based off current Leisure Fitness Pass prices.



Benefits

Able to introduce a lower price point for our customers

In line with goals of One Fairfax to expand opportunity

Growth opportunity with memberships

Meeting a consistent request from customers

In line with industry standard/keeps us competitive

Committee Agenda Item November 13, 2019

INFORMATION

2020 Park Bond Process

In preparation for the upcoming 2020 Park Bond Referendum, staff will present a preliminary list of priority capital projects for discussion.

ENCLOSED DOCUMENTS:

None

STAFF:

Kirk W. Kincannon, Executive Director
Sara Baldwin, Deputy Director/COO
Aimee L. Vosper, Deputy Director/CBD
David Bowden, Director, Planning & Development Division
Cindy Walsh, Director, Park Services Division
Barbara Nugent, Director, Resource Management Division
Todd Johnson, Manager, Golf Operations
Judy Pederson, Public Information Officer
Michael Baird, Capital and Fiscal Services

2020 Park Bond Priority Projects

Park Authority Board
Budget With Funding Policy & Bond Committee



2020 BOND PROCESS

Fall 2019/ Winter 2020 WE ARE HERE!!

Bond Project Selection

Present prioritized staff project list recommendations in Budget With Funding Policy & Bond Committee Nov 13, 2019

Refine project list-

Budget With Funding Policy & Bond Committee Dec 11, 2019

Public Input process - Begin in Jan, 2020

Refine project list further



2020 BOND PROCESS

Spring through Fall 2020

- Create PAB Bond Advocacy Green Team
- BOS Authorizes Bond Amount
- Make Refinements to Project List
- ■Determine Category Allocations Deadline : June, 2020
- Develop Communication Plan and Conduct Public Outreach
- Prepare Ballot Question and Secure Approvals
- Support Green Team
- ■VOTE!
- Celebrate!



Bond Project Considerations

Systemwide Sustainability **Needs Assessment CIP Facility Condition Assessments** Lifecycle Replacement **RECenter Plan for RECenters Completion of Phased Projects** Natural & Cultural Stewardship Staff & PAB Input **Past Deferred Projects** Stakeholder Input



NEEDS ASSESSMENT



Parks

Parks

better living Count!



WHAT IS MOST IMPORTANT FOR THE PARK AUTHORITY TO DO FOR THE FUTURE OF FAIRFAX COUNTY?

Conserve/educate about natural resources

Provide recreational facilities/programs for children & teens

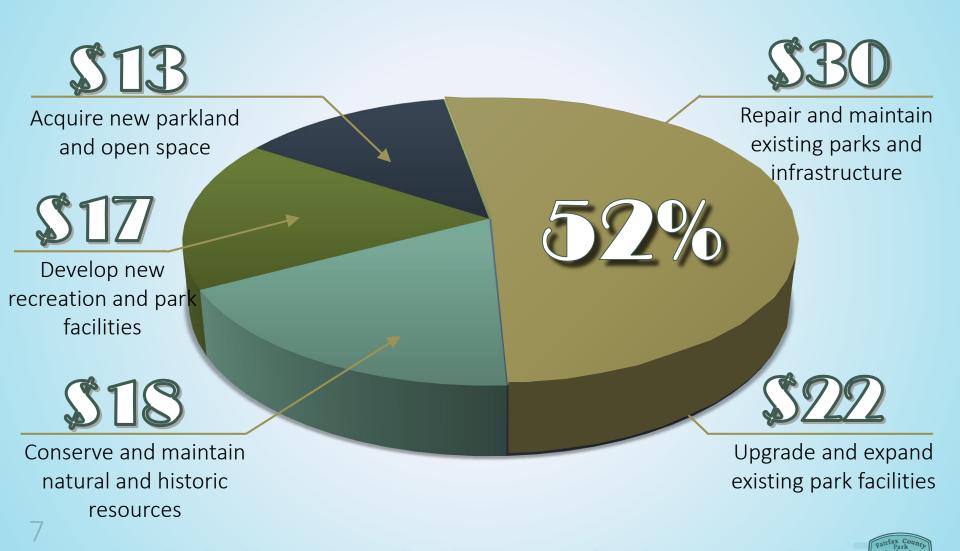
Provide opportunities for physical health & fitness

Make Fairfax County a more desirable place to live

Preserve open space and the environment



HOW WOULD YOU ALLOCATE \$100 TO VARIOUS PARKS AND RECREATION CATEGORIES



Source: Leisure Vision /FTC Institute for Fairfax County (2015)

A CONTINUING NEED TO REINVEST



RECenters

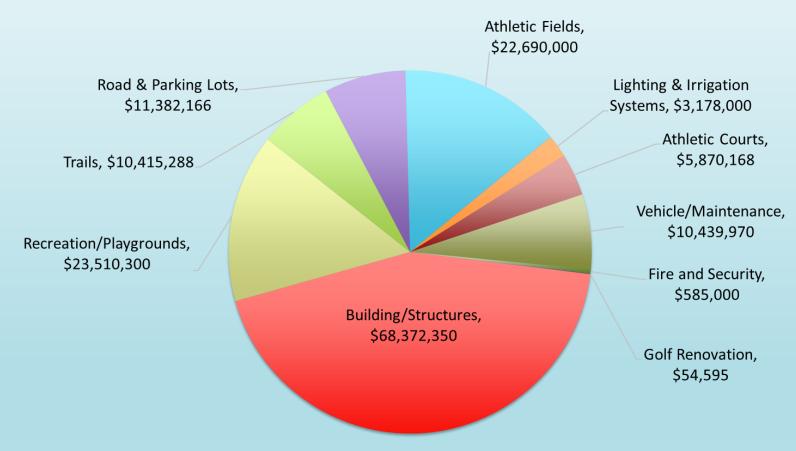
Trails

Athletic Facilities

Park Infrastructure Cultural Stewardship



Assets Past End of Life or In Need of Repair FY-20 \$156,497,837





We are at the beginning of the 2020 Park Bond Journey

\$100 MIL Staff Recommended Project List

\$ 100 MIL Additional Staff Recommended Projects

Long Project List – Let's Take a Look



LAND ACQUISITION \$7 MIL



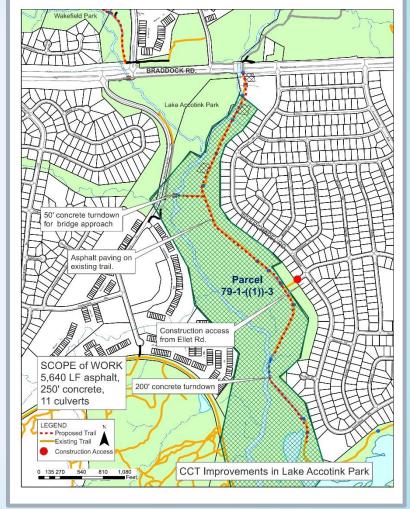




UPGRADING AND EXPANDING THE TRAIL NETWORK \$5 MIL









RECenter Sustainability Plan \$44.6 MIL

RECenter	Improvement	Cost
Mt. Vernon — Critical Improvements Funded in 2016 Bond	Second Sheet of Ice	\$14,00,000
Audrey Moore — Design Funded in 2016 Bond	Phase I Critical + Lifecycle Improvements	\$20,000,000
Lee District	Phase I Critical + Lifecycle Improvements	\$ 7,000,000
Cub Run	Critical Improvements	\$ 2,000,000
Providence – Design Only	Critical + Lifecycle Improvements	\$ 1,000,000
South Run – Design Only	Renovate Field House	\$ 600,000
TOTAL		\$ 44,600,000



LIFECYCLE REPLACEMENTS/IMPROVEMENTS \$10.85 MIL







- \$2 Mil Countywide Playgrounds
- \$1 Mil Countywide Picnic Shelters
- \$2 Mil Countywide Parking Lot & Roadways
- \$2.022 Mil Countywide Athletic Field Irrigation
- \$2 Mil Countywide Outdoor Restrooms
- 1.828 Mil Laurel Hill & Oak Marr Golf Courses Irrigation




CULTURAL RESOURCE STEWARDSHIP \$17.6 MIL



- \$13. 6 M Construct Archaeology & Collections Storage Facility
- \$2 M Countywide Archeology Projects
- \$2 M Countywide Historic Sites Rehabilitation & Conservation



NATURAL RESOURCE STEWARDSHIP \$2.54 MIL



- \$1 M Countywide Ecological Restoration
- \$0.5 M Elklick Preserve Natural Area Expansion
- \$0.8 M Riverbend Park New Visitor Center Design Only
- \$0.24 M Scotts Run Nature Preserve State Natural Area Designation

PARK DEVELOPMENT PROJECTS \$12.41 MIL

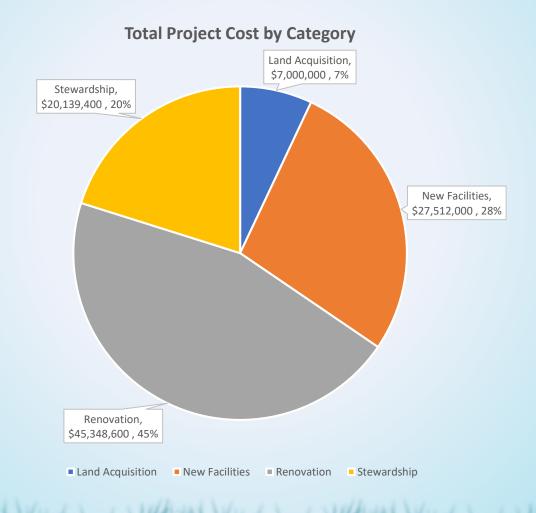


- \$8.512 M Patriot Park North Baseball Complex
 Complete Construction
- \$2.701 M Mt. Vernon Woods Park Implement Master Plan
- \$1.197 M Turner Farm Park Construct Equestrian Parking



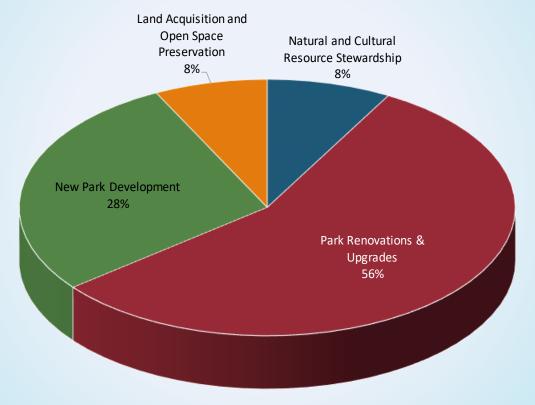
Proposed 2020 \$100 Million Park Bond Program Breakdown

Staff Recommendations



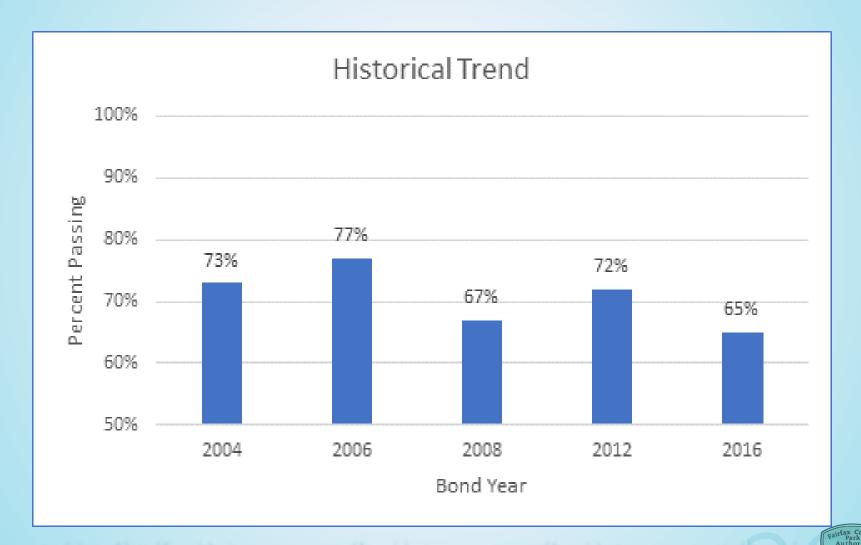


2016 Park Bond \$87.7M





2004 - 2016 Park Bond Program Voter Approval

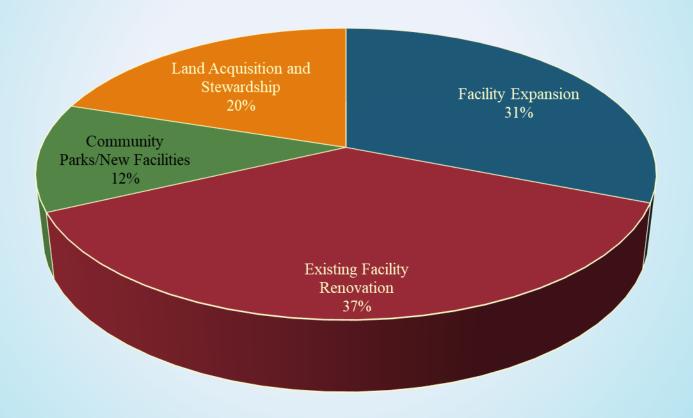


Budget With Funding Policy & Bond Committee December 11, 2019

- 1. Board discussion of requested changes to proposed projects in current recommended \$100 Mil. Project List.
- 2. Present staff recommendations for projects in additional funding buckets of \$125 Mil, \$150 Mil & \$200 Mil.

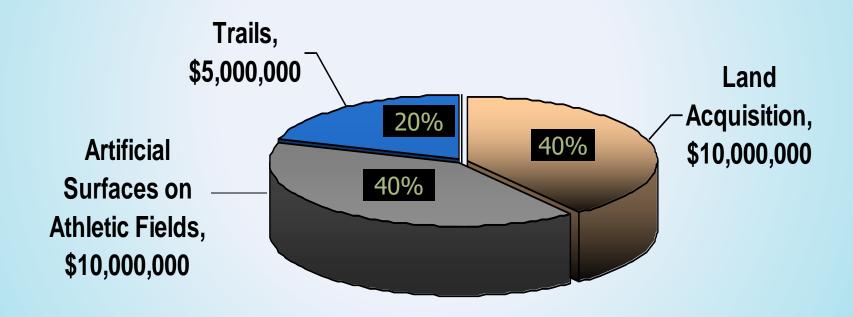


2012 Park Bond \$63M



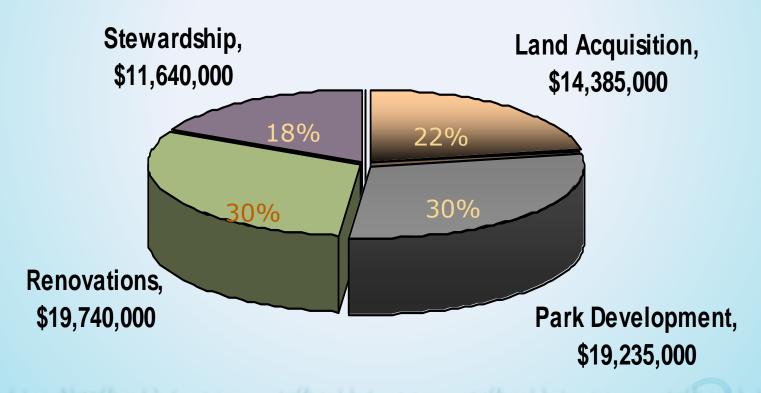


2006 Park Bond \$25M





2008 Park Bond \$65M





2004 Park Bond \$65M

