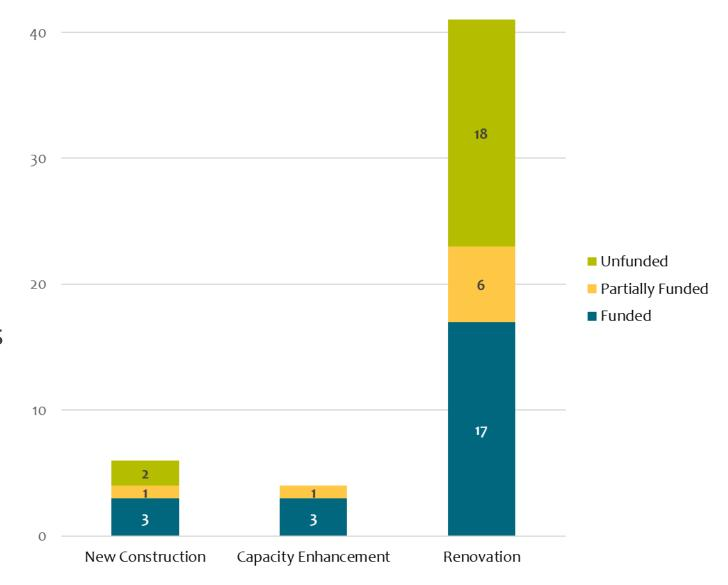


Current and Projected Student Membership

- Membership: SY 2018-19 to SY 2019-20
 - SY 2018-19 actual membership: 188,018
 - SY 2019-20 actual membership: 189,010
 - FCPS increased by +992 students between SY 2018-19 and SY 2019-20.
- Membership: SY 2019-20 to SY 2024-25
 - SY 2019-20 actual membership: 189,010
 - SY 2024-25 projected membership: 190,466
 - FCPS is projected to increased by **+1,456** students between SY 2019-20 and SY 2024-25.

Capital Projects Summary

- 6 New Construction Projects
 - 3 Funded Projects
 - 1 Partially Funded Project
 - 2 Unfunded Projects
- 4 Capacity Enhancement Projects
 - 3 Funded Projects
 - 1 Partially Funded Project
- 41 Renovation Projects
 - 17 Funded Projects
 - 6 Partially Funded Project
 - 18 Unfunded Projects

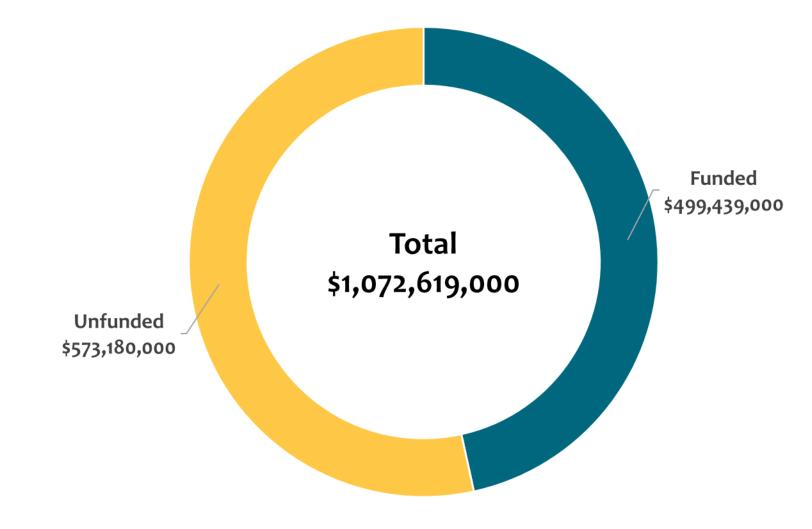


Capital Construction Cash Flow Summary: Five-Year Requirement

 Total Five-Year Requirement: \$1,072,619,000

• Funded: \$499,439,000

• Unfunded: \$573,180,000



Source: Fairfax County Government, FY 2021 – FY 2025 Advertised CIP, March 2020 Notes:

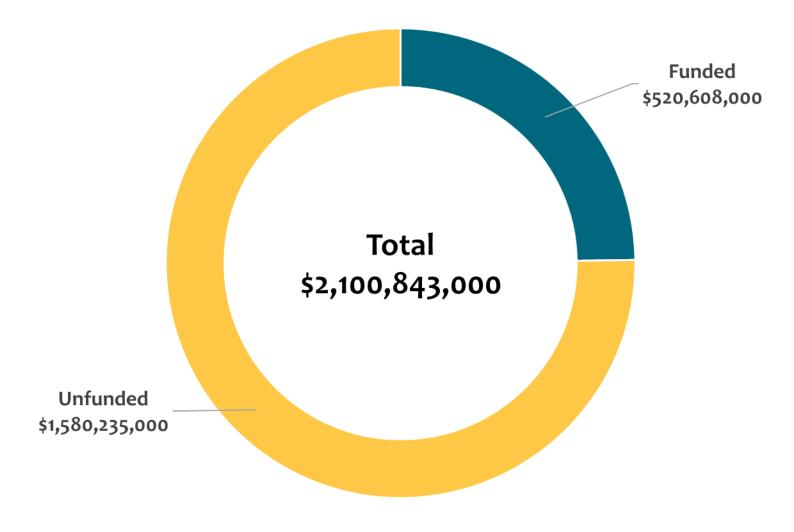
- 1. Due to rounding, amounts may not exactly match amounts in the FCPS CIP for FY 2021-25.
- 2. Funding does not include any contributions that FCPS may receive from future bond referendums.

Capital Construction Cash Flow Summary: Ten-Year Requirement

• Total Ten-Year Requirement: \$2,100,843,000

• Funded: \$520,608,000

• Unfunded: \$1,580,235,000



Source: Fairfax County Government, FY 2021 – FY 2025 Advertised CIP, March 2020 Notes:

- 1. Due to rounding, amounts may not exactly match amounts in the FCPS CIP for FY 2021-25.
- 2. Funding does not include any contributions that FCPS may receive from future bond referendums.





Fairfax County Public Schools

www.fcps.edu