

Climate Action Progress Update

Update

John Morrill, Acting Director, Office of Environmental and Energy Coordination

February 27, 2024



Coordination of Climate Plans





150+ staff from25+ agencies are involvedin climate plan implementation.

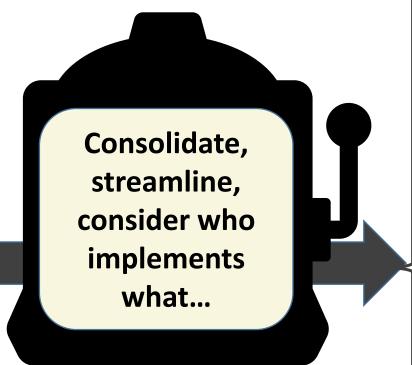
OEEC coordinates

across all agencies, and with community groups, businesses, fellow jurisdictions, utilities, state and federal government, and the general public.



Addressing the Cause and Effects, with Coordinated Implementation





Implementation

Group 1:

Coordination, Funding, Legal

Group 2:

Development Codes, Plans, Policies

Group 3:

Community Aid, Education, Engagement, Incentives

Group 4:

Natural Resources

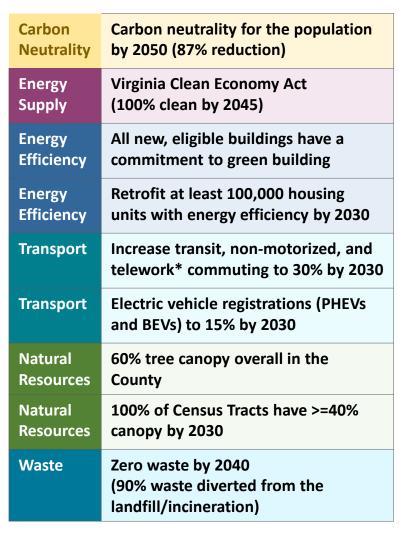
Group 5:

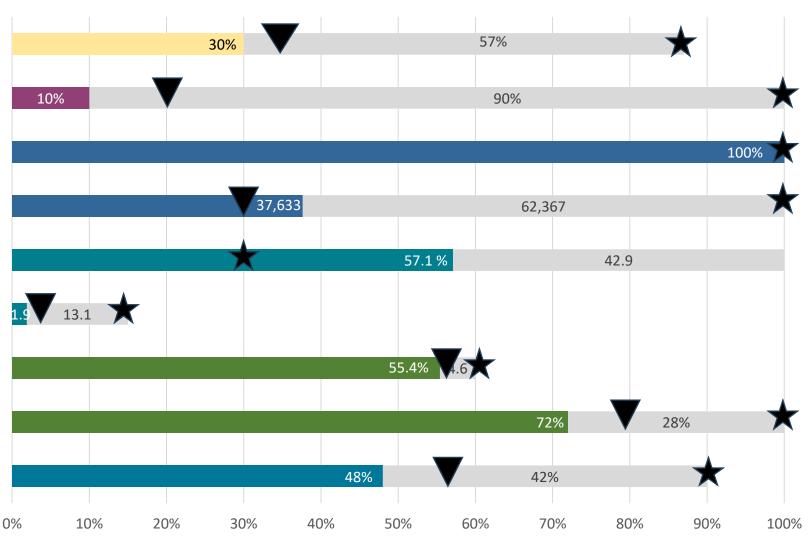
County Facilities and Operations

Group 6: Data and Research



Outcomes: CECAP (Emissions Reduction in the Community)





^{*}Due to teleworking during the pandemic, this goal was surpassed, but will likely regress as workers return to the office

Bars = Where we are = Where we should be = Final Goal

Groups	What We're Doing: Strategy "Roll-Ups"	RF	CECAP	OES	Roll-up Status	Roll-up Status Bar
Group 1 Coordination, Funding, Legislation	Interagency & Regional Collaboration, Staff Capacity Building, Strategic Plan	✓	✓	✓	Steady Progress	
	Federal, State, and Other Funding Opportunities	✓	✓	✓	Started	
	Adaptation Action Area Implementation	✓			Started	
	Legislative Proposals and Advocacy	✓	✓		Started	
Group 2 Development Codes, Plans, Policies	Flood Risk Reduction	✓			Started	
	Comprehensive Plan	✓	✓		Started	
	Urban Design Guidance	✓			Started	
	County Codes & Zoning Ordinance	✓	✓		Steady Progress	
Group 3 Community Aid, Education, Engagement, Incentives	Incentives for Communities	✓	✓		Steady Progress	
	Aid and Risk Reduction for Communities	✓			Steady Progress	
	Education, Workforce Development	✓	✓		Started	
	Community-Led Pilot Programs, Partners, Champions		✓		Started	
<u>Group 4</u> Natural Resources	Consolidated Natural Resources Management Plan Process	✓	✓		Early Stage	
	Tree Programs	✓	✓		Started	
	Surveying & Protection of Natural Areas	✓	✓		Started	
	Nature-Based Restorations and Green Infrastructure	✓	✓		Started	
Group 5: Facilities & Operations	County Facilities: Energy, Water, Green Buildings, Utilities		✓	✓	Started	
	Resilience for County Facilities and External Infrastructure	✓			Early Stage	
	Fleet and Transit		✓	✓	Started	
	Zero Waste and Sustainable Purchasing and Procurement		✓	✓	Started	
Group 6 Data and	Data and Map Updates	✓	✓	✓	Steady Progress	
Research	Climate-Related Research	✓			Started	

Group 1 Highlights: Coordination, Funding, Legislation

Coordination, Funding, Legislation

Development Codes, Plans, Policies

Community
Services,
Education,
Engagement,
Incentives

Natural Resources

County
Facilities and
Operations

Data and Research

Interagency and Regional Coordination and Capacity Building

- 150+ staff from 25+ county agencies are involved
- Customized trainings provided for agencies
- Aligning climate plans with Strategic Plan, Hazard Mitigation Plan, Health plans
- Coordinating with neighboring jurisdictions, authorities, other levels of gov



Funding Opportunities

- Most strategies are implemented through existing programs and staff
- Fund 30015 Environmental and Energy Programs
- EIP, Plastic Bag Tax, EECBG (DOE grant pending)
- Federal grant applications support needed
 - EPA EJ G2G for Resilience Hubs (Not awarded in 2023; annual program)
 - Charging and Fueling Infrastructure Grant (Not awarded 2023; annual)
 - Climate Pollution Reduction Grant (Pursuing through MWCOG)
 - Climate Justice Community Change Grants (Pursuing)

State-level Proposals Actions:

- Legislative monitoring and analysis
- Building Code upgrades sought for energy efficiency and resilience





Group 3 Highlights: for Residents

Coordination, Funding, Legislation

Development Codes, Plans, Policies

Community Services, Aid, Engagement, Incentives

Natural Resources

County
Facilities and
Operations

Data and Research

Public Information and Outreach

- ✓ Updated website with:
 - Link to EPA Carbon Footprint Calculator
 - Climate Action Dashboard
- ✓ Climate Action Checklists
- ✓ Fact sheets and resources in multiple languages
- ✓ Videos with testimonials from Fairfax County residents
- ✓ Informational campaigns for:
 - Solarize VA & Capital Area Solar Switch
 - Green Business Partners
 - Charge Up Fairfax
 - Energy Conservation Assistance Program





Group 3 Highlights: for Residents Cont.

Coordination, Funding, Legislation

Development Codes, Plans, Policies

Community Services, Aid, Engagement, Incentives

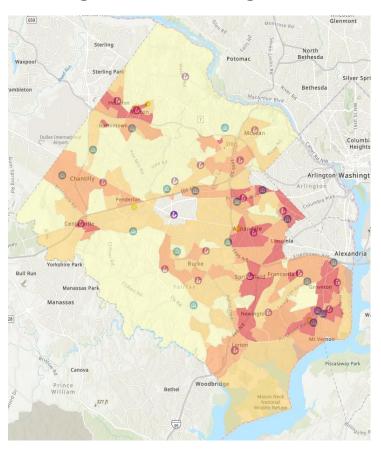
Natural Resources

County
Facilities and
Operations

Data and Research

Extreme Heat Services

Cooling Centers, Cooling Assistance, UHI Mapping, Cool Roofs & Pavements, Heat Alerts



1,452

Air conditioning service requests met for homes in 2023

27,000

Supplies distributed from Cooling Centers

47

Upgraded official Cooling Centers

- Temperature data, heat island mapping
- Heat vulnerability & needs assessments
- Cooling Assistance for those who can't afford AC
- Guidance for outdoor workers, outdoor sports being developed
- Guidance on cool roofs, cool pavements, design strategies

























Group 3 Highlights: for Businesses and Associations

Coordination, Funding, Legislation

Development Codes, Plans, Policies

Community
Services, Aid,
Engagement,
Incentives

Natural Resources

County
Facilities and
Operations

Data and Research

Charge Up Fairfax

Program helps community associations access electric vehicle charging for residents and their guests. 10 communities engaged in pilot; new application round to come in May 2024.



Green Business Partners

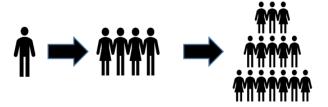
Growing network of private sector Leaders, Members, and Allies learning about sustainability and sharing experiences in climate action. Participants range from sole proprietorships to Fortune 100 companies.



Non-Profits and Faith Communities

Expanding relationship with Faith Alliance for Climate Solutions on climate action in houses of worship; multiple joint webinars; supported federal grant application won by FACS.





Group 5 Highlights: For County Government

Coordination, Funding, Legislation

Development Codes, Plans, Policies

Community
Services, Aid,
Engagement,
Incentives

Natural Resources

County
Facilities and
Operations

Data and Research

- √ 44 county buildings are LEED certified
 - Woodlawn Fire Station Platinum in 2023
 - 18 certified LEED Gold county buildings
- ✓ **13 energy retrofits completed** since 2021 OES adoption
 - o **3** completed in 2023, **4+** to be completed in 2024
- √ 5 county buildings with rooftop solar
 - o **20+** additional planned by end of 2025
- √ 306 EVs and hybrid vehicles in the fleet
 - 83 Electric & 223 Hybrid Vehicles, increasing yearly
 - o Includes **two new** electric trash trucks in 2023
- **✓ 110 EV charging ports on county government property**
 - More coming at new and existing facilities in 2024, including this Government Center





Priorities for CY 2024

Emissions reduction is a global effort. Enhancing resilience is a very local activity.

- For emissions reduction: Identify and quantify gaps in our road to carbon neutrality
 - Federal and state role
 - Market drivers and trends (e.g. electric vehicle manufacturing)
 - Greater visibility and participation by the private sector in Fairfax
- For resilience: build on existing policy, public services, capital improvements, and community outreach
 - Flood risk reduction, heat risk reduction, storm resilience

For both:

- Grow community-facing programs at broader scale
- Enhance visibility of activity, data, and results

FY2025 Funding