Public Safety Program Area Summary

Overview

Residents of Fairfax County benefit from a high level of public safety that enhances the quality of life and makes the County a desirable place to live and work. The agencies that compose this program area include: the Police Department, Fire and Rescue Department, Office of the Sheriff, Juvenile and Domestic Relations District Court, Office of Emergency Management, Department of Cable and Consumer Services, Land Development Services, Department of Code Compliance, and Department of Animal Sheltering. Public safety is enhanced by the active and timely response of the agencies in this area, as well as their development of a strong capacity to respond using agency assets, volunteers, and in collaboration with other local and



County General Fund Disbursements

regional responders. In addition, though not part of the Public Safety Program Area, the positions in Fund 40090, E-911, serve an integral role in the public safety system as they provide and maintain highly professional and responsive 9-1-1 emergency and non-emergency communication services.

In large part due to the Police Department's performance, the County's crime rate is among the lowest in the country for urban areas. One main reason for this is the establishment of focused and collaborative partnerships between the police and the community. The department is focused on, and committed to, aligning available resources to maintain operational capacity in performance of the core mission, which is to protect people and property. The most basic service provided by the department is to respond to calls for service. A priority is placed on ensuring patrol areas have adequate coverage to manage the number of calls for service at all times. In addition, the department maintains a number of highly-specialized units, such as SWAT, Motors, Marine, Helicopter, K9, and Explosive Ordinance Disposal (EOD), which are critical to respond quickly and mitigate serious threats to public safety.

Likewise, the Fire and Rescue Department (FRD) is dedicated to ensuring a safe and secure environment for County residents. FRD currently operates 38 fire stations, which are staffed full-time by County personnel with supplemental services provided by volunteers. The department operates from an "all-hazards" platform and serves Fairfax County and its residents by suppressing fires; providing advanced life support; pre-hospital emergency medical care; rescue operations (i.e. searching for and rescuing persons who become trapped in fires, and extrication from vehicle accidents); and special operations, including the release or spill of hazardous materials, technical rescue (i.e. swift water rescue, building or trench collapse, high angle or rope rescue), marine operations (i.e. water rescue, boat fires, fuel spills), and performing emergency planning. FRD has one of the few urban search and rescue teams in the country that partner with the U.S. Federal Emergency Management Agency (FEMA) and the U.S. State Department to provide emergency response support in national and international disasters. The County is fully reimbursed for such activations and its residents benefit from highly trained and experienced personnel.

The Office of the Sheriff is responsible for managing the Fairfax County Adult Detention Center (ADC) and Pre-Release Center, providing security in all courthouses and in the judicial complex, and serving civil process and executions. For two decades, the ADC has earned accreditation by both the American Correctional Association (ACA) and the National Commission on Correctional Health Care. Both accreditations play a vital role in protecting the County's assets by minimizing potential lawsuits, as well as ensuring accountability to the public. The ACA accreditation marks the longest-running certification for adult jails in the United States.

Public Safety Program Area Summary

The Fairfax County Juvenile and Domestic Relations District Court (JDRC) is responsible for adjudicating juvenile matters, offenses committed by adults against juveniles, and family matters except divorce. The Court offers comprehensive probation and residential services for delinquent youth under the legal age of 18 who live in Fairfax County, the City of Fairfax and the towns of Herndon, Vienna and Clifton. In addition, the Court provides services to adults in these jurisdictions who are experiencing domestic and/or familial difficulties that are amenable to unofficial arbitration, counseling or legal intervention. The Court also provides probation services required in addressing adult criminal complaints for offenses committed against juveniles unrelated to them.

The Office of Emergency Management (OEM) provides emergency management services with major areas of focus including emergency management planning and policy; the countywide emergency training and exercise program; public preparedness and education; and enhancement of response and recovery capabilities. OEM is committed to preparing for, responding to, recovering from, and mitigating new and challenging threats, particularly from identified hazards which could have an adverse impact to Fairfax County and the surrounding areas. OEM coordinates the emergency management activities of all Fairfax County agencies, as well as the Metropolitan Washington Council of Governments, the Northern Virginia Regional Commission, private organizations, and other local, state and federal agencies. OEM provides vision, direction and subject matter expertise in the field of emergency management in order to heighten the County's state of emergency readiness.

Land Development Services (LDS) provides regulatory services to protect the health, safety, welfare, and the environment for those who live, work, and visit Fairfax County. This is accomplished through effectively regulating land development and building construction. LDS enforces environmental protection standards set forth in applicable codes for land development and building construction such as the Virginia Uniform Statewide Building Code, the International Code Council's family of construction codes, state laws and regulations, Fairfax County ordinances, and the Public Facilities Manual. LDS is composed of four divisions: Building Code Services (BCS), included in the County's Public Safety Program Area, as well as Site Development Services (SDS), Code Development and Compliance (CDC), and Business Support Services (BSS), all included in the County's Community Development Program Area. The Public Safety Program Area is responsible for the plan review, permitting and inspection of new and existing structures.

The Department of Code Compliance (DCC) serves as an adaptable, accountable, multi-code enforcement organization within a unified leadership/management structure that responds effectively and efficiently toward building and sustaining neighborhoods and communities. DCC is able to enforce multiple codes, including Zoning, Property Maintenance, Building, Fire and Health. This authority allows the County to more effectively resolve complaints and to take action on new or emerging code enforcement problems.

The Department of Animal Sheltering serves as both an animal shelter and an animal resource center for the citizens of Fairfax County. The shelter has robust volunteer, foster, and community outreach programs and a strong social media presence. The vision for the animal shelter is to ensure that no adoptable, treatable, or rehabilitatable companion animal is euthanized for lack of space or lack of other resources.

Program Area Summary by Category

Category	FY 2019 Actual	FY 2020 Adopted	FY 2020 Revised	FY 2021 Advertised		
FUNDING						
Expenditures:						
Personnel Services	\$423,695,980	\$461,584,452	\$459,624,036	\$482,214,836		
Operating Expenses	79,917,436	74,477,592	85,552,344	78,084,875		
Capital Equipment	2,273,334	266,734	3,943,965	304,565		
Subtotal	\$505,886,750	\$536,328,778	\$549,120,345	\$560,604,276		
Less:						
Recovered Costs	(\$744,059)	(\$697,406)	(\$697,406)	(\$697,406)		
Total Expenditures	\$505,142,691	\$535,631,372	\$548,422,939	\$559,906,870		
Income	\$116,273,884	\$113,168,720	\$114,050,065	\$114,192,790		
NET COST TO THE COUNTY	\$388,868,807	\$422,462,652	\$434,372,874	\$445,714,080		
AUTHORIZED POSITIONS/FULL-TIME EQUIVALENT (FTE)						
Regular	4332 / 4330.5	4350 / 4348.5	4375 / 4373.5	4419 / 4417.5		
State	42 / 42	42 / 42	42 / 42	42 / 42		

Program Area Summary by Agency

Agency	FY 2019 Actual	FY 2020 Adopted	FY 2020 Revised	FY 2021 Advertised
Department of Cable and Consumer Services	\$771,763	\$760,719	\$760,719	\$786,807
Land Development Services	13,826,548	12,634,338	12,421,541	14,045,213
Juvenile and Domestic Relations District Court	24,195,433	25,825,193	25,995,932	26,798,013
Police Department	203,408,784	215,438,279	220,985,727	225,962,139
Office of the Sheriff	49,107,686	52,493,261	53,426,809	54,454,386
Fire and Rescue Department	205,305,971	218,989,964	224,397,608	228,088,603
Office of Emergency Management	1,769,631	1,947,864	2,761,448	1,996,116
Department of Animal Sheltering	2,302,336	2,749,929	2,881,198	2,827,102
Department of Code Compliance	4,454,539	4,791,825	4,791,957	4,948,491
Total Expenditures	\$505,142,691	\$535,631,372	\$548,422,939	\$559,906,870

Budget Trends

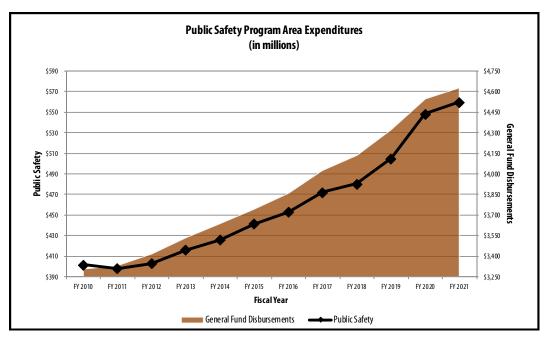
For FY 2021, the funding level of \$559,906,870 for the Public Safety program area comprises 33.2 percent of the total General Fund Direct Expenditures of \$1,685,213,377. This total reflects an increase of \$24,275,498 or 4.5 percent, over the FY 2020 Adopted Budget Plan total of \$535,631,372. This increase is due to several factors, including increases associated with position adjustments noted below, a 2.06 percent market rate adjustment (MRA) for all employees and performance-based and longevity increases for non-uniformed merit employees, both effective July 2020, as well as FY 2021 merit and longevity increases (including the full-year impact of FY 2020 increases) for uniformed employees awarded on the employees' anniversary dates.

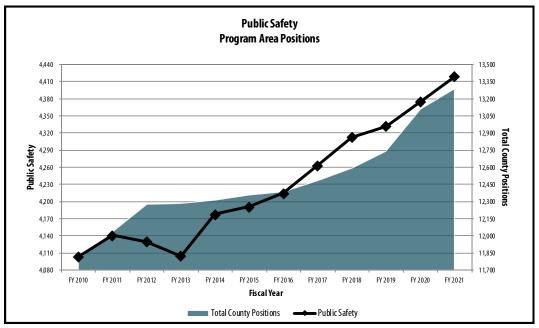
The Public Safety Program Area includes 4,419 positions (not including state positions), an increase of 44/44.0 FTE positions over the *FY 2020 Revised Budget Plan* level. Of this total, 8/8.0 FTE positions are in the Police Department to continue the process of staffing the South County Police Station and 2/2.0 FTE positions are included to support the Body-Worn Camera program. In addition, 5/5.0 FTE positions are associated with the Opioid Task Force, including 2/2.0 FTE positions for the Office of the Sheriff, 2/2.0 FTE positions for the Police Department, and 1/1.0 FTE position for the Juvenile and Domestic Relations Court. Also, 4/4.0 FTE positions are included for the Diversion First initiative, including 2/2.0 FTE positions in the Office of the Sheriff, 1/1.0 FTE position in the Police Department, and 1/1.0 FTE position in the Fire and Rescue Department. The remaining 25/25.0 FTE positions are included in the Fire and Rescue Department to staff the new Scotts Run Fire Station.

Further, the total of 4,419 positions does not include 222/222.0 FTE positions in Fund 40090, E-911, which includes an increase of 6/6.0 FTE positions which include 5/5.0 FTE positions for dispatchers and 1/1.0 FTE position associated with Diversion First. Though not part of the Public Safety Program Area, the positions in Fund 40090 serve an integral role in the public safety system as they provide and maintain highly professional and responsive 9-1-1 emergency and non-emergency communication services.

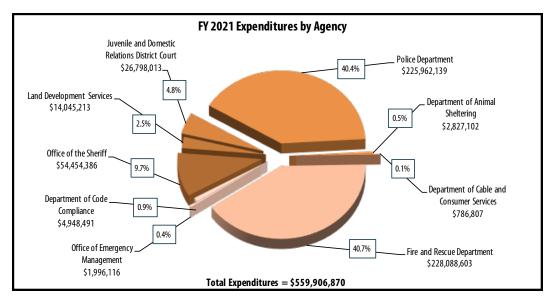
The following charts illustrate funding and position trends for the agencies in this program area compared to countywide expenditure and position trends.

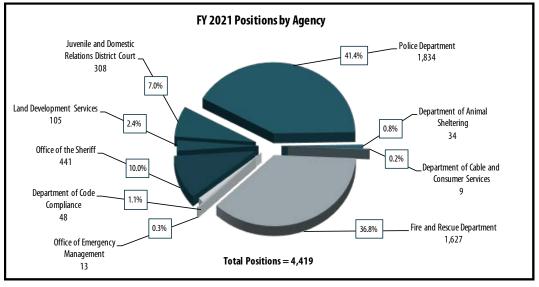
Trends in Expenditures and Positions





Expenditures and Positions by Agency






Benchmarking

Since the FY 2005 Budget, benchmarking data has been included in the annual budget as a means of demonstrating accountability to the public for results achieved. Data is included in each of the Program Area Summaries in Volume 1 (General Fund) and now in Volume 2 (Other Funds) as available. As part of the Countywide Strategic Plan, performance measurement and benchmarking programs will be updated to align data gathering, utilization and presentation across the organization with the Strategic Plan metrics.

Data collected by the Auditor of Public Accounts (APA) for the Commonwealth of Virginia are included here as well. Again, due to the time necessary for data collection and cleaning, FY 2018 represents the most recent year for which data is available. An advantage to including these benchmarks is the comparability. In Virginia, local governments follow stringent guidelines regarding the classification of program area expenses. Cost data is provided annually to the APA for review and compilation in an annual report. Since this data is not prepared by any one jurisdiction, its objectivity is less questionable than if collected by one of the participants. In addition, a standard methodology is consistently followed, allowing comparison over time. For each of the program areas, these comparisons of cost per capita are the first benchmarks shown in these sections.

Data collected by the Metropolitan Washington Council of Governments (MWCOG) Annual Crime and Crime Control Report is also included. This data is collected at a regional level to evaluate crime trends at a regional perspective. Since MWCOG has collected the jurisdiction level data and cleaned it for combination into a common dataset, this data already accounts for differences in reporting and can be used to comparisons as well.



Public Safety Program Area Summary

