

CSB Fiscal Oversight Committee Meeting

Merrifield Center, 8221 Willow Oaks Corporate Drive, Fairfax, VA ROOM 3-314, West

April 15, 2021, 4:00 p.m.

Dial by your location to access live audio of the meeting:

+1 312 626 6799 US (Chicago)	+1 346 248 7799 US (Houston)
+1 646 558 8656 US (New York)	+1 253 215 8782 US (Tacoma)
+1 301 715 8592 US (Washington DC)	+1 669 900 9128 US (San Jose)

Meeting ID: 991 7119 9253 • Passcode: 211046

MEETING AGENDA

1.	Meeting Called to Order	Jennifer Adeli
2.	Matters of the Public	Jennifer Adeli
3.	Amendments to the Meeting Agenda	Jennifer Adeli
4.	Review of March 18, 2021 Meeting Minutes	Jennifer Adeli
5.	Administrative Operations Report	Daryl Washington
6.	<u>Clinical Operations Report</u> A. Client Data Reports and Time to Treatment	Lyn Tomlinson
7.	<u>Financial Status</u> A. Modified Fund Statement B. Variable Revenue Report	Jessica Burris
8.	HR Update A. Position Status	Daryl Washington
9.	Open Discussion	

- 10. <u>Adjourn</u>

CSB Fiscal Oversight Committee Virtual Meeting Minutes March 18, 2021

The Fiscal Oversight Committee of the Fairfax-Falls Church Community Services Board met in regular session at the Merrifield Center, 8221 Willow Oaks Corporate Drive, Fairfax, VA.

Members in Attendance:

In-Person: Chair, Jennifer Adeli; Karen Abraham; Andrew Scalise; Daniel Sherrange; and Sandra Slappey

Remote: Captain Derek DeGeare (Loudoun County)

Members Absent: Bettina Lawton

Staff: Daryl Washington, Lyn Tomlinson, and Jessica Burris

- 1. <u>Meeting called to order.</u> The meeting was called to order at 4:02 p.m.
- 2. <u>Matters of the Public</u> None were presented
- 3. <u>Amendments to the meeting agenda</u> Acknowledging no forthcoming amendments, the agenda was accepted as presented.

4. <u>Review of meeting minutes</u>

The November 12, 2020 meeting minutes were offered for review. Daniel Sherrange made a motion to approve the minutes as presented, which was seconded and approved.

5. Administrative Operations Report

Daryl Washington provided an overview of recent administrative activities, the highlights of which included:

- All CSB sites continue to be open and operating
- The number of CSB staff testing positive for COVID-19 is 82 with 81 staff having returned to work.
- The renovation of the crisis stabilization facility is anticipated to be complete in April. Services and staff are anticipated to move back to the 16-bed facility by the end of the month. This move will also resume capacity at two residential substance use treatment centers with staff from A New Beginning (ANB) moving from Crossroads back to ANB.
- A reminder was offered that STEP-VA (System Transformation Excellence and Performance) is a statewide initiative of nine core services to be provided by all Virginia CSB;'s. Members were encouraged to review the STEP-VA literature provided in the meeting materials. Efforts to establish a regional call center were highlighted.

6. Clinical Operations Report

Lyn Tomlinson provided the clinical operation update, including:

CSB Fiscal Oversight Committee Virtual Meeting Minutes March 18, 2021

- The recently revised quarterly reports for individuals served daily and time to treatment charts were reviewed. A slight decrease for wait times in residential substance abuse treatment was reported. While an overall increase in wait times for behavioral health outpatient was also reported. This increase was further impacted by an increase in individuals seeking services. It was further noted that most individuals are requesting screening via telehealth. Ms. Tomlinson confirmed that staff vacancies continue to be the primary impact.
- Members were encouraged to consider the data provided and determine if any changes to the data may be wanted.

7. Financial Status

Jessica Burris provided an overview of the financial reports, some highlights included:

- A. Modified Fund Statement
 - Noting no significant changes, Ms. Burris confirmed that this report does not yet include the realignment of approximately \$4.5M from Operating to Compensation & Fringe discussed at previous meetings. The next statement will include revised projections related to the end of the third quarter. Members were asked to consider the current reports and data provided and determine if additional or alternative data may be more useful.
- B. Variable Revenue Report
 - Variable revenue has increased following improved monitoring and processing of claims for the larger insurance payers including Anthem, Aetna, Kaiser, and Magellan.

8. <u>Human Resources (HR) Update</u>

Daryl Washington provided highlights of the HR update report. It was confirmed that various options to address concerns with recruitment and retention are being considered. These include bonuses for referral, retention, and sign on (newly proposed). Additional matters of concern include streamlining the internal hiring and onboarding process. Proposed solutions include contracting with HR firms.

Daniel Herr has accepted the position of CSB Deputy Director for Administrative Operations. His start date is Monday, March 29, 2021

There being no further business to come before the Board, the meeting was adjourned at 5:39 p.m.

Action Items/Responsible Party Required Prior to Next Meeting:

CSB Staff: The Committee requested data on suicides/overdoses be added to the clinical operations reports.

CSB Staff: The Committee requested to add tracking of individuals during time to treatment including the number of individuals who may drop off the wait list.

CSB Staff: The Committee requested reporting for individuals on the DD wait list to include individuals by priority category, length of time, and variance from norms.

CSB Fiscal Oversight Committee Virtual Meeting Minutes March 18, 2021

CSB Staff: The Committee requested updates to the contracting/directly provided recruitment and retention efforts.

Issues to Communicate to CSB Board:

Agenda Items for Next Meeting:

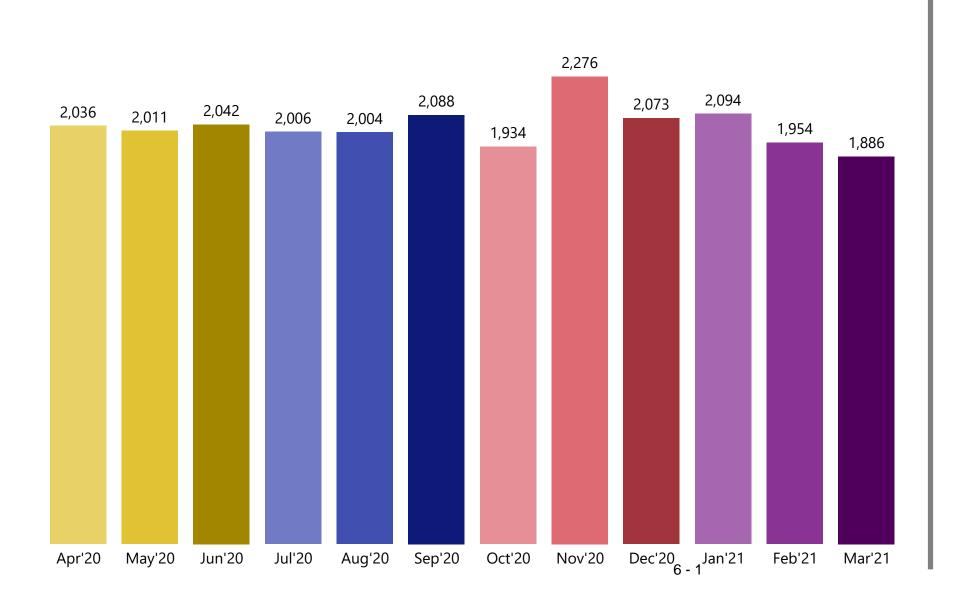
<u>Next Scheduled Fiscal Oversight Committee meeting</u> Thursday, April 15, 4:00 p.m. Merrifield Center, 8221 Willow Oaks Corporate Drive, Fairfax, VA Room 3-314, West

Date Approved

Clerk to the Board

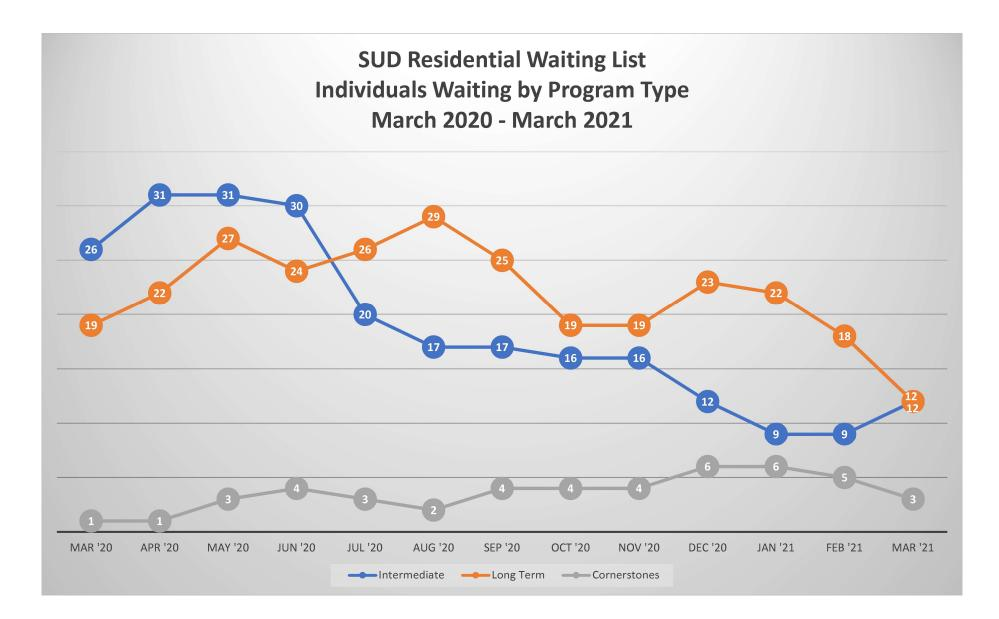
Agency Wide - Average Clients Served per Day

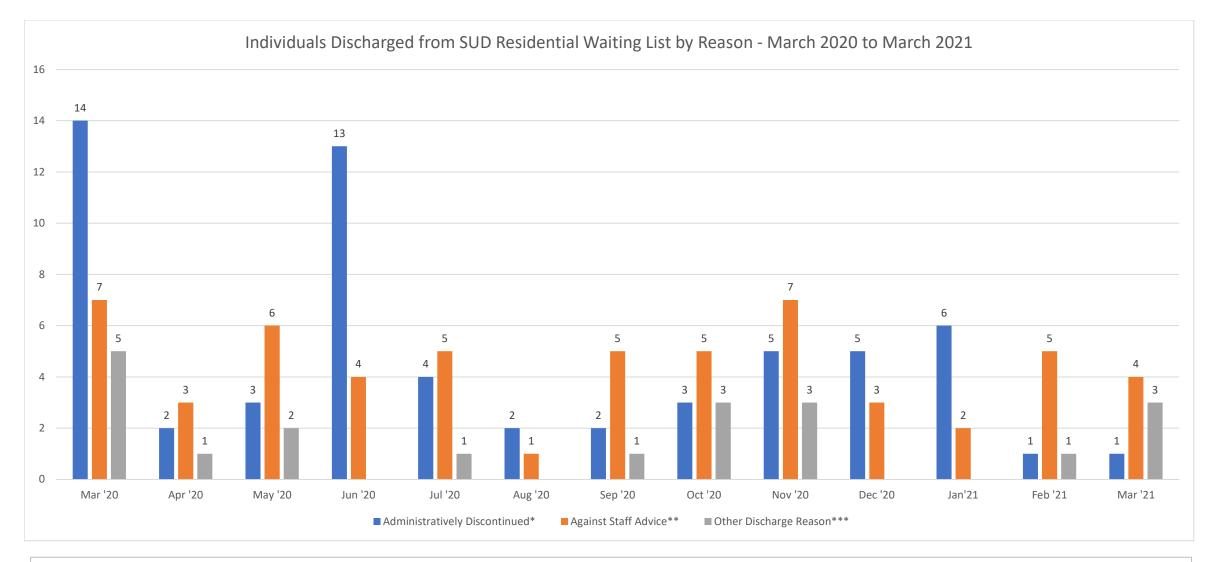
Excludes Emergency & Residential



Current Month (week ending)



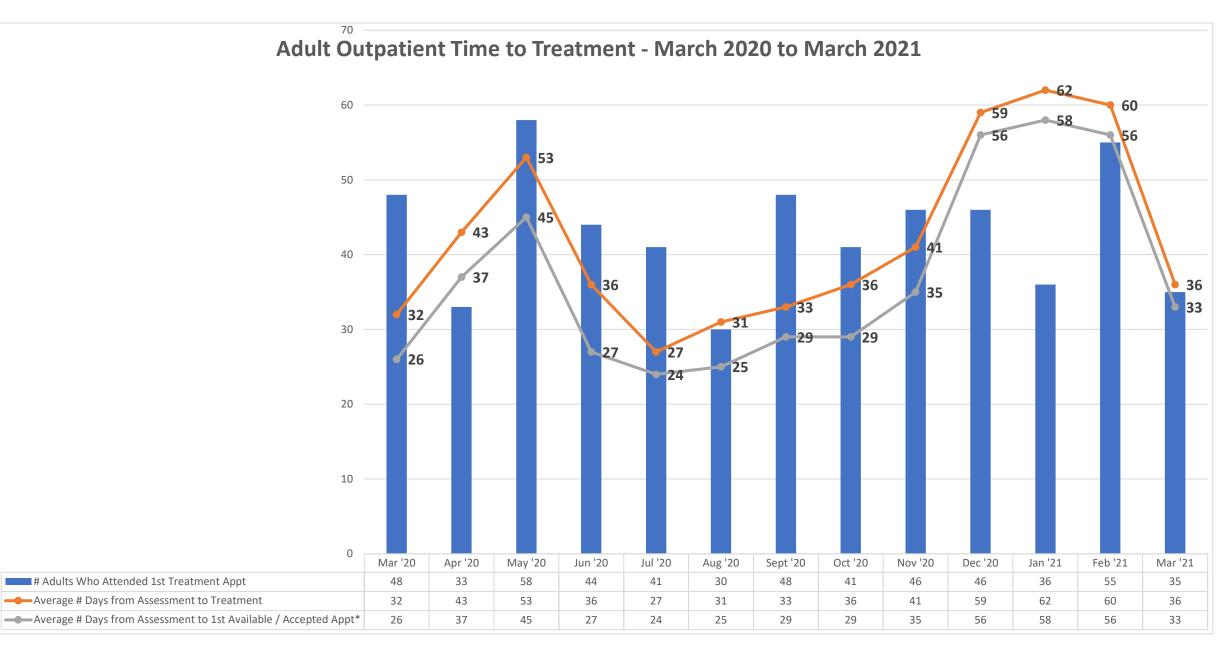




*Administratively Discontinued - Staff attempted to contact individual to arrange residential admission, but individual did not respond to outreach attempts

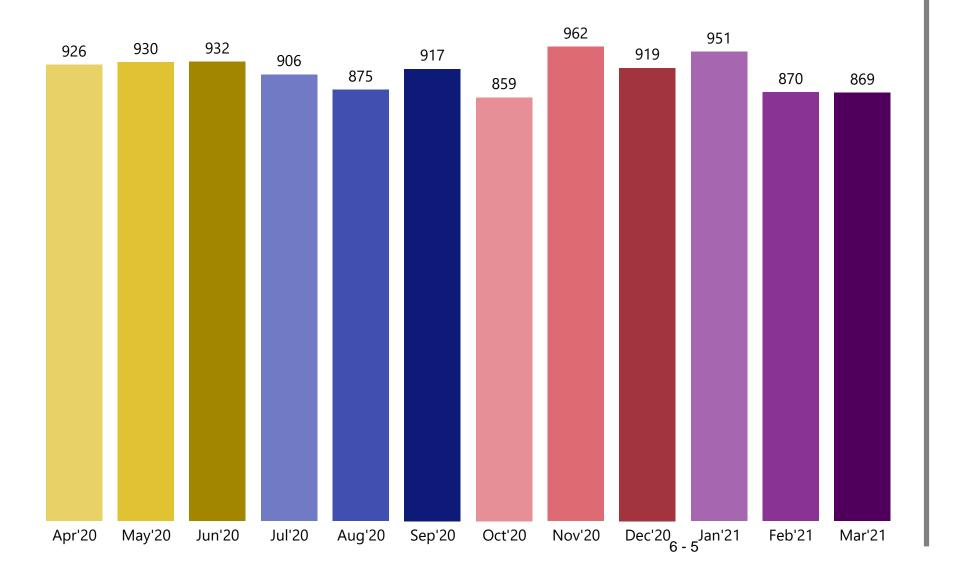
**Against Staff Advice - Individual was contacted for residential admission, but individual refused services. Roughly 30% of individuals who refused services indicated they would be participating in alternate treatment services (CSB or private outpatient treatment or private residential treatment)

***Other Discharge Reason - incarceration (10); individual died (1); moved/referred out (5); non-compliance - legal or safety issues prevented admission (4) Numbers in parenthesis indicate the total number of clients discharged for each of the "Other" reasons during the reporting period.



*Average number of days from Assessment to Date of First Available Appointment (if known) OR from Assessment to Date of First Accepted Appointment

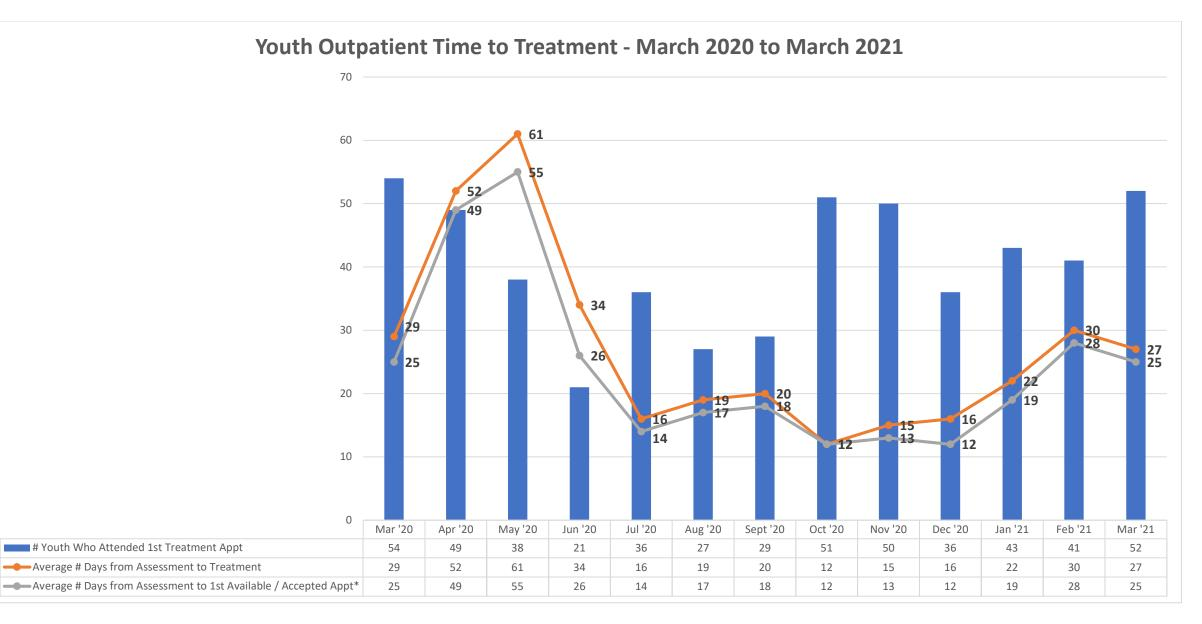
BH Outpatient - Average Clients Served per Day



Current Month (week ending)



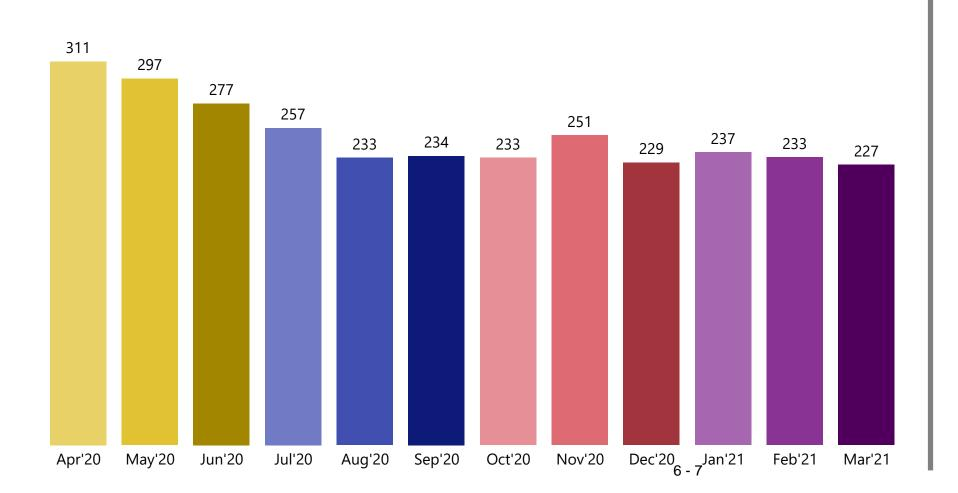
Apr 3



*Average number of days from Assessment to Date of First Available Appointment (if known) OR from Assessment to Date of First Accepted Appointment

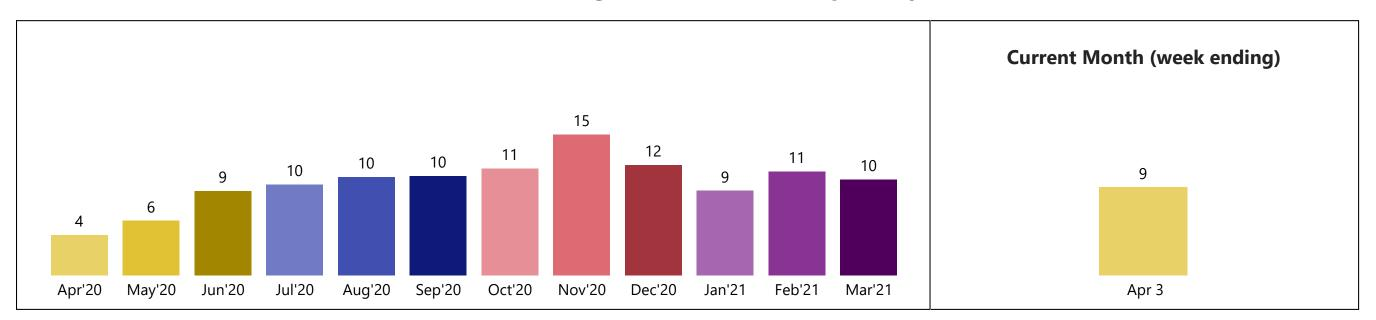
Youth Outpatient - Average Clients Served per Day

Current Month (week ending)

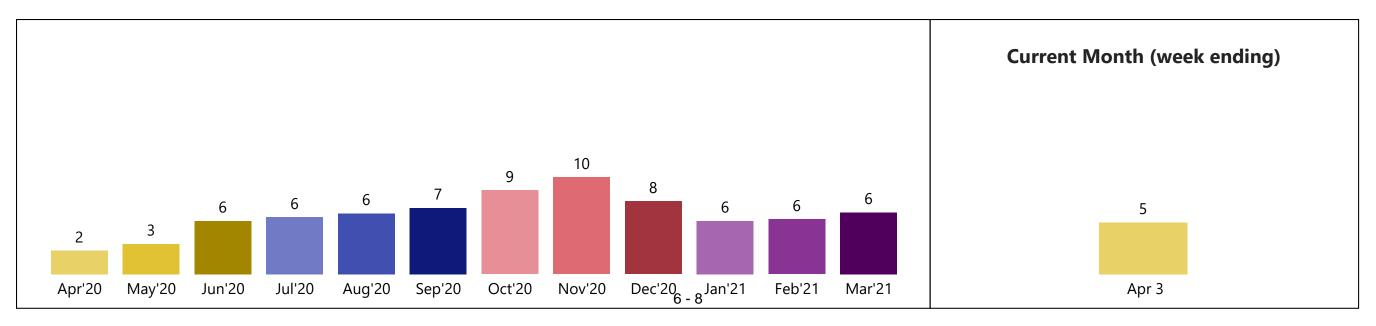




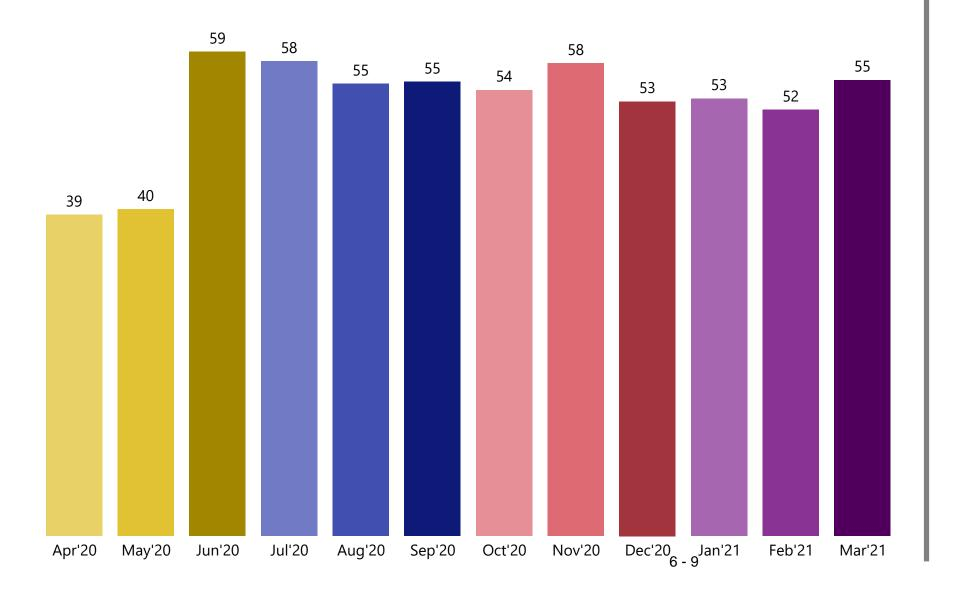
EAR - Average Clients Screened per Day



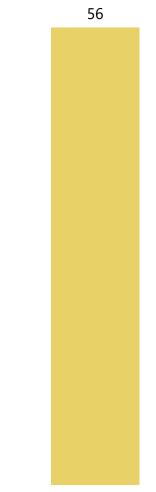
EAR - Average Clients Assessed per Day



Emergency - Average Clients Served per Day



Current Month (week ending)



Fairfax-Falls Church Community Services Board Fund 40040 Statement MARCH FY 2021

	FY 2021 Approved Budget	FY 2021 REVISED Budget ¹¹	FY 2021 YTD Budget	FY 2021 Actuals Thru March 2021	Variance from YTD Budget	FY 2021 Projection	
Beginning Balance	26,138,124	26,138,124				26,138,124	
F Fairfax City	2,218,100	2,218,100	1,663,575	1,663,575	-	2,218,100	
F Falls Church City	1,005,368	1,005,368	754,026	754,026	-	1,005,368	
F State DBHDS ¹	7,527,316	7,527,316	5,645,487	6,189,421	543,934	7,527,316	
F Federal Pass Thru SAPT Block Grant	4,053,659	4,053,659	3,040,244	3,227,994	187,750	4,053,659	
V Direct Federal Food Stamps	154,982	154,982	116,237	36,779	(79,458)	154,982	
V Program/Client Fees	3,994,251	3,994,251	2,995,688	3,230,259	234,571	4,429,480	
V CSA	858,673	858,673	644,005	450,143	(193,862)	696,514	
V Medicaid Option	12,518,068	12,518,068	9,388,551	6,308,800	(3,079,751)	9,123,261	
V Medicaid Waiver	2,962,684	2,962,684	2,222,013	5,540,369	3,318,356	7,375,919	
V Miscellaneous	14,100	14,100	10,575	98,999	88,424	395,998	
Non-County Revenue	35,307,201	35,307,201	26,480,401	27,500,365	1,019,964	36,980,596	
General Fund Transfer	147,554,569	147,554,569	147,554,569	147,554,569	-	147,554,569	
Total Available	208,999,894	208,999,894	174,034,970	175,054,934	1,019,964	210,673,289	
Compensation ²	84,104,115	87,693,231	64,695,473	59,094,094	5,601,379	83,697,551	
Fringe Benefits ³	37,187,394	37,993,964	28,605,688	25,071,917	3,533,771	35,208,696	
Operating ⁴	69,145,965	64,540,059	51,859,474	36,381,569	15,477,905	57,611,039	
Recovered Cost (WPFO)	(1,738,980)	(1,568,760)	(1,304,235)	(784,793)	(519,442)	(1,738,980)	
Capital	76,469	116,469	57,352	67,210	(9,858)	76,469	
Transfer Out	1,500,000	1,500,000	1,500,000	1,500,000	-	1,500,000	
Total Disbursements	190,274,963	190,274,963	145,413,751	121,329,996	24,083,755	176,354,776	
Ending Balance	18,724,931	18,724,931				34,318,513	
DD MW Redesign Reserve ⁵	2,500,000	2,500,000		2,500,000		2,500,000	
Medicaid Replacement Reserve ⁶	2,800,000	2,800,000		2,800,000		2,800,000	
Opioid Epidemic MAT Reserve ⁷	300,000	300,000		300,000		300,000	
Diversion First Reserve ⁸	3,329,234	3,329,234		3,329,234		3,329,234	
COVID Revenue Impact Reserve ⁹	2,000,000	2,000,000		2,000,000		2,000,000	
Electronic Health Record Reserve ¹⁰	3,000,000	3,000,000		3,000,000		3,000,000	
Unreserved Balance	4,795,697	4,795,697				20,389,279	

Key

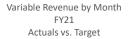
F Fixed Annual Allocations

V Variable Revenue based on number of services provided and total billing collections

Comments

- 1 FY21 Budget for State Funds Due to Medicaid Expansion, DBHDS reduced our revenue by ~\$4.4M.
- 2-4 FY21 Expenditures budget has not been adjusted for FY20 budget realignment exercise, therefore compensation and benefits budgets are understated and operating budget is overstated. Operating Budget now includes FY20 Carryover Request of \$5.8M for encumbrances, of which \$250K is allocated from Diversion First Reserve to cover costs associated with medical clearances.
 - 5 The DD Medicaid Waiver Redesign Reserve ensures the County has sufficient funding to provide services to individuals with developmental disabilities in the event of greater than anticipated costs due to the Medicaid Waiver Redesign effective. July 1. 2016.
 - 6 The Medicaid Replacement Reserve, for the implementation of Medicaid Expansion to a potential 600 consumers and will provide support with the transition of funding from the State support to Medicaid fees.
 - 7 The Opioid Use Epidemic Reserve provides flexibility, consistent with the Board of Supervisors' FY 2018-FY 2019 Budget Guidance, as the County continues to work with national, state, and regional partners on strategies to combat the opioid epidemic.
 - 8 The Diversion First Reserve represents one-time savings that were realized in FY 2017 as a result of longer than anticipated recruitment times to fill new positions and savings in operating expenses to pay for medical clearances. This funding will be reallocated as part of a future budget process based on priorities identified by the Board of Supervisors. This reserve has been reduced by \$250K at FY20 Carryover for costs associated with medical clearances.
 - 9 As a result of COVID-19, the CSB is forecasting a negative impact to variable revenue in FY21. Since COVID-19 began, the CSB has seen a decline in services provided to our clients, resulting in less billable revenue (since April 2020, there's been a 40% decrease in billable revenue). We anticipate this being an ongoing issue until there is a vaccine or other factor that would allow the CSB to operate at full capacity.
- 10 Establish a reserve of \$3,000,000 for the implementation of a new electronic health record. The current electronic health record contract with the incumbent Credible will end on August 24, 2021. Even though we have 5-year renewal option year to exercise, the CSB elected to move forward with procuring a new EHR that can support the current and future agency behavioral health requirements. This primary procurement vehicle was the HCSIS procurement released in August 14, 2018 looking for a single EHR vendor to support Health Department and CSB requirements and to promote moving to an integrated healthcare platform. The final HCSIS down-select resulted in two possible vendors and no single vendor solution. The needs of our CSB dictates a progressive and more stable EHR platform capable of aligning itself with the future of our CSB. EHR platforms routinely become obsolete base on growing innovations in technology. We have been with our current incumbent vendor since March 2011.
- 11 FY21 REVISED Budget represents the budget realignment to move ~\$4.5M from Operating Expenses Budget to Compensation and Fringe Budget. This is consistent with the FY20 Budget Realignment exercise, which in collaboration with DMB, we strategically allocated ongoing Operating savings to Compensation and Fringe to lower our vacancy threshold to meet ongoing client needs.

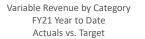
March FY21 YTD Revenue Analysis

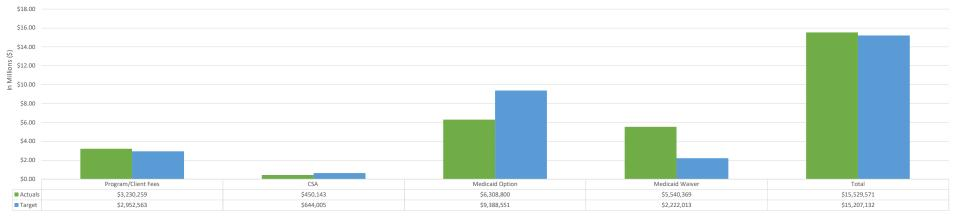




*Target is reflective of expected Medicaid expansion revenue (\$4.4M for FY21)

\$2.50





Fiscal Oversight Committee CSB HR Update – April 5, 2021

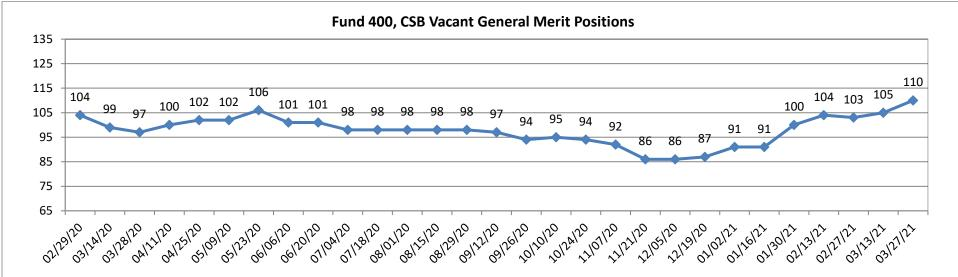


Figure 1: Increase in February 2020 reflects 24 non-merit conversions.

	finctudes all ment positions (all fur																	
Service area / program	Apr	May	Jun	Jul	Aug	Sep	Oct	Nov	Dec	Jan	Feb	March		April				
Emergency Svcs/MCU	5	6	5	3	3	3	3	2	2	3	4.5	3.5	2.5 CIS	3.5	2.5 CIS			
Emergency SVCS/IVICO													1 Peer Support Spec	5.5	1 Peer Support Spec			
	13	13	15	16	14	13	11	7	7	6	10	11	5 BHS II		5 BHS II			
Behavioral Health –													5 BH Sr. Clin	11	3 BH Sr. Clin			
Outpatient Svcs													1 LPN		2 LPN			
															1 BHN Clin/Case Mgr.			
	6	6	6	6	4	3	4	4	4	7	8	9	6 BH Sr. Clin	9	7 BH Sr. Clin			
Youth & Family – Outpatient Svcs													2 BHS II		1 BHS II			
Outpatient Svts													1 BH Mgr.		1 BH Mgr.			
Cumpert Coordination	10	10	15	11	11	10	0	0	0	0	0	8 10	10	10	10	9 DDS II	10	10 DDS II
Support Coordination	16	18	15	11	11	10	8	8	8	8	8		1 DDS III	12	2 DDS III			
	8	8 5	4	6	7	9	9	8	7	9	7	7	5 BHS II	9	8 BHS II			
ADC/ Jail Diversion													1 BH Sr. Clin					
													1 BH Mgr.		1 BH Mgr.			

Vacancies in critical areas* *includes all merit positions (all funds - regular and grant)