Community Strengths



99.6% Feel it is important for their children to graduate from high school.

99.2% Feel it is important for their children to attend college.

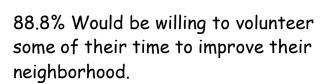
60.8% Know most of their childrens friends very well.



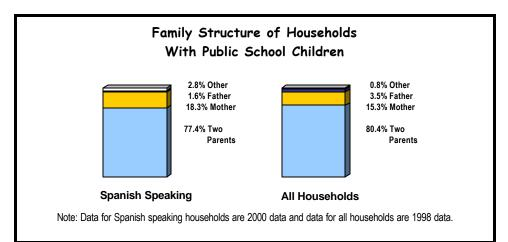


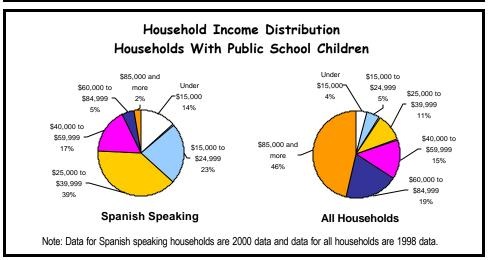
81.7% Believe the people of the United States make their family feel welcome.

91.6% Feel Fairfax County is their home.









Spanish Speaking	All Hhlds.
0.8%	5.9%
9.6%	27.4%
28.7%	41.8%
27.9%	16.4%
33.1%	8.4%
5.18	3.98
2.26	1.87
2.92	2.12
	Speaking

Housing		
	Spanish	All
Monthly Cost	Speaking	Hhlds.
Under \$500	15.8%	3.7%
\$500 to \$774	32.5%	11.3%
\$775 to \$999	25.8%	13.4%
\$1,000 to \$1,249	12.1%	19.3%
\$1,250 to \$1,499	6.3%	16.0%
\$1,500 or more	7.6%	36.4%
Average Rent	\$ 661	\$ 966
Average Owner Cost	\$ 1,036	\$ 1,548
Owner Occupied	44.8%	72.6%

Profile of Spanish Speaking Parents and Guardians

Employment Status		
	Men	Women
Employed	97.5%	77.0%
Unemployed	2.5%	15.2%
Not in Labor Market	0.0%	7.8%

Hours Worked Per Week	Men	Women
20 or Fewer Hours	1.5%	7.9%
21 to 30 Hours	3.0%	20.1%
31 to 40 Hours	53.8%	59.8%
41 to 50 Hours	30.5%	7.9%
More Than 50 Hours	11.2%	4.2%

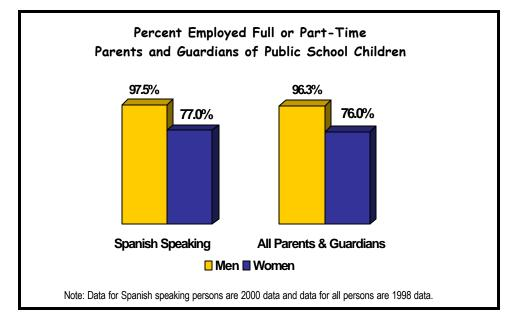
Working Multiple Jobs		
	Men	Women
Work Multiple Jobs	17.9%	11.9%

Citizenship		
	Men	Women
Citizen	20.7%	23.3%
Desire Citizenship	72.0%	72.1%
Don't Want Citizenship	7.3%	4.6%


Educational Attainment		
	Men	Women
Less Than 7th Grade	28.2%	24.7%
7th to 12th Grade	23.3%	24.3%
HS Degree or GED	17.8%	23.5%
Some College	10.4%	8.9%
Associate Degree	7.4%	4.9%
BS Degree	5.9%	8.5%
Post Graduate	5.0%	1.6%
Other	2.0%	3.6%

n Women
% 12.2%
% 23.3%
% 41.6%
% 22.9%

Years in		
Fairfax County		
	Men	Women
Fewer Than 5 Years	25.0%	28.2%
5 To 9 Years	25.5%	31.4%
10 to 14 Years	35.7%	29.4%
15 Years or More	13.8%	11.0%




Note: Data for Spanish speaking households are 2000 data and data for all households are 1998 data.



97.4% Have at least one parent or guardian who is employed.

44.8% Are homeowners.

55.2% Have at least one parent or guardian who speaks English very well or well.



84.1% Desire to improve the English skills of their family members.




26.0% Are able to save money on a regular basis for future needs.

Note: The data in this report are based on a sample of 254 households. The results of this sample are representative of the approximately 9,200 households with children enrolled in Fairfax County Public Schools that indicated their primary language as Spanish. As of January 2000, Fairfax County had a projected 353,400 households.

-airfax County Department of Systems Managemer -or Human Services |2011 Government Center Parkway -airfax, VA 22035



A Community Sampler



Spanish Speaking Households With Public School Children

Department of Systems Management for Human Services Fairfax County, Virginia