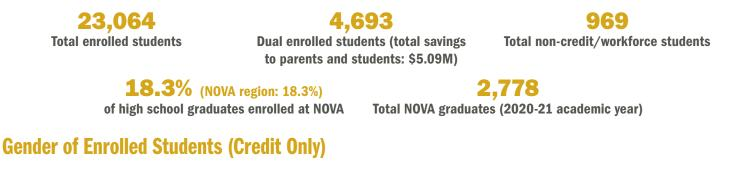
Fairfax County Education Profile 2022

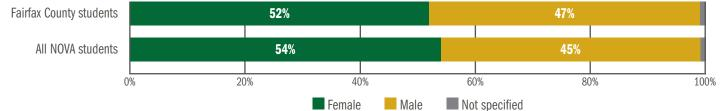
NOVA: Medical Education Campus

II II

NOVA	Total for-credit programs (2022-23)	Associate's degrees	Certificates	Career studies certificates	Non-credit/workforce programs & courses (2021-22)
Offers:	116	63	9	44	164

All data on this page is as of the 2021-22 academic year, unless otherwise specified. Some values may not sum to 100% due to rounding.

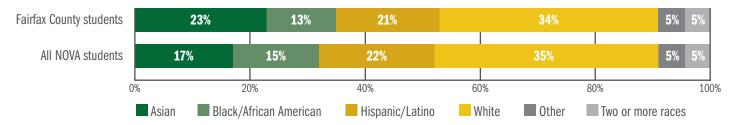




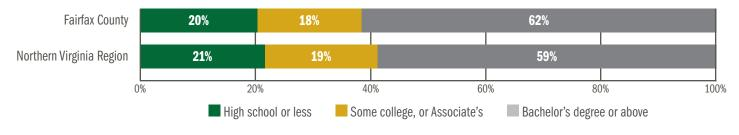
Race/Ethnicity of Enrolled Students (Credit Only)

Northern Virginia

Community College



Educational Attainment of Population Aged 25 Years and Over (2020)



Office of Strategic Insights

www.nvcc.edu/osi | officeofinstitutiona@nvcc.edu

Fairfax County Workforce Profile 2022

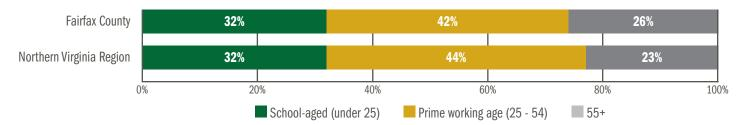
NOVA: Medical Education Campus

10 00

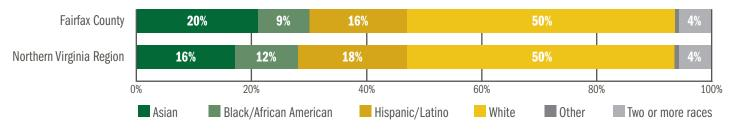
1,139,720 Total population (2021) **38.1** Median age (2020) **593,574** Total employed residents (2021)

1,279 NOVA employee residents

Age of Population (2020)



Race/Ethnicity of Population (2020)



\$124.7 billion

Total GDP (2021)

\$109.4K

GDP per capita (2021) (NOVA Region: \$92.4K)

\$128K

Median household income (2020) (NOVA Region: \$121K)

Number of employers supported

by NOVA Career Services team

	Workers commuting in	Residents commuting out	Residential workers
Fairfax County	61% of employed	53% of residents	39% employed / 47% of residents
Northern Virginia Region	31% of employed	28% of residents	69% employed / 72% of residents

226.353

Total job postings (2021)

3.5%

Unemployment rate (2021 average) (NOVA Region: 3.5%)

Top 5 Employers by Total Job Postings (2021)

Employer	Total Postings (2021)
Leidos	5,345
Booz Allen Hamilton	3,342
General Dynamics	3,142
CACI	3,125
Capital One	2,972

Top 5 Concentrated Industries (2021)

Computer systems design
Money lending/credit intermediation
National security and international affairs
Management and technical consulting
Data processing and hosting

