

AND THE FY 2024-2028 CAPITAL IMPROVEMENT PROGRAM

SLIDES ADAPTED FROM THE COUNTY EXECUTIVE'S PRESENTATION ON FEBRUARY 21, 2023

WWW.FAIRFAXCOUNTY.GOV/BUDGET



FY 2024 ADVERTISED BUDGET CONTEXT

- Budget focuses on stabilizing our "core" our employees and our existing programs
- As with last year, with recruitment and retention challenges continuing, proposal prioritizes compensation for County and Schools employees
- Outsized impact of inflation
- Growth in residential real estate and increased investment earnings drive overall revenue growth

FY 2024 ADVERTISED BUDGET HIGHLIGHTS


- Revenue projections based on existing Real Estate Tax rate of \$1.11 per \$100 of assessed value
 Based on equalization, results in an increase in the average tax bill of just over \$520
- Provides funding to support recurring requests in the School Board's Advertised Budget
 Recommendation does not account for \$12.7 million funding error by State
- Includes funding for the County's compensation program
 - o 2.00% Market Rate Adjustment
 - Performance, Merit and Longevity Increases
 - Adjustments associated with Market Studies
- Supports inflationary and contract rate adjustments and provides for limited, targeted investments for new facilities and other priorities
 Includes no net new positions
- Includes balance of \$90 million for the Board's consideration

STRATEGIC PLAN ANNUAL REPORT

- The first Countywide Strategic Plan Annual Report is now available
 - Outlines progress the County has made towards the proposed strategies in the plan
 - Highlights equity and the importance of continuing to operationalize One Fairfax in the County's work
 - Focuses on efforts to improve the use of data in decision-making and includes information on new data dashboards for Strategic Plan headline metrics

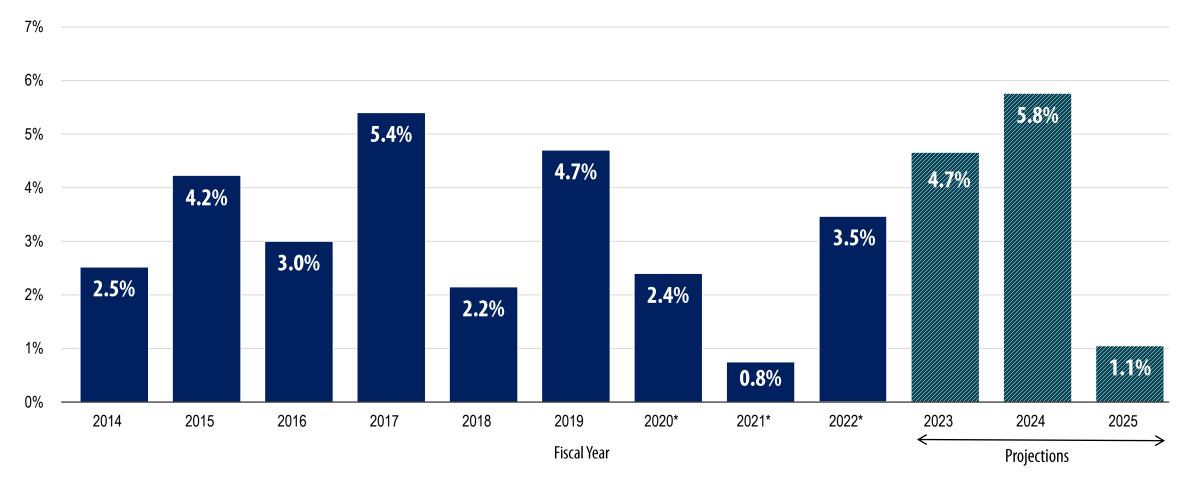






ANNUAL CHANGE IN GENERAL FUND REVENUE

FY 2014 - FY 2025



* Excludes the impact of one-time federal stimulus revenue received in FY 2020, FY 2021, and FY 2022

ANNUAL GROWTH IN MAJOR REVENUE CATEGORIES

(Dollars in millions)	FY 2019	FY 2020 FY 2021		EV 2022			
(Donars in minions)	FT 2019	FT 2020	FT 2021	FY 2022	FY 2023	FY 2024	FY 2025
Real Estate - Current	\$2,786.9	\$2,887.0	\$2,997.9	\$3,049.8	\$3,197.0	\$3,408.8	
Percent Change	5.5%	3.6%	3.8%	1.7%	4.8%	6.6%	0.7%
Personal Property - Current	\$616.1	\$634.8	\$627.6	\$658.6	\$716.7	\$716.7	
Percent Change	1.5%	3.0%	(1.1%)	4.9%	8.8%	0.0%	1.5%
Sales Tax	\$187.0	\$191.1	\$200.8	\$231.1	\$243.0	\$247.8	
Percent Change	2.7%	2.2%	5.1%	15.1%	5.2%	2.0%	2.0%
BPOL - Current	\$167.23	\$173.8	\$171.3	\$184.3	\$191.7	\$191.7	
Percent Change	3.0%	4.0%	(1.5%)	7.6%	4.0%	0.0%	2.0%
Investment Interest	\$69.0	\$64.1	\$23.0	\$17.2	\$64.5	\$113.5	
Percent Change	66.6%	(7.2%)	(64.2%)	(25.1%)	275.2%	76.0%	5.0%
Total General Fund	4.7 %	7.0 %	(1.2%)	3.4%	2.2%	5.8 %	1.1%

REAL ESTATE TAX BASE

The projected value of 1 Penny on the Real Estate tax rate equals \$31.36 million in revenue in FY 2024

The Commercial/ Industrial percentage of the total real estate assessment base decreased from 17.00% in FY 2023 to 16.16% in FY 2024

	2012	2013	2014	2015	2016	2017	2018
Equalization	2.67%	2.53%	2.63%	4.84%	2.40%	1.94%	0.97%
- Residential	2.34	0.71	3.50	6.54	3.39	1.64	0.68
- Nonresidential	3.73	8.21	0.14	(0.10)	(0.60)	2.87	1.85
Growth	0.60	0.74	0.77	0.93	1.06	1.04	0.92
TOTAL	3.27%	3.27%	3.40 %	5.77%	3.46%	2.98 %	1.89 %

	2019	2020	2021	2022	2023	2024	2025 Prelim
Equalization	2.58%	2.45%	2.71%	2.02%	7.72%	5.68%	0.25%
- Residential	2.17	2.36	2.65	4.25	9.57	6.97	0.00
- Nonresidential	3.79	2.71	2.87	(4.05)	2.27	1.65	1.00
Growth	1.01	1.15	1.05	0.86	0.85	0.91	0.40
TOTAL	3.59 %	3.60%	3.76%	2.88 %	8.57 %	6.59 %	0.65%

FY 2024 BUDGET Summary

Net County resources are projected to increase by \$365.46 million

Allocation of resources include:

- \$134.51 million for County priorities
- \$144.26 million for Schools
- \$90.22 million balance for Board Consideration

Schools remain at 52.2% of General Fund Disbursements in FY 2024

County's reserves remain budgeted at target of 10% of General Fund disbursements

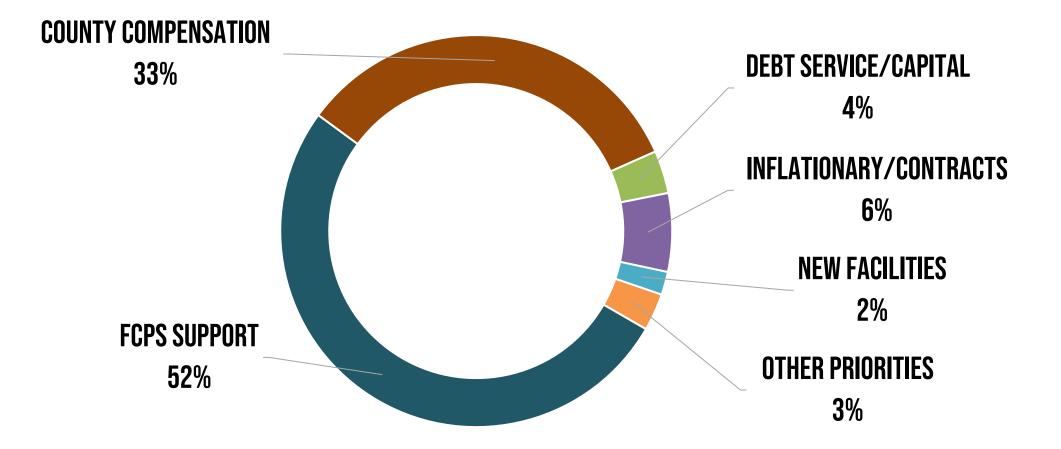
 Reserve requirements are slightly decreased by \$3.53 million

ADJUSTMENTS INCLUDED IN FY 2024 GENERAL FUND BUDGET

(Amounts shown are in millions, net change over FY 2023 Adopted Budget Plan)

Projected Rever	nue Increase					
Revenue Increase at Current Real Estate Tax Rate						
Enhanced Tax Relief for Seniors and Disabled			\$364.46 (\$2.70			
EMS Transport Billing Increase			\$1.99			
Revenues associated with Expenditure Adjustments			\$1.56			
Net Impact of Transfers In						
Total Available						
FY 2024 Requirements						
	County	Schools	Total			
School Operating Support		\$144.10	\$144.10			
County Compensation	\$92.73		\$92.73			
Debt Service/Capital Requirements	\$9.85	\$0.16	\$10.01			
Inflationary/Contract Rate Adjustments	\$18.05		\$18.05			
New Facilities	\$5.31		\$5.31			
Other Priorities	\$8.57		\$8.57			
Subtotal	\$134.51	\$144.26	\$278.77			
Reserve Adjustments			(\$3.53			
Total Uses			\$275.24			
Available Balance for Board Consideration			\$90.22			

ALLOCATION OF NEW SPENDING IN FY 2024 PROPOSAL



SUPPORT FOR FAIRFAX COUNTY PUBLIC SCHOOLS



- Provides funding of \$144.10 million towards the School Operating transfer request included in the School Board's Advertised Budget
- School Board's budget requested increase of \$159.6 million
- Advertised budget includes:
 - × \$84 million in increased sales tax and state aid
 - Projected revenues do not account for \$12.7 million state error
 - × 3% Market Scale Adjustment for all employees and Step Increases for eligible employees
 - ▼ Salary scale extension of one step
 - ▲ 1% retention bonus
- An additional \$0.16 million is for School debt service requirements



COUNTY COMPENSATION



- Market Rate Adjustment of 2.00%
 - Calculated rate was 5.44%
 - The County's living wage increases to \$16.22 per hour
- Performance, Merit and Longevity increases
- Average increases of 4.06% for non-uniformed merit employees and 4.39% for uniformed merit employees
- Includes adjustments for market study benchmark results
 Increases are recommended to be accelerated

COUNTY COMPENSATION (CONTINUED)

- Benefits increases are primarily driven by required increases in the employer contribution rates for all three retirement systems
 - General Fund impact totals \$24.9 million
 - All systems had returns below the assumed rate of return of 6.75%
 As of June 30, 2022, funded ratios range from 72.1% to 81.8%
- Based on position vacancies, some savings in benefits are projected to offset retirement increases
- Savings in County contributions for OPEB are realized
 As of June 30, 2022, OPEB Plan is near fully funded, with funded ratio of 97.5%

FY 2024 BUDGET Summary

Net County resources are projected to increase by \$365.46 million

Allocation of resources include:

- \$134.51 million for County priorities
- \$144.26 million for Schools
- \$90.22 million balance for Board Consideration

Schools remain at 52.2% of General Fund Disbursements in FY 2024

County's reserves remain budgeted at target of 10% of General Fund disbursements

 Reserve requirements are slightly decreased by \$3.53 million

ADJUSTMENTS INCLUDED IN FY 2024 GENERAL FUND BUDGET

(Amounts shown are in millions, net change over FY 2023 Adopted Budget Plan)

Projected Revenue Increase						
Revenue Increase at Current Real Estate Tax Rate						
Enhanced Tax Relief for Seniors and Disabled			(\$2.70			
EMS Transport Billing Increase			\$1.99			
Revenues associated with Expenditure Adjustments			\$1.56			
Net Impact of Transfers In			\$0.15			
Total Available						
FY 2024 Requirements						
	County	Schools	Total			
School Operating Support		\$144.10	\$144.10			
County Compensation	\$92.73		\$92.73			
Debt Service/Capital Requirements	\$9.85	\$0.16	\$10.01			
Inflationary/Contract Rate Adjustments	\$18.05		\$18.05			
New Facilities	\$5.31		\$5.31			
Other Priorities	\$8.57		\$8.57			
Subtotal	\$134.51	\$144.26	\$278.77			
Reserve Adjustments			(\$3.53			
Total Uses			\$275.24			
Available Balance for Board Consideration			\$90.22			

BOND REFERENDUM PLAN

FY 2024-FY 2028 CIP Bond Referendum Plan

Year	Category	Description				
Fall 2023	Schools	Capital Enhancement, Renova	Capital Enhancement, Renovation, Infrastructure Management			
Fall 2024	County	Public Safety\$168 milTransportation\$180 mil	Fox Mill Fire Station, Oakton Fire Station, Tysons Fire Station, Mt. Vernon Police Station, Criminal Justice Academy Metro Contribution	\$348 mil		
Fall 2025	Schools	Capital Enhancement, Renova	tion, Infrastructure Management	\$460 mil		
Fall 2026	County	Human Services\$125 milLibraries\$44 milParks\$180 mil	Early Childhood Facilities, Tim Harmon Campus, Springfield Community Resource Center Centreville Regional, Herndon Fortnightly Community, Kings Park Community County Park Authority	\$349 mil		
Fall 2027	Schools	Capital Enhancement, Renova	tion, Infrastructure Management	\$460 mil		

LOOKING FORWARD

- Staff will continue to monitor revenues and General Assembly actions and will return to the Board with additional recommendations as part of the Add-On package in April
- Three upcoming Budget Committee meetings (February 28, March 14, March 28) to discuss budget issues in more detail
- Looking ahead to FY 2025....
 - Trajectory of interest rates and inflation could have multiple impacts on budget
 Elevated mortgage rates expected to further soften residential real estate market
 Focus will continue to be on attracting and retaining employees
 First budget developed following collective bargaining agreements

HOW TO PROVIDE INPUT ON THE FY 2024 BUDGET

• To learn more about participating in the budget public hearings, call the Clerk to the Board's Office at (703) 324-3151 (TTY 711) or to access the form at:

www.fairfaxcounty.gov/bosclerk/speakers-form

- The public can send written testimony or communicate with the Clerk's Office by email at: <u>clerktothebos@fairfaxcounty.gov</u>.
- Residents can also provide testimony by phone, in person, or by submitting written or video testimony.
- The entire <u>FY 2024 Advertised Budget Plan</u> and the <u>FY 2024-FY 2028 Capital Improvement</u> <u>Program</u> are available online at:

www.fairfaxcounty.gov/budget

FY 2024 BUDGET TIMELINE

- February 21, 2023 County Executive presents FY 2024 Advertised Budget Plan
- February 23, 2023 School Board adopts FY 2024 Advertised Budget
- February 28, 2023 Joint Board of Supervisors/School Board Budget Committee Meeting
- March 7, 2023 Board of Supervisors authorizes advertisement of FY 2024 tax rates
- March 21, 2023 Board of Supervisors authorizes advertisement of *FY* 2023 *Third Quarter Review*
- April 11-13, 2023 Board of Supervisors holds Public Hearings on FY 2024 Budget, FY 2024-FY 2028 Capital Improvement Program, and FY 2023 Third Quarter Review
- May 2, 2023 Board of Supervisors marks-up FY 2024 Budget, adopts FY 2024-FY 2028 Capital Improvement Program and FY 2023 Third Quarter Review
- May 9, 2023 Board of Supervisors adopts FY 2024 Adopted Budget
- May 16, 2023 School Board holds public hearings on FY 2024 budget
- May 25, 2023 School Board adopts FY 2024 Approved Budget
- July 1, 2023 FY 2024 Budget Year Begins