





#### POPULATION



### FOREIGN-BORN



28.2% of the population (87,169 persons) living in this region are foreign-born.

## LANGUAGE

**13.1%** of the total population in this region (age 5 and over) speak English less than very well.



34.2% of the total population in this region (age 5 and over) speaks a language other than English at home. Population includes native and foreign-born persons.

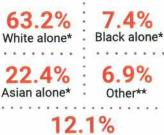
. . . . . . . . . . . . . . .

# RACE & ETHNICITY

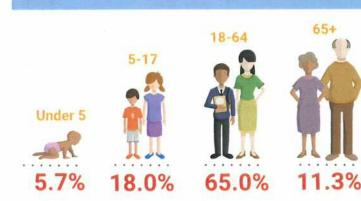
. . . . . . . . . . . . .



Population of those who identify with one race. Includes American Indian, Pacific Islander, Some Other Race Alone and Two or More Races.








AGE

### HOUSES OF WORSHIP



### FAMILY COMPOSITION Single with Single female All Families children with children 5.5% 39.7% 7.6%

Sources: U.S. Census Bureau, 2014-2018 American Community Survey, FY 2019 CSP Source Data, and Demographic Reports, 2019, County of Fairfax, VA. Data does not include the City of Fairfax. Prepared by Community Impact Unit; Fairfax County Department of Neighborhood and Community Services; January 2020.



Houses of Worship