




Region 2 At-A-Glance (Human Services)

POPULATION



An estimated 250,962 people live in this region.

FOREIGN-BORN

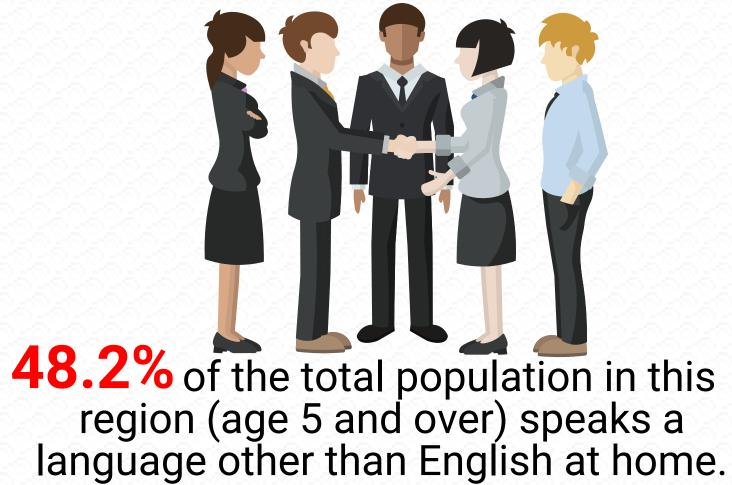


39.5%

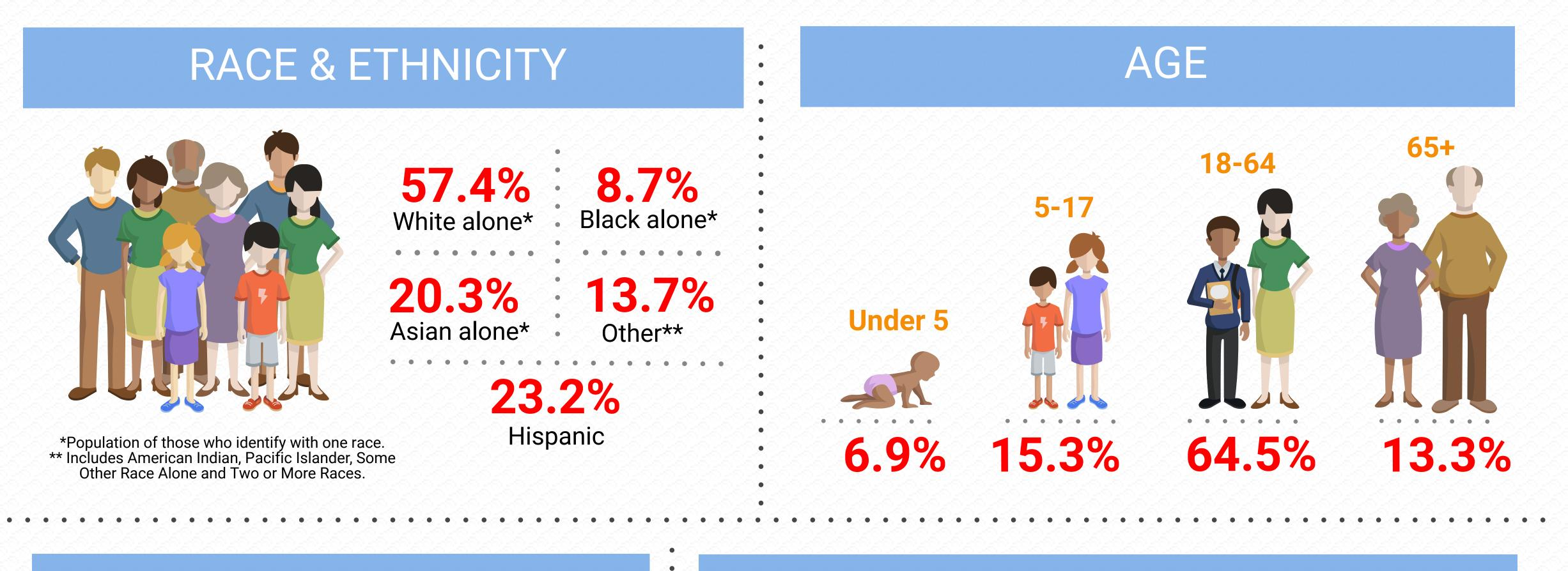
of the population (99,141 persons) living in this region are foreign-born.

LANGUAGE

21.0% of the total population in this region (age 5 and over) speak English less than very well.



Population includes native and foreign-born persons.



FAMILY COMPOSITION

All

Single with

Single female

7.5%

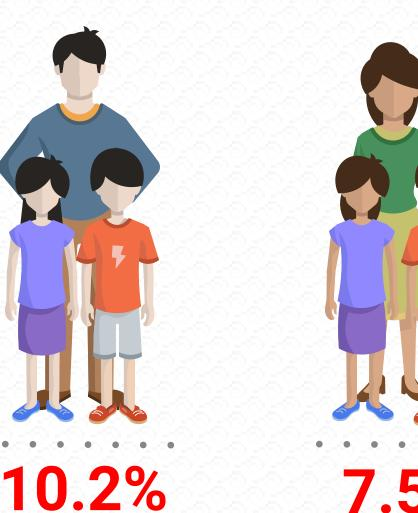


Religious Affiliations

Families



children



Sources: U.S. Census Bureau, 2014-2018 American Community Survey, FY 2019 CSP Source Data, and Demographic Reports, 2019, County of Fairfax, VA. Data does not include the City of Fairfax. Prepared by Community Impact Unit; Fairfax County Department of Neighborhood and Community Services; January 2020.

with children

.



Total Houses of Worship 128

To obtain this information in an alternative format, please call 703-324-4600, TTY 711.

118 Hindu Christianity Buddhism Bahai 5 Islam Jainism Judaism Humanism Sikhism Taoism Quaker Science of Mind Wiccan Unitarian Universalist





Region 2 At-A-Glance (Human Services)

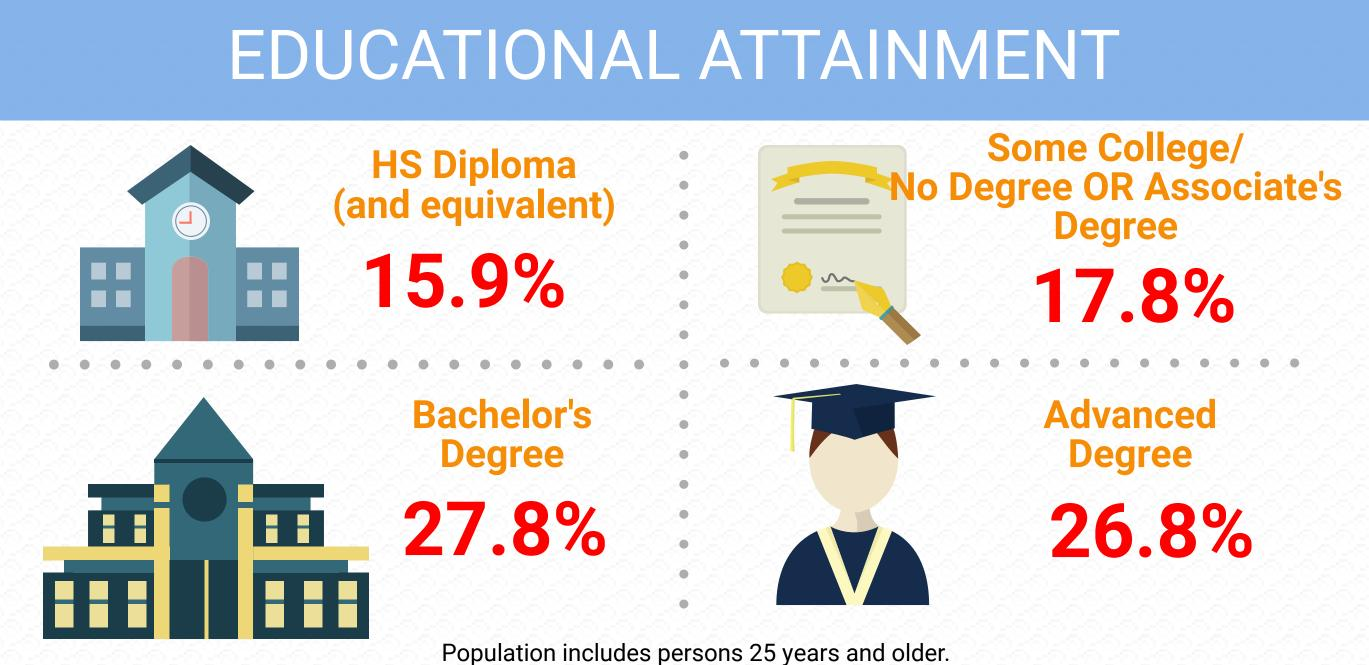
HOUSING

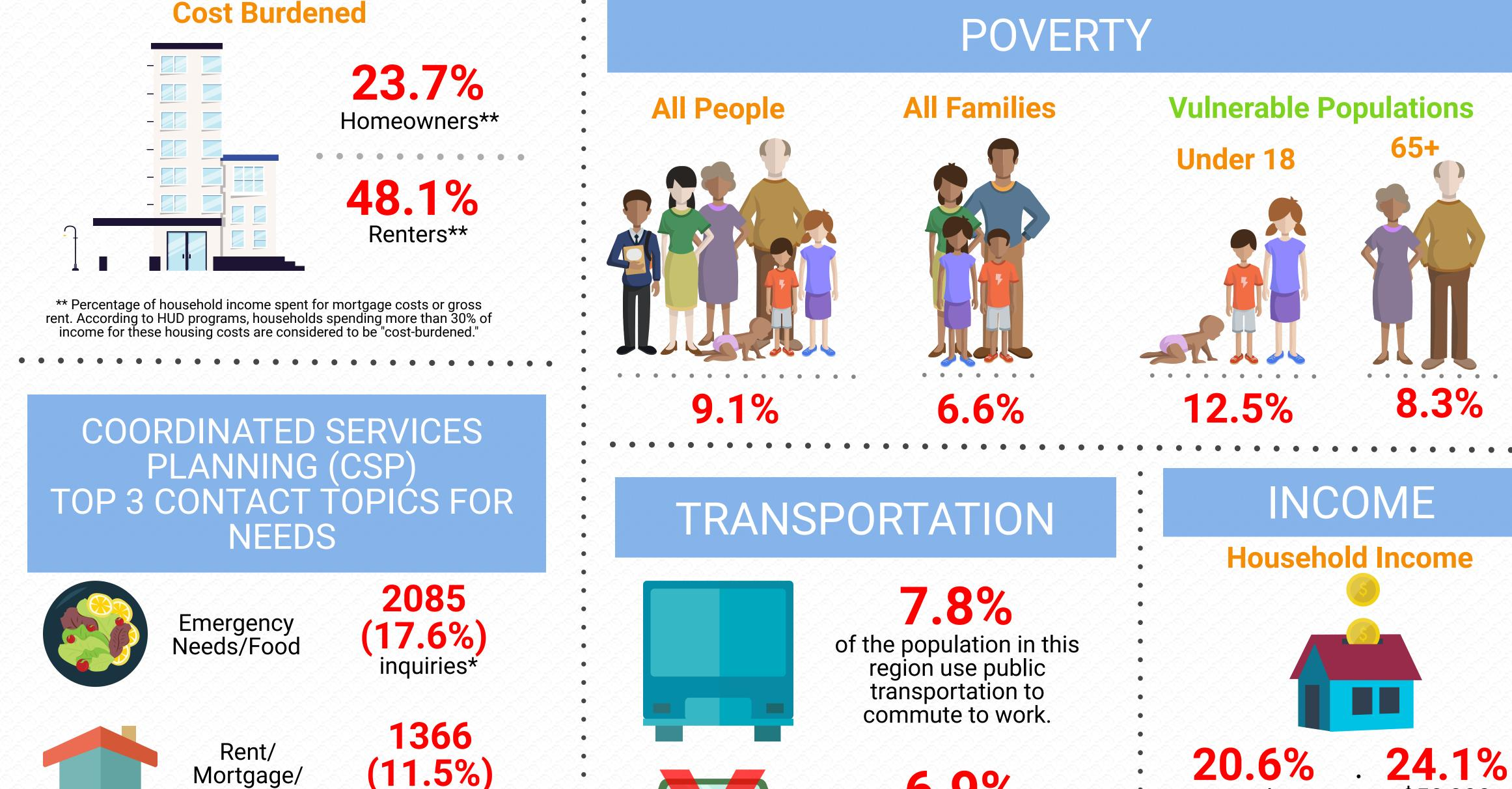
Housing Units by Type

43.9% Single Family Detached 25.1% Multifamily Low-Rise 8.8% Multifamily High-Rise

16.0% Single Family Attached 6.2% Multifamily Mid-Rise 0% Mobile

Home





6.9%

24.1% \$50,000 -\$99,999 Less than \$50,000 20.1% 31.8% \$150,000 or \$100,000 -\$149,999 more





inquiries*

*Number (and percentage) of inquiries for that contact topic in FY 2019.

HEALTHCARE

Security

Deposit

SNAP



13.5%

of the population in this region does not have health insurance.



of the households in this region have no vehicle available.

EMPLOYMENT



2.8%

of persons in this region (age 16 and over) are unemployed.

INDIVIDUALS WITH DISABILITIES

7.2% of the population in this

region has one or more disabilities.