



# Region 4 At-A-Glance (Human Services)

#### POPULATION



An estimated 309,469 people live in this region.

## **FOREIGN-BORN**



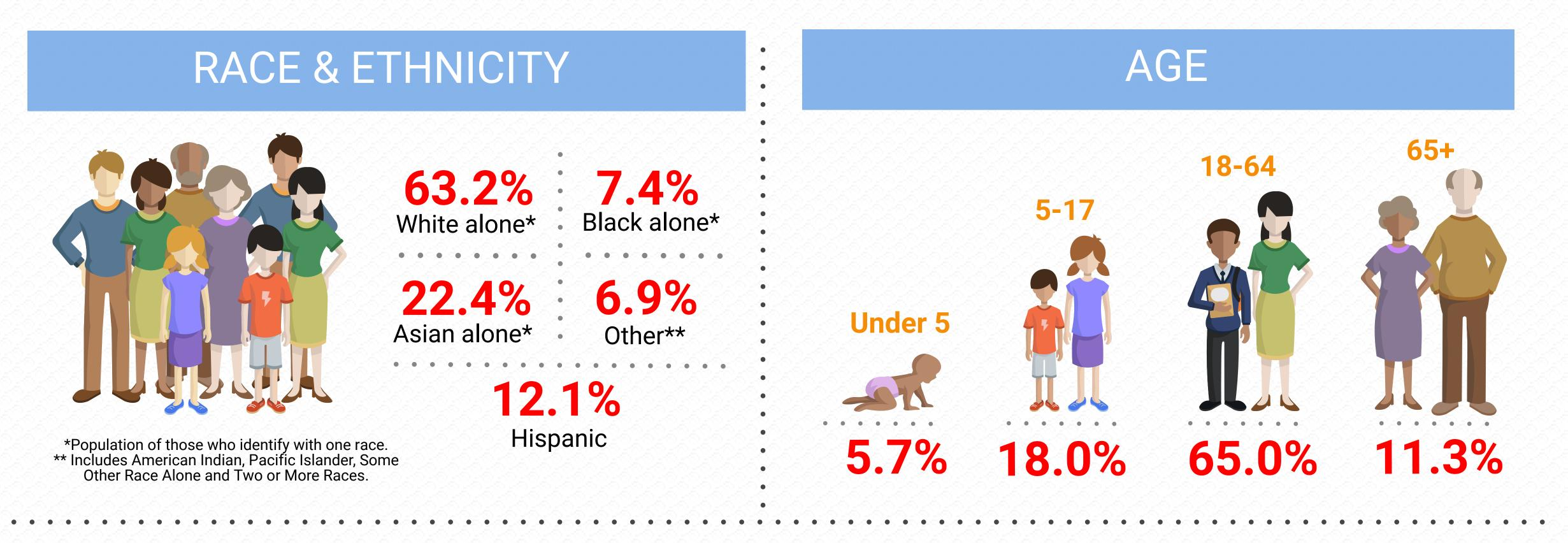
28.2% of the population (87,169 persons) living in this region are foreign-born.

### LANGUAGE

**13.1%** of the total population in this region (age 5 and over) speak English less than very well.



**34.2%** of the total population in this region (age 5 and over) speaks a language other than English at home. Population includes native and foreign-born persons.



#### FAMILY COMPOSITION


All

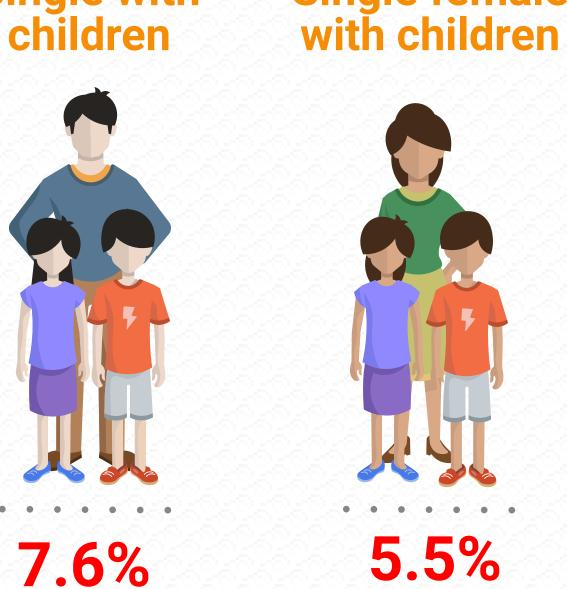
**Single with** 

Single female


#### HOUSES OF WORSHIP

#### **Religious Affiliations**





Sources: U.S. Census Bureau, 2014-2018 American Community Survey, FY 2019 CSP Source Data, and Demographic Reports, 2019, County of Fairfax, VA. Data does not include the City of Fairfax. Prepared by Community Impact Unit; Fairfax County Department of Neighborhood and Community Services; January 2020.



<b>O</b>	<b>6</b>	<b>119</b>	<b>5</b>
Bahai	Buddhism	Christianity	Hindu
<b>1</b>	n Islam	<b>1</b>	2
Humanisn		Jainism	Judaism
<b>O</b> Quaker	<b>O</b> Science of Minc		<b>O</b> Taoism
	<b>1</b> Unitarian Universalist	<b>O</b> Wiccan	• • • • • • •





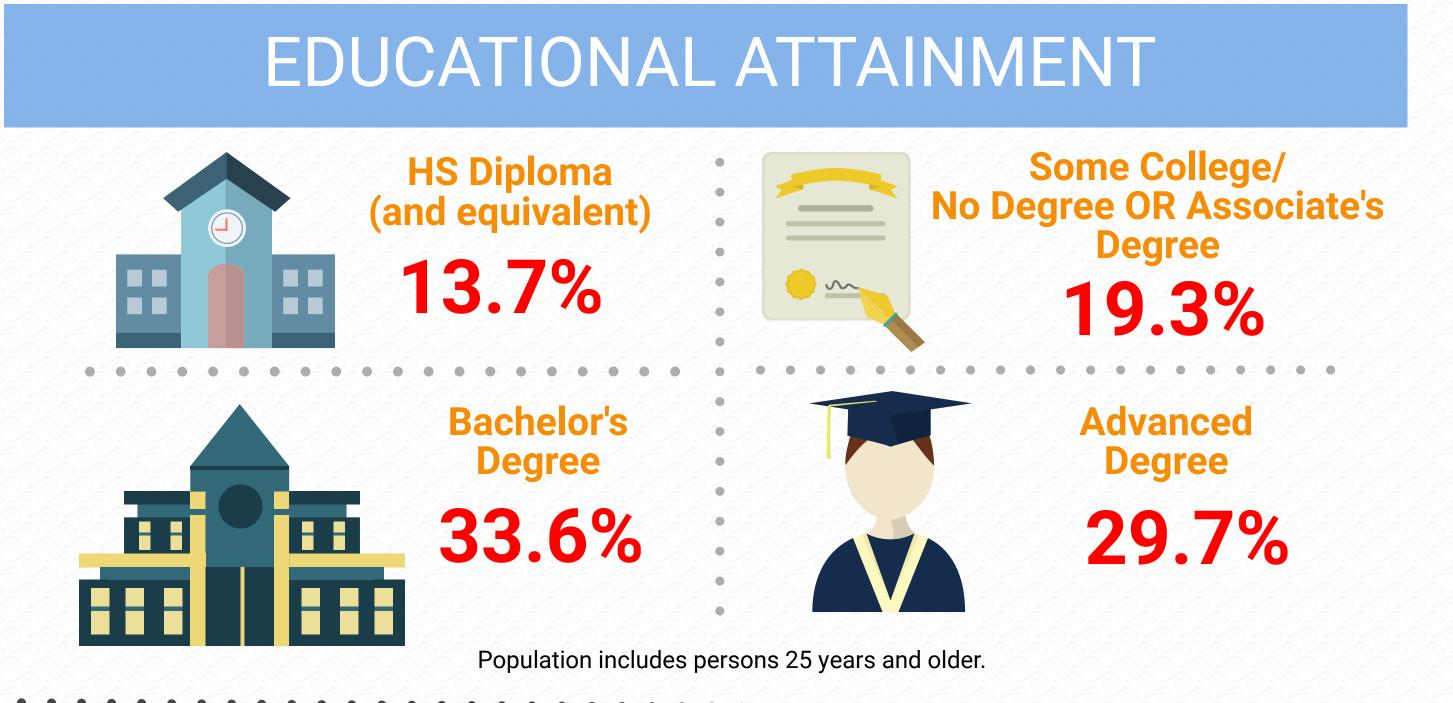
# Region 4 At-A-Glance (Human Services)

#### HOUSING

#### **Housing Units by Type**

51.5% 32.2% Single Family Single Family Detached Attached 15.1% 0.5% Multifamily Multifamily Mid-Rise Low-Rise 0.6% 0% Multifamily Mobile High-Rise Home

**Cost Burdened** 





\*\* Percentage of household income spent for mortgage costs or gross rent. According to HUD programs, households spending more than 30% of income for these housing costs are considered to be "cost-burdened."

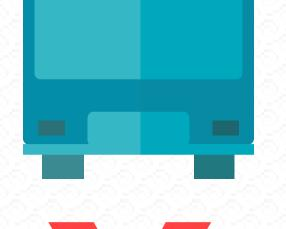
#### **COORDINATED SERVICES** PLANNING (CSP) **TOP 3 CONTACT TOPICS FOR NEEDS**







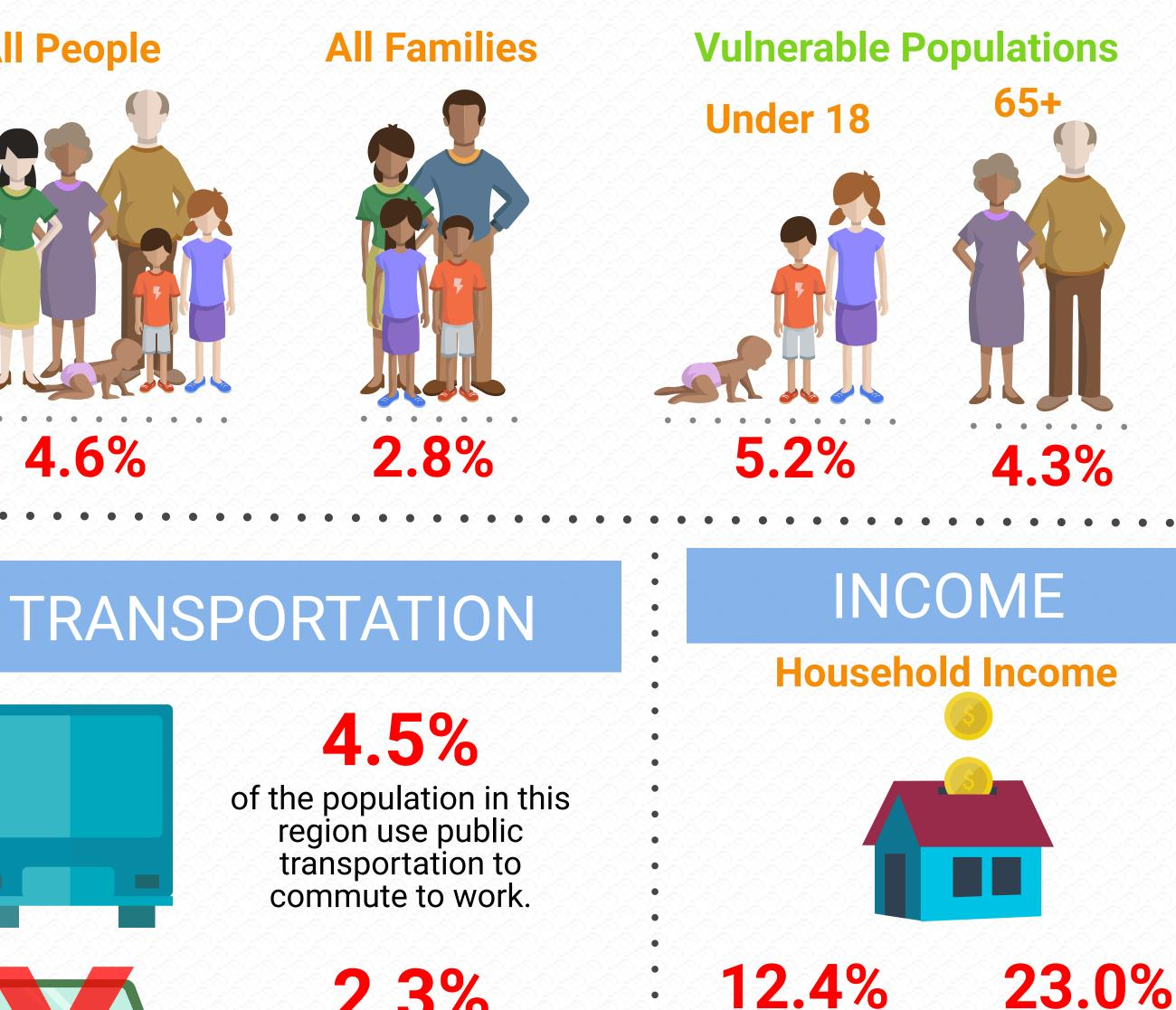
Rent/ 806 (10.1%) Mortgage/ Security




4.6%

**All People** 

# POVERTY





inquiries\*



\*Number (and percentage) of inquiries for that contact topic in FY 2019.

### HEALTHCARE

Deposit

Utility



### 6.6%

of the population in this region does not have health insurance.



#### 2.3%

EMPLOYMENT

of the households in this region have no vehicle available.

Less than \$50,000

\$50,000 -\$99,999

23.3% \$100,000 -\$149,999

41.4% \$150,000 or more

**INDIVIDUALS WITH** DISABILITIES

3.1%

of persons in this region (age 16 and over) are unemployed.

6.6%

of the population in this region has one or more disabilities.