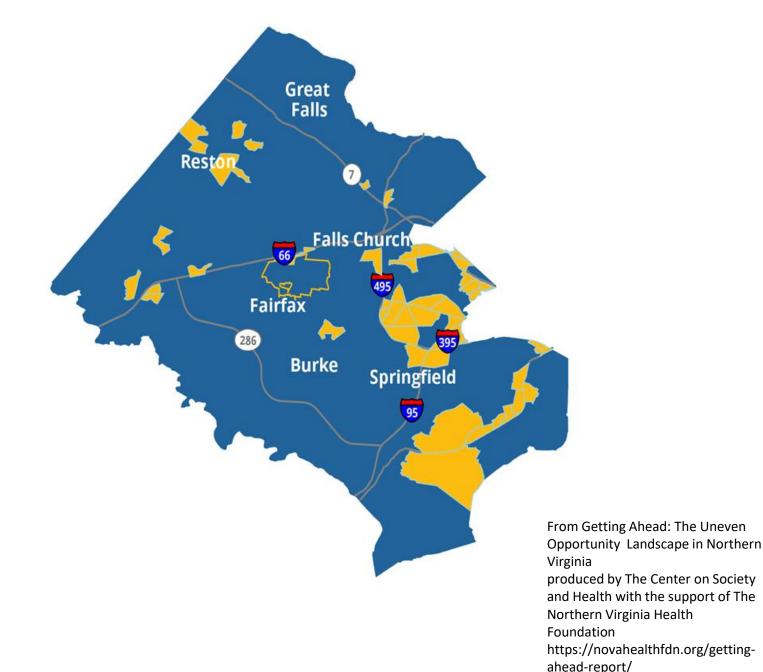
BECOMINGFAREAX

A DISCUSSION WITH THE LORTON LAND USE TASKFORCE - PART I

KARLA BRUCE, CHIEF EQUITY OFFICER SEPTEMBER 13, 2021

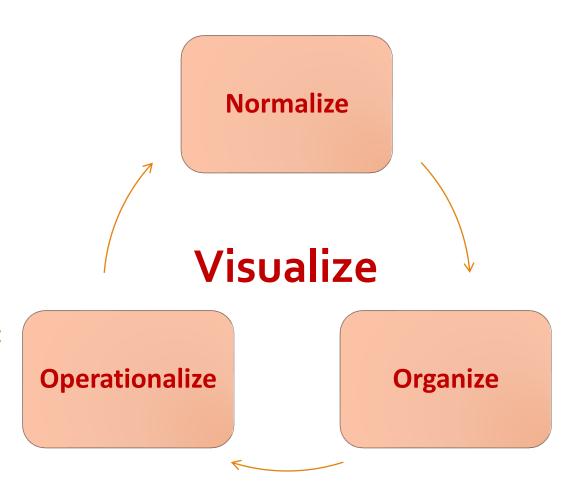
There is an "uneven opportunity landscape" in Fairfax County

- Reports from the Northern Virginia Health Foundation, PolicyLink, and Urban Institute and our own analysis document variances in opportunity and vulnerability within Fairfax County and across the Northern Virginia and Metropolitan Washington regions.
- The most effective solutions must be place-based and system-focused and address the spatial inequities that constrain opportunity and ensure equitable access to services and resources that promote economic mobility.



Governing & Managing to Advance Equity

- One Fairfax is a Racial and Social Equity Resolution and Policy committing the county and FCPS to intentionally consider equity when making policies, planning and delivering programs and services
- It's a way to think about and approach the governance and management of the county and involves:
 - Facing our history and our current reality
 - Understanding where we are now and what we want for the future
 - Establishing clear priorities and making explicit choices
 - Committing to bold and innovative approaches
 - Meaningfully engaging community and key stakeholders





Racial Inequity in Fairfax County (and the U.S.)

Equity exists when one can no longer predict advantage or disadvantage by group identity.

From infant mortality to life expectancy, race predicts how well you will do.

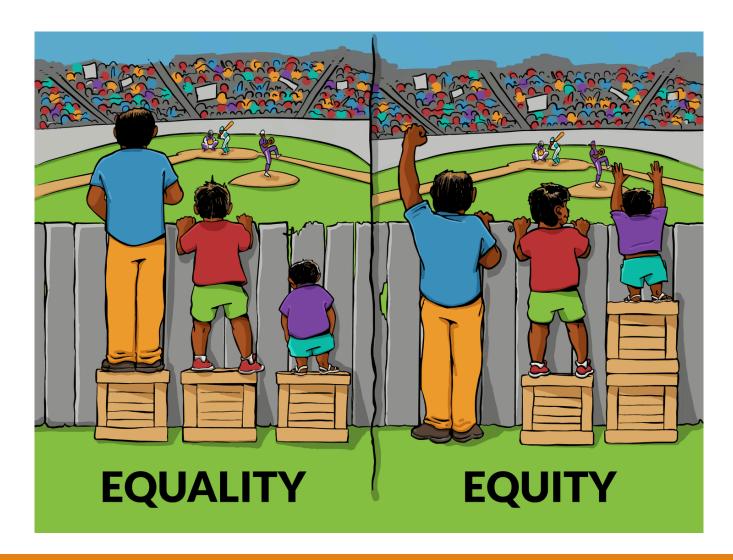
So, our focus is on Racial Equity...

- Improving Outcomes
- Closing Racial Gaps

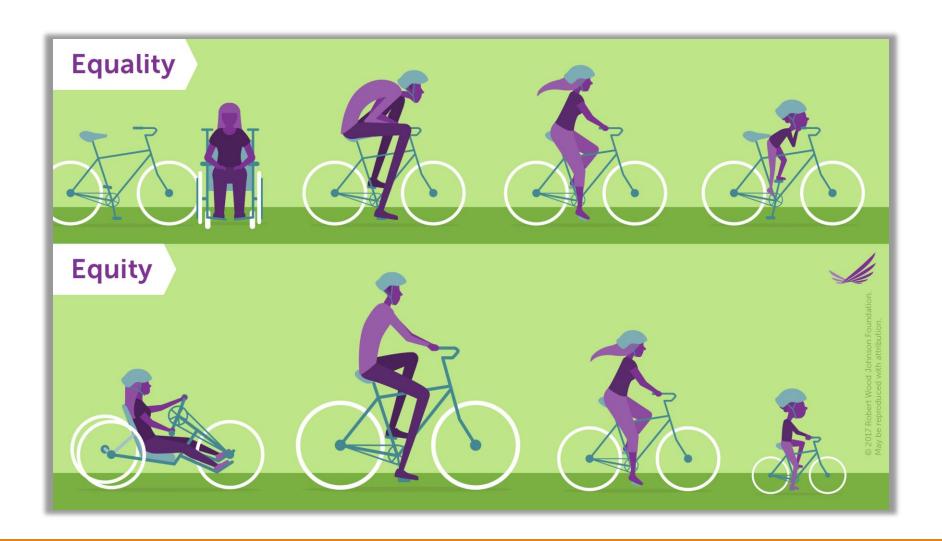




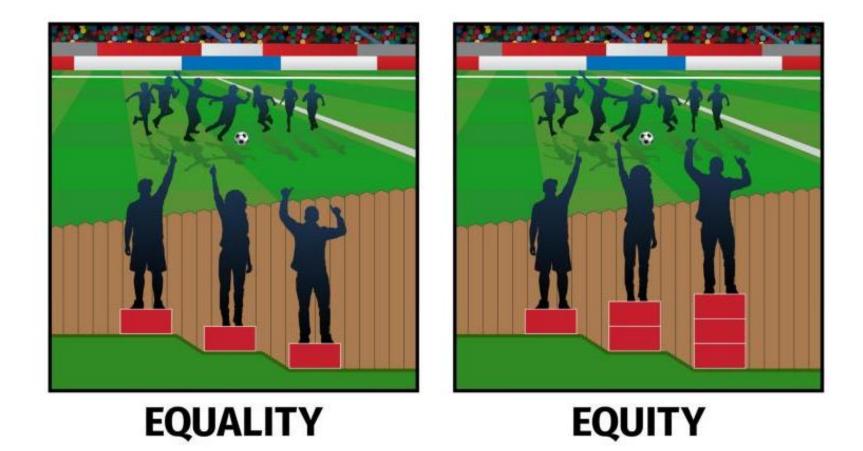
Equity is Fairness not Sameness



Equity is Fairness not Sameness



Equity is Fairness not Sameness



Not the people's "lack" preventing them from participating in the soccer game, it's the unjust system and structure.





Placing a strategic focus on turning "Islands of Disadvantage" into "Communities of Opportunity"

KEY CONCEPTS FOR
PROMOTING THE SUCCESS OF
ALL NEIGHBORHOODS &
POPULATIONS IN FAIRFAX
COUNTY

The Countywide Strategic Plan lays out a community-based vision for the next 10 to 20 years featuring strategies and metrics to advance that vision over the next 3 to 5 years.

Planning will be prioritized to define where we're going together, how we're going to get there, and what we plan to achieve, through the lens of equity.

How are we doing across each of these areas by population and/or by place?



STRATEGIC PLAN PRIORITY AREAS

www.fairfaxcounty.gov/strategicplan



All residents, businesses and visitors are aware of and able to participate in quality arts, sports, recreation and culturally enriching activities.



All residents facing vulnerability are empowered and supported to live independent lives to their fullest potential.

Lifelong Education and Learning

All residents at every stage of life are taking advantage of inclusive, responsive and accessible learning opportunities that enable them to grow, prosper and thrive.



All people, businesses and places are thriving economically.

Health and Environment

All people can attain their highest level of health and well-being within a healthy sustainable environment.

Mobility and Transportation

All residents, businesses, visitors and goods can move efficiently, affordably and safely throughout the county and beyond via our well-designed and maintained network of roads, sidewalks, trails and transit options.



All people trust that their government responsibly manages resources, provides exceptional services and equitably represents them.

Housing and Neighborhood Livability

All people live in communities that foster safe, enjoyable and affordable living experiences.



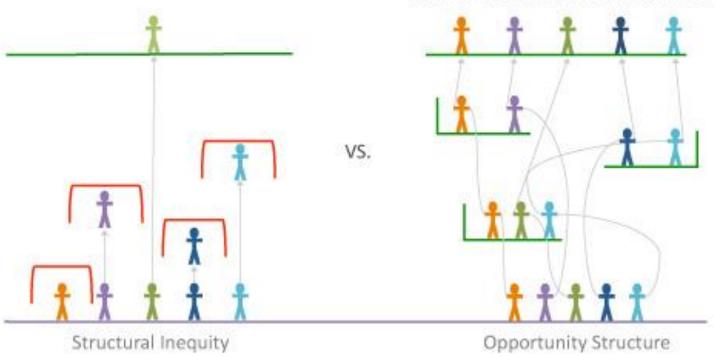
All people feel safe at home, school, work and in the community.

The Principle of Targeted Universalism:

Abandoning a *one-size-fits-all* policy development formula in favor of an approach that is more inclusive and outcome-oriented

Universal Goal with Targeted Solutions

Structural Inequity produces consistently different outcomes for different communities. Opportunity Structures respond with necessary resources and multiple paths needed for different communities & individuals to thrive.





Key Elements of a Communities of Opportunity



EDUCATION



EMPLOYMENT



MOBILITY



FOOD



RECREATION/CULTURE



HOUSING



JUSTICE



HEALTHCARE



DIGITAL ACCESS



QUALITY CHILDCARE



Target Interventions to **Build** Opportunity

Encourage the Development of an Inclusive Economy

Key Demographic Data

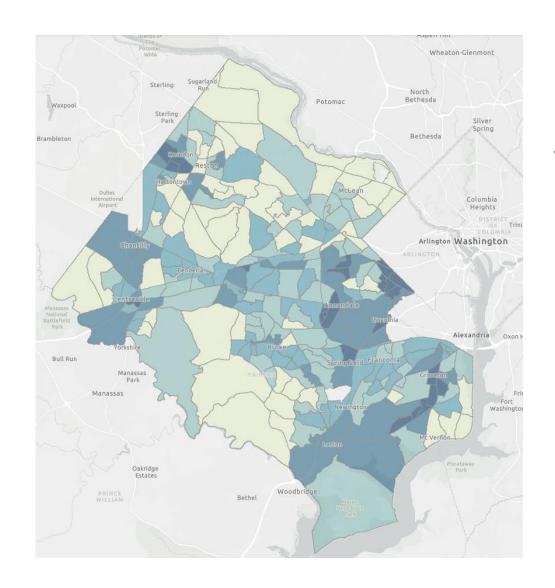
Indicator	County	Tract 4221.02	Tract 4221.01
Median Household Income	\$124,831	\$105,686	\$99,889
Percent Severely Burdened Renter Households	19.8%	23.7%	24.7%
Percent Population with a Disability	7.2%	7.6%	8.7%
Percent Population Below Poverty level	6.1%	3.8%	11.4%
Percent Elementary Students Eligible for Free and Reduced-Price Lunch	30.7%	33.2%	51.5%
Percent Households without a Vehicle	4.2%	5.9%	4.7%
Percent Population Age 65+	13.1%	10.1%	5.5%

Source: American Community Survey 2015 - 2019

Census Tracts 4221.02
and 4221.01 have
significantly higher
percentages of people of
color, Black and
Other/Two or More
Races populations than
the County

Demographics	County	Tract 4221.02	Tract 4221.01
Percent Population of Color	49.3%	75.9%	64.3%
Percent Hispanic Population	16.3%	16.8%	27.5%
Percent White	61.2%	37.5%	48.6%
Percent Black/African American	9.8%	38.7%	24.4%
Percent Asian	19.2%	18.9%	10.5%
Percent Other/Two or More Races	4.7%	4.9%	16.5%

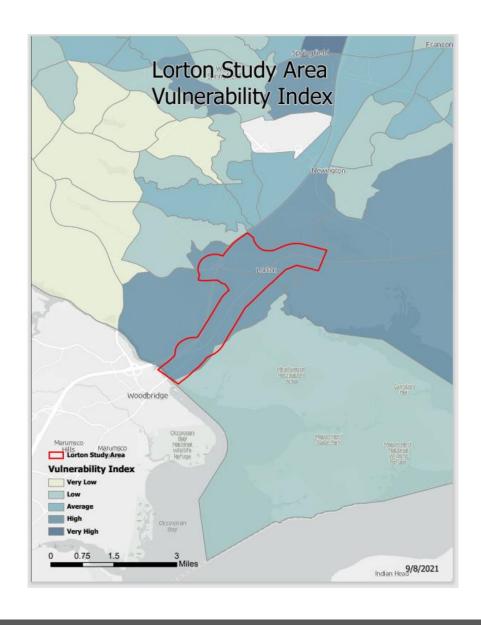
Source: American Community Survey 2015 - 2019

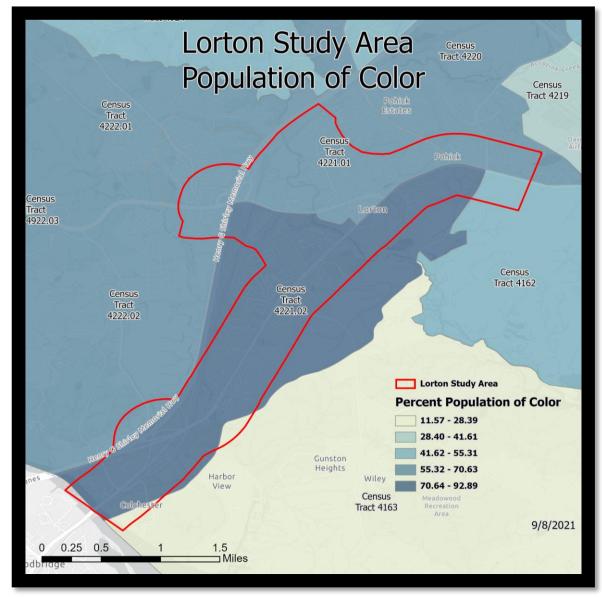


Fairfax County Vulnerability Index

The Fairfax County Vulnerability Index was created in 2019 to show areas of the county that have the highest levels of vulnerability based on race, language, income, education, housing, transportation, and health insurance.

Source: American Community Survey 2015 – 2019; Link: Fairfax County Vulnerability Index

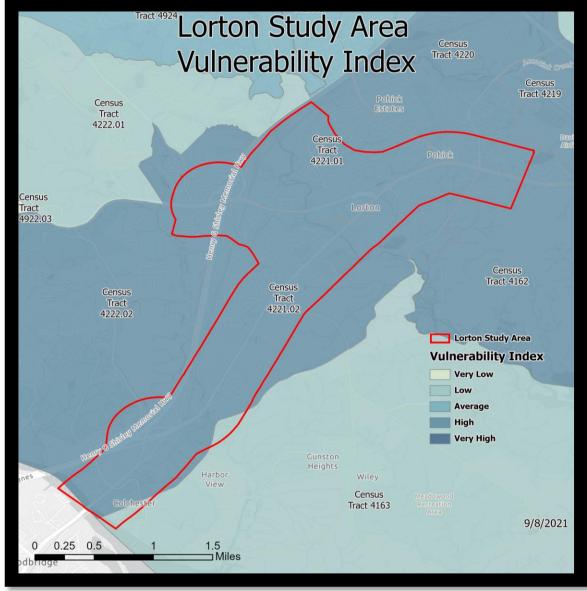




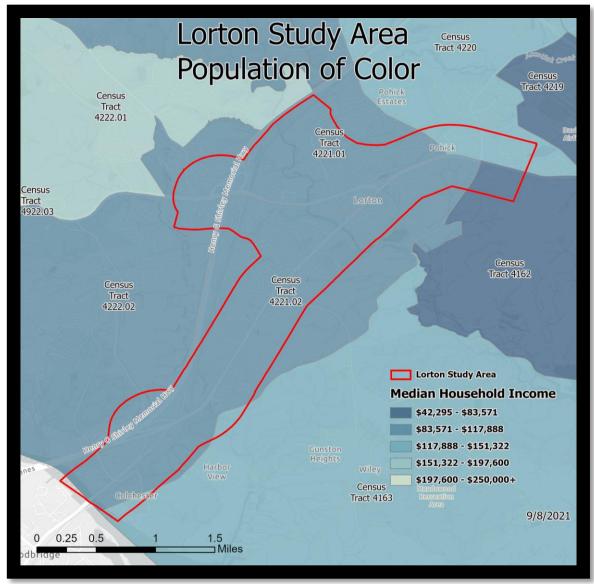
Source: American Community Survey 2015 - 2019

The population that makes up Lorton is diverse.

The percent population of color in the two primary census tracts are 75.9% and 64.3%. The percent population of color in the County is 49.3%.



Source: American Community Survey 2015 – 2019 and <u>Vulnerability Index (V8)</u> Vulnerability Index scores within the Lorton Study Area are all in the high category. The range of the categories in the county range from very low to very high.



Source: American Community Survey 2015 - 2019

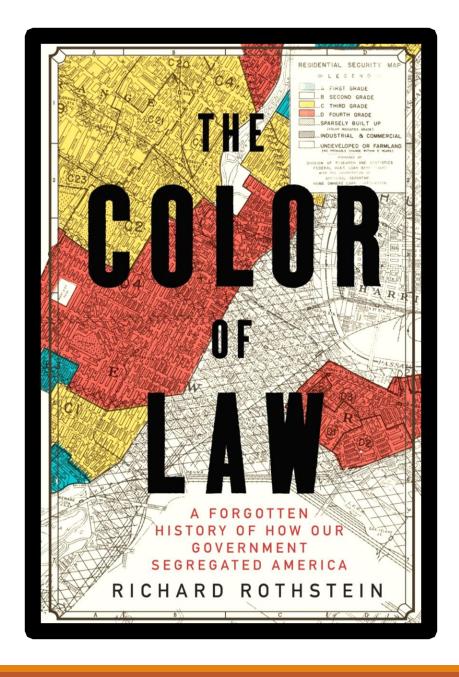
Median household income in the two primary census tracts is \$105,686 and \$99,889. The range for the County is between \$41,589 and \$250,000+ with a median household income of \$124,831.

The Lorton Study Area contains areas with lower-than-average median household incomes.



One Fairfax in Practice: Applying an Equity Lens

- The Proposal: What is the policy, program, practice or decision under consideration?
- Desired Results: What are the outcomes we want to achieve? What are the community-level conditions we aim to impact?
- Assumptions: What are our beliefs and ideas about the issue, situation, and people involved?
 How can we counter implicit bias?
- Analysis of Data: What data do we have? What data do we need? What does it tell us?
- Community Engagement: How have the people affected by the proposal been engaged? Are there opportunities to expand engagement?
- Strategies for Equity: Who will benefit from or be burdened by this action? What strategies will address vulnerability or build opportunity? How can we mitigate unintended consequences?
 - Implementation: Is the plan feasible? Is it adequately resourced? How can we think and act creatively to make "it" happen?
 - Contextual Factors: What factors might influence the proposal? What factors are in and/or out of our control?
 - Accountability: How will impacts be documented and evaluated? Are anticipated outcomes being achieved? How can we course correct?



Segregated by Design – a video summary of the book The Color of Law

https://www.segregatedbydesign.com/

How will equity be incorporated into the Lorton Plan or the Comprehensive Plan?

Considerations on Addressing Inequity through Land Use Policy...

Habitat for Humanity Cost of Home Policy Platform -

"Advocates and policymakers must acknowledge and address the well-documented historic patterns of racial discrimination in housing and land use policies — at all levels of government — that still impact the makeup and opportunities of our communities."

Andre Perry, Senior Fellow, Metropolitan Policy Program, Brookings Institution – "Nothing grows without investment."

You can't solve a problem without understanding what's at the root of it.

Reports and Other Resources

REPORTS

Getting Ahead: The Uneven Opportunity Landscape in Northern Virginia

Uneven Opportunities: How Conditions for Wellness Vary Across the Metropolitan Washington Region

Racial Inequities in Fairfax County 2011-2015

Health and Human Services Needs Assessment 2019

Equitable Growth Profile of Fairfax County

OTHER RESOURCES

COVID-19 Vulnerability Index


The Opportunity Index for Northern Virginia

Healthy Places Index: A New Resource for Measuring Opportunity in Northern Virginia

Fairfax County Strategic Plan (draft)

Fairfax County Public Library <u>page</u> on social and racial justice

For additional information on One Fairfax, please visit our website: https://www.fairfaxcounty.gov/topics/one-fairfax



Questions & Discussion