FAIRFAX COUNTY POLICE DEPARTMENT



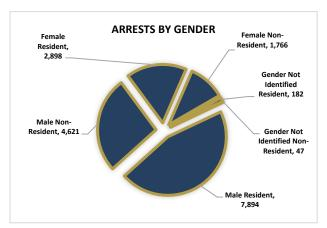
Analytical Summary Report

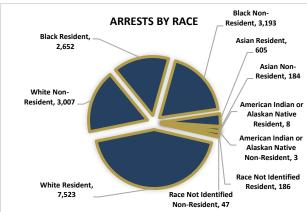
2019 Arrest Data by Residency

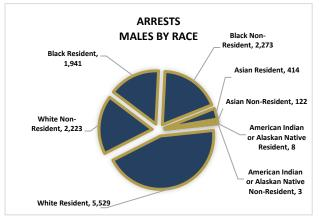
The charts below visually summarize the demographics of the 17,408 individuals who were arrested in 23,999 arrest incidents (34,599 total charges) by Fairfax County Police Officers in Fairfax County, Virginia in 2019.

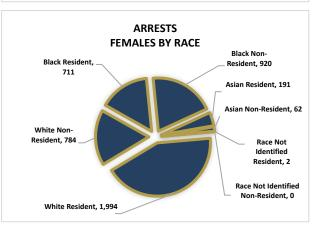
2019						
Race	Resident		Non - Resident		Combined Total	
	Arrests	% of Total	Arrests	% of Total	Arrests	% of Total
White	7,523	43.22%	3,007	17.27%	10,530	60.49%
Black	2,652	15.23%	3,193	18.34%	5,845	33.58%
Asian	605	3.48%	184	1.06%	789	4.53%
American Indian or Alaskan Native	8	0.05%	3	0.02%	11	0.06%
Race Not Identified	186	1.07%	47	0.27%	233	1.34%
Total	10,974	63.04%	6,434	36.96%	17,408	100.00%

- 17,408 individuals were arrested during 23,999 arrest incidents with a total of 34,599 charges. Additional information on Incident Based Reporting (IBR) and standards for state reporting can be found here.
- The data coding is standardized by the Virginia State Police and the Federal Bureau of Investigation's NCIC code manuals and Hispanic is not included in these
 codes as they classify Hispanic as an ethnic indicator, not a race. Effective July 1, 2020, the Virginia State Police will expand their data coding to include Hispanic.
- Further information on race reporting codes can be found here.









*NOTE: The data presented in this report was extracted from FCPD internal records management systems by the Information Technology Bureau (ITB). Data is representative, but not exhaustive.

