

FAIRFAX COUNTY POLICE DEPARTMENT STATISTICAL REPORT

CALENDAR YEARS 2019 & 2020





FAIRFAX COUNTY POLICE DEPARTMENT STATISTICAL REPORT

March 2021

YEARS: 2019 & 2020

FCPD GROUP A IBR OFFENSE STATISTICS

GROUP A IBR OFFENSES - METHODOLOGY

GROUP A IBR OFFENSES - CRIMES AGAINST PERSONS

GROUP A IBR OFFENSES - CRIMES AGAINST PROPERTY & CRIMES AGAINST SOCIETY

GROUP A IBR OFFENSES - CASE STATUS & CLOSURE RATES

FCPD CALLS FOR SERVICE STATISTICS

CALLS FOR SERVICE - METHODOLOGY

CALLS FOR SERVICE - COUNTYWIDE BREAKDOWN

AVERAGE RESPONSE TIMES BY PRIORITY & STATION

PRIORITY 1 AVERAGE RESPONSE TIMES BY HOUR BLOCKS

FCPD ARREST AND CITATION STATISTICS

ARRESTS - METHODOLOGY

ARRESTS - BY TYPE & AGE GROUP (JUVENILE VS ADULT)

ARRESTS - BY STATIONS

CITATIONS - BY AGE GROUP (JUVENILE VS ADULT)



March 2021

FAIRFAX COUNTY POLICE DEPARTMENT STATISTICAL REPORT

GROUP A IBR OFFENSES



FAIRFAX COUNTY POLICE DEPARTMENT STATISTICAL PACKAGE - GROUP A IBR OFFENSES YEARS: 2019 & 2020

March 2021

The Fairfax County Police Department gathers statistical data based on the Virginia State Police Uniform Crime Reporting Incident Based Reporting (IBR) system. Information relating to two different levels of offenses is collected by the IBR system. The most serious offenses are designated as Group "A" offenses; the less serious offenses are designated as Group "A" offenses. Group "A" offenses consist of 22 categories of crimes involving 46 different offenses; a maximum of 10 offenses per incident may be reported. Group "B" offenses, consisting of 12 crime categories, only require reporting arrest data and the identification of the case and reporting agency. IBR offenses are divided into three categories: "Crimes Against Persons," "Crimes Against Property," or "Crimes Against Society." Crimes Against Persons are those whose victims are always individuals. The object of Crimes Against Property is to obtain money, property, or some other benefit. Crimes Against Society represent society's prohibition against engaging in certain types of activity. The use of named Districts indicates activity within the particular police district's geographical boundaries regardless of officer assignment. This data is not reflective of Board of Supervisor District boundaries.

> This report represents the Fairfax County Police Department's Group A IBR Offenses. Crimes Against Persons are calculated by the number of victims of reported offenses based on the date reported. Crimes Against Property and Crimes Against Society are calculated by the number of reported offenses based on the date reported. IBR Offenses captured in this report exclude those with a disposition of Unfounded.

NOTE: Statistics for 2019 used in this report may differ from those published in the 2019 report. Additional cases were reclassified as they were under active investigations after the 2019 report was published. This may include status changes to initial offenses and reclassification of offense titles from the initial date reported. The 2020 report is also subject to change due to reclassification.

GROUP A IBR OFFENSE CATEGORIES

CRIMES AGAINST PERSONS:

Assault Offenses: Aggravated Assault, Simple Assault, Intimidation Homicide Offenses: Murder and Nonnegligent Manslaughter, Negligent Manslaughter

Kidnapping/Abduction

Sex Offenses, Forcible: Forcible Rape, Forcible Sodomy, Sexual Assault With An

Object, Forcible Fondling

Sex Offenses, Nonforcible: Incest, Statutory Rape

CRIMES AGAINST SOCIETY:

<u>Drug/Narcotic Offenses</u>: Drug/Narcotic Violations, Drug Equipment Violations Gambling Offenses: Betting/Watering, Operating/Promoting/Assisting Gambling. Gambling Equipment Violations, Sports Tampering

Pornography/Obscene Material

Prostitution Offenses: Prostitution, Assisting or Promoting Prostitution

Weapon Law Violations

CRIMES AGAINST PROPERTY:

Arson

Bribery

Burglary/Breaking and Entering

Counterfeiting/Forgery

Destruction/Damage/Vandalism of Property

Embezzlement

Extortion/Blackmail

Fraud Offenses: False Pretenses/Swindle/Confidence Game. Credit Card/

Automatic Teller Machine Fraud, Impersonation, Welfare Fraud,

Wire Fraud

Larceny/Theft Offenses: Pocket-picking, Purse-snatching, Shoplifting, Theft from

Building, Theft from Coin-Operated Machine or Device, Theft from Motor Vehicle, Theft of Motor Vehicle Parts or

Accessories. All Other Larcenv

Motor Vehicle Theft

Robbery

Stolen Property Offenses



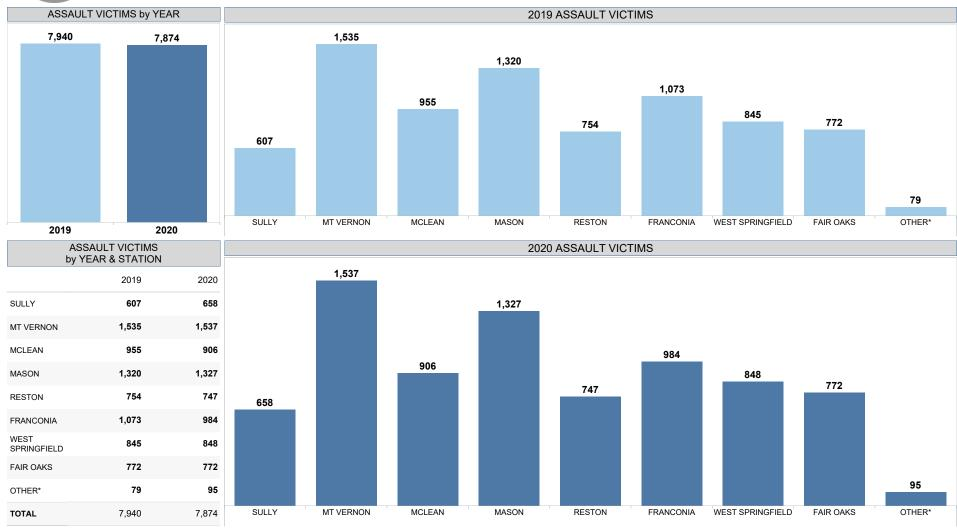
FAIRFAX COUNTY POLICE DEPARTMENT STATISTICAL REPORT

GROUP A IBR OFFENSES - CRIMES AGAINST PERSONS

(by victim count)



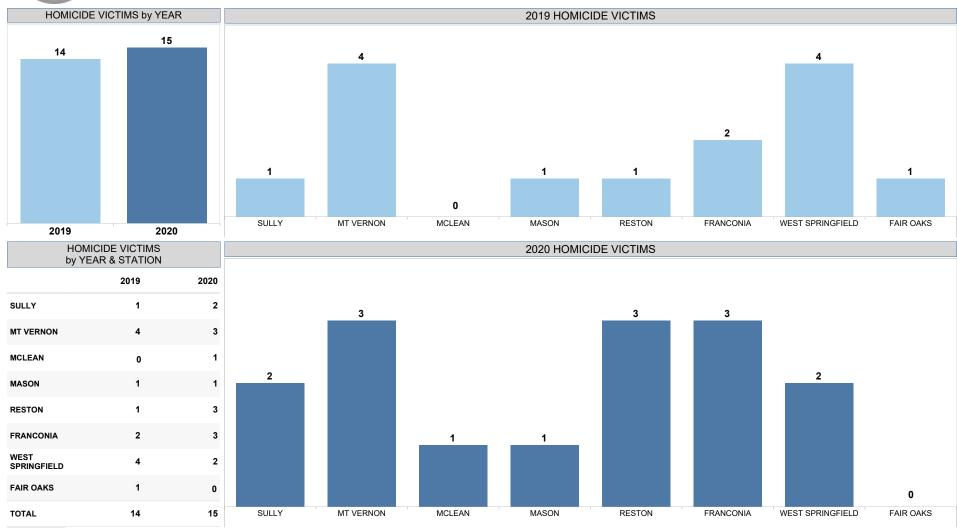
FCPD CRIMES AGAINST PERSONS STATISTICS ASSAULT OFFENSES



^{*}OTHER indicates data without a station indicated in the Records Management System.



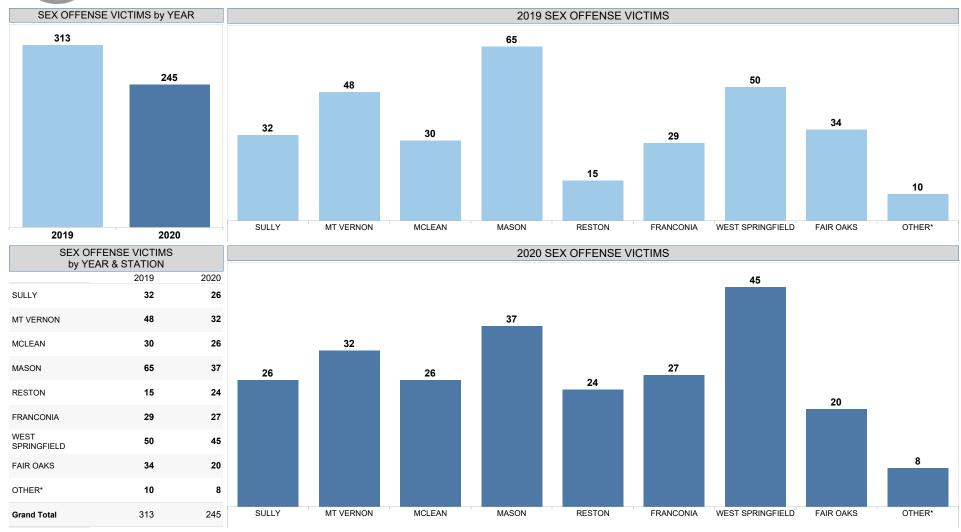
FCPD CRIMES AGAINST PERSONS STATISTICS HOMICIDE OFFENSES



^{*}OTHER indicates data without a station indicated in the Records Management System.



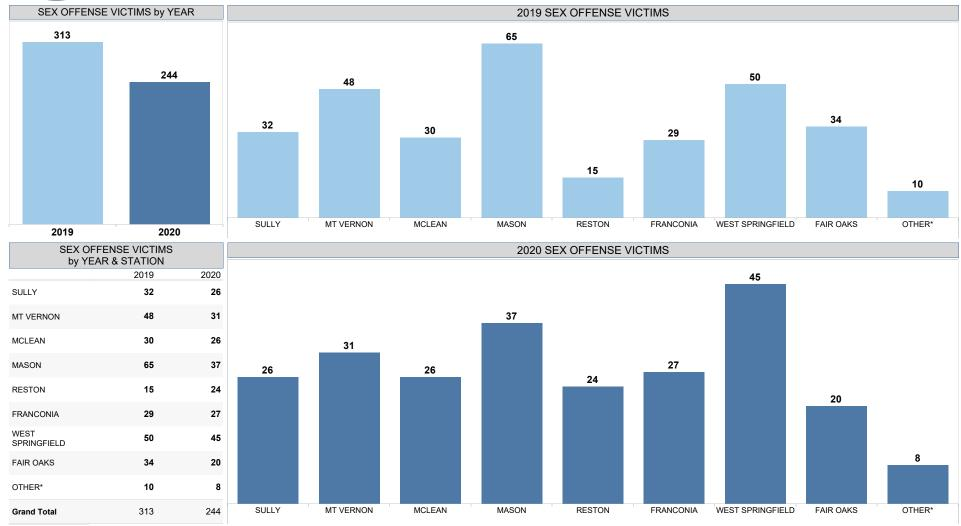
FCPD CRIMES AGAINST PERSONS STATISTICS SEX OFFENSES



^{*}OTHER indicates data without a station indicated in the Records Management System.



FCPD CRIMES AGAINST PERSONS STATISTICS SEX OFFENSES



^{*}OTHER indicates data without a station indicated in the Records Management System.



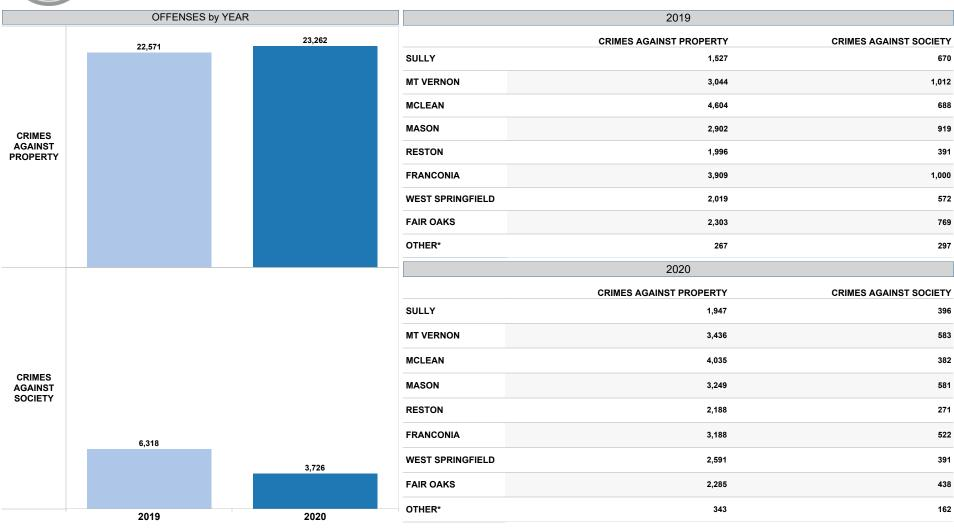
FAIRFAX COUNTY POLICE DEPARTMENT STATISTICAL REPORT

GROUP A IBR OFFENSES - CRIMES AGAINST PROPERTY
AND CRIMES AGAINST SOCIETY

(by offense count)



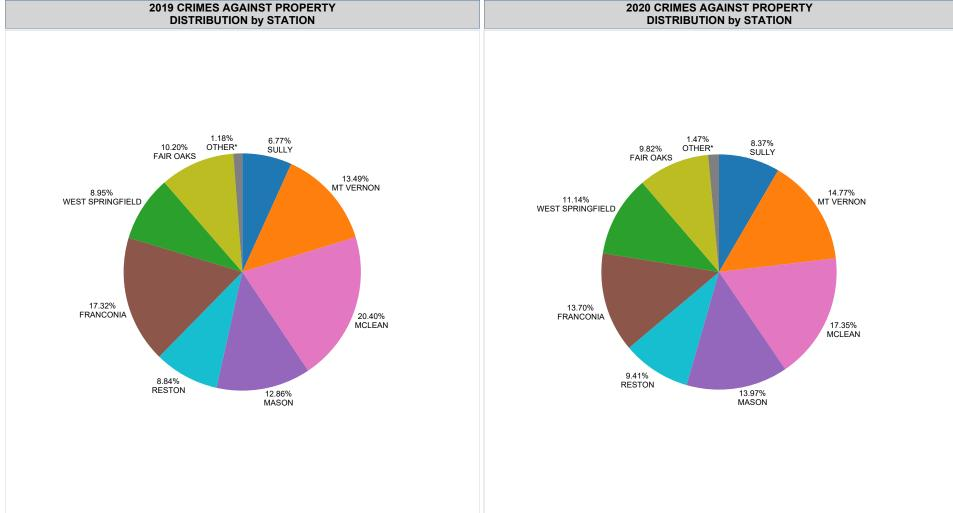
FCPD GROUP A IBR OFFENSES CRIMES AGAINST PROPERTY & CRIMES AGAINST SOCIETY STATISTICS



IBR Offenses above exclude those with a disposition of Unfounded. *OTHER indicates data without a station indicated in the Records Management System.



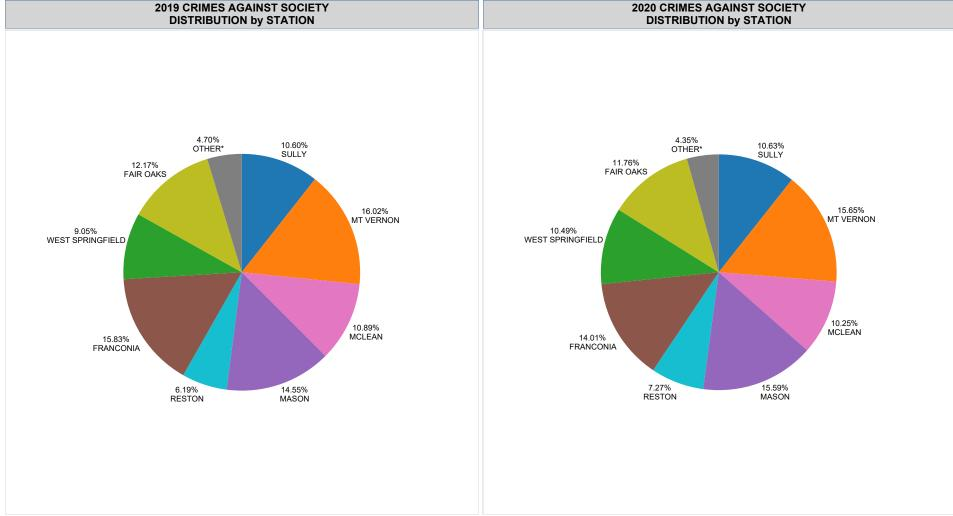
FCPD GROUP A IBR OFFENSES - CRIMES AGAINST PROPERTY STATISTICS



IBR Offenses above exclude those with a disposition of Unfounded. *OTHER indicates data without a station indicated in the Records Management System.



FCPD GROUP A IBR OFFENSES - CRIMES AGAINST SOCIETY STATISTICS

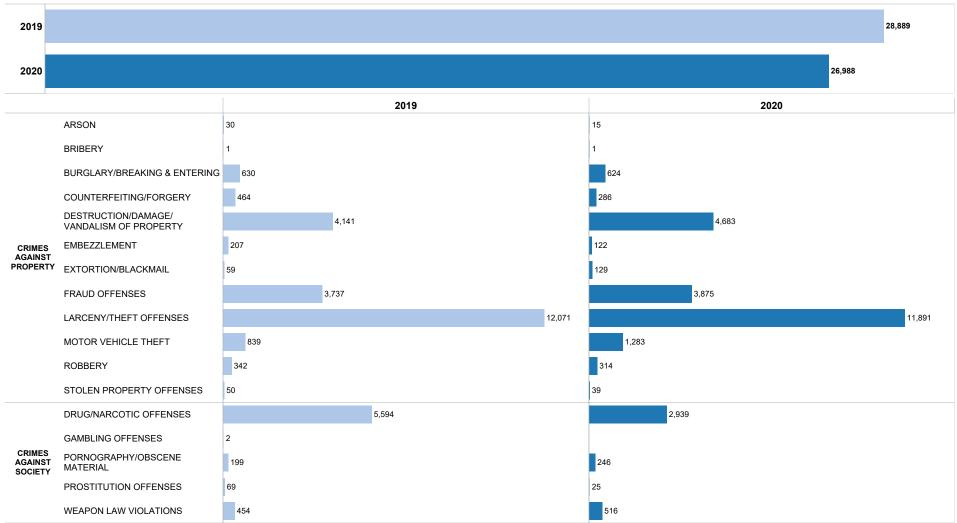


IBR Offenses above exclude those with a disposition of Unfounded.

*OTHER indicates data without a station indicated in the Records Management System.



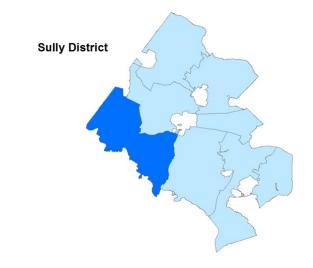
FCPD GROUP A IBR OFFENSES CRIMES AGAINST PROPERTY & CRIMES AGAINST SOCIETY STATISTICS



IBR Offenses above exclude those with a disposition of Unfounded.



FCPD GROUP A IBR OFFENSE STATISTICS - SULLY DISTRICT



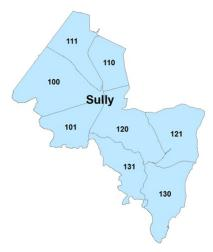
	2019	2020
CRIMES AGAINST PROPERTY	1,527	1,947
CRIMES AGAINST SOCIETY	670	396

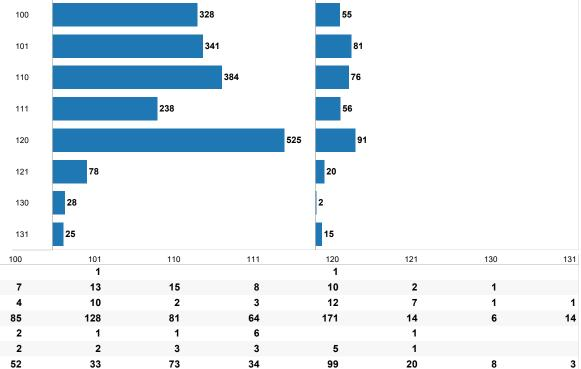
		2019	2020
	ARSON	2	2
	BURGLARY/BREAKING & ENTERING	50	56
	COUNTERFEITING/FORGERY	52	40
	DESTRUCTION/DAMAGE/ VANDALISM OF PROPERTY	422	563
	EMBEZZLEMENT	14	11
CRIMES AGAINST PROPERTY	EXTORTION/BLACKMAIL	6	16
	FRAUD OFFENSES	274	322
I	LARCENY/THEFT OFFENSES	622	820
	MOTOR VEHICLE THEFT	54	95
	ROBBERY	25	20
	STOLEN PROPERTY OFFENSES	6	2
	DRUG/NARCOTIC OFFENSES	598	308
CRIMES AGAINST	PORNOGRAPHY/OBSCENE MATERIAL	11	23
SOCIETY	PROSTITUTION OFFENSES	16	7
	WEAPON LAW VIOLATIONS	45	58
	Total	2,197	2,343



CRIMES AGAINST PROPERTY

SULLY DISTRICT - 2020 BREAKDOWN by PATROL AREA





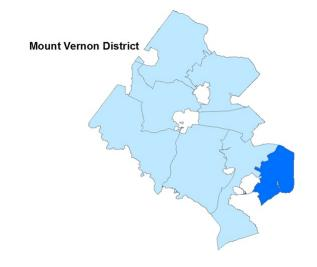
		100	101	110	111	120	121	130	131
	ARSON		1			1			
	BURGLARY/BREAKING & ENTERING	7	13	15	8	10	2	1	
	COUNTERFEITING/FORGERY	4	10	2	3	12	7	1	1
	DESTRUCTION/DAMAGE/VANDALISM OF PROPERTY	85	128	81	64	171	14	6	14
CRIMES	EMBEZZLEMENT	2	1	1	6		1		
AGAINST	EXTORTION/BLACKMAIL	2	2	3	3	5	1		
PROPERTY	FRAUD OFFENSES	52	33	73	34	99	20	8	3
	LARCENY/THEFT OFFENSES	160	130	181	95	206	33	9	6
	MOTOR VEHICLE THEFT	13	18	21	22	17		3	1
	ROBBERY	3	5	7	2	3			
	STOLEN PROPERTY OFFENSES				1	1			
	DRUG/NARCOTIC OFFENSES	34	69	56	45	73	15	2	14
CRIMES AGAINST	PORNOGRAPHY/OBSCENE MATERIAL	6	2	4	5	5	1		
SOCIETY	PROSTITUTION OFFENSES		1	6					
	WEAPON LAW VIOLATIONS	15	9	10	6	13	4		1
	Grand Total	383	422	460	294	616	98	30	40

IBR Offenses above exclude those with a disposition of Unfounded and those where the Patrol Area indicated on the report fell outside of the indicated district boundaries.

CRIMES AGAINST SOCIETY



FCPD GROUP A IBR OFFENSE STATISTICS - MT VERNON DISTRICT

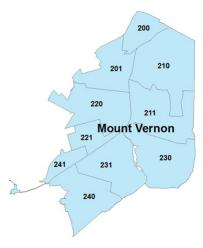


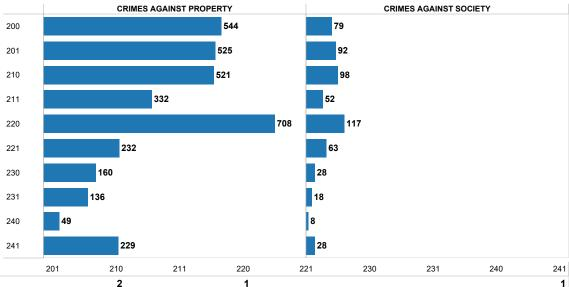
	2019	2020
CRIMES AGAINST PROPERTY	3,044	3,436
THOI ENTI		
CRIMES AGAINST SOCIETY	4.042	
	1,012	583

		2019	2020
	ARSON	6	4
	BURGLARY/BREAKING & ENTERING	93	150
	COUNTERFEITING/FORGERY	58	30
	DESTRUCTION/DAMAGE/ VANDALISM OF PROPERTY	609	734
	EMBEZZLEMENT	22	6
CRIMES AGAINST PROPERTY	EXTORTION/BLACKMAIL	7	10
	FRAUD OFFENSES	359	347
	LARCENY/THEFT OFFENSES	1,641	1,844
	MOTOR VEHICLE THEFT	132	235
	ROBBERY	99	65
	STOLEN PROPERTY OFFENSES	18	11
	DRUG/NARCOTIC OFFENSES	895	474
CRIMES AGAINST	PORNOGRAPHY/OBSCENE MATERIAL	11	21
SOCIETY	PROSTITUTION OFFENSES	2	1
	WEAPON LAW VIOLATIONS	104	87
	Total	4,056	4,019



MT VERNON DISTRICT - 2020 BREAKDOWN by PATROL AREA





		200	201	210	211	220	221	230	231	240	241
	ARSON			2		1					1
	BURGLARY/BREAKING & ENTERING	29	25	26	12	26	11	3	6	8	4
	COUNTERFEITING/FORGERY	1	5	6	4	2	3		2	2	5
	DESTRUCTION/DAMAGE/VANDALISM OF PROPERTY	104	139	98	78	118	56	40	30	8	63
CRIMES	EMBEZZLEMENT		3	2							1
AGAINST	EXTORTION/BLACKMAIL	2		3	1		1	2		1	
PROPERTY	FRAUD OFFENSES	58	38	47	40	39	34	42	25	10	14
	LARCENY/THEFT OFFENSES	289	266	292	159	482	99	60	58	20	119
	MOTOR VEHICLE THEFT	47	33	31	29	33	22	12	13		15
	ROBBERY	12	14	8	9	7	6	1	1		7
	STOLEN PROPERTY OFFENSES	2	2	6					1		
	DRUG/NARCOTIC OFFENSES	72	73	87	42	88	50	23	16	7	16
CRIMES AGAINST	PORNOGRAPHY/OBSCENE MATERIAL	2	7		2	6	4				
SOCIETY	PROSTITUTION OFFENSES			1							
	WEAPON LAW VIOLATIONS	5	12	10	8	23	9	5	2	1	12
	Grand Total	623	617	619	384	825	295	188	154	57	257

IBR Offenses above exclude those with a disposition of Unfounded and those where the Patrol Area indicated on the report fell outside of the indicated district boundaries.



FCPD GROUP A IBR OFFENSE STATISTICS - MCLEAN DISTRICT

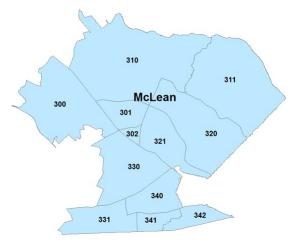


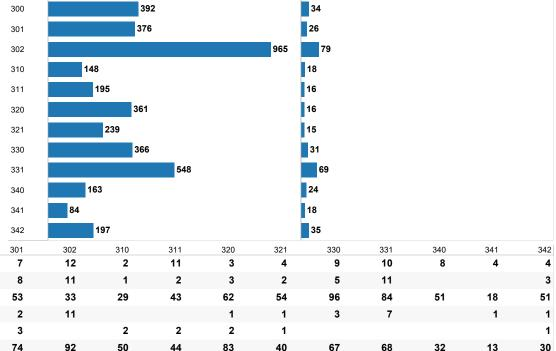
CRIMES AGAINST PROPERTY CRIMES AGAINST SOCIETY 688 382		2019	2020
CRIMES AGAINST PROPERTY CRIMES AGAINST SOCIETY		4,604	
AGAINST SOCIETY	AGAINST		4,035
	AGAINST	688	382

		2019	2020
	ARSON	5	
	BURGLARY/BREAKING & ENTERING	140	83
	COUNTERFEITING/FORGERY	50	49
	DESTRUCTION/DAMAGE/ VANDALISM OF PROPERTY	682	638
	EMBEZZLEMENT	42	35
CRIMES AGAINST PROPERTY	EXTORTION/BLACKMAIL	10	12
	FRAUD OFFENSES	717	658
	LARCENY/THEFT OFFENSES	2,783	2,334
	MOTOR VEHICLE THEFT	132	184
	ROBBERY	39	38
	STOLEN PROPERTY OFFENSES	4	4
	DRUG/NARCOTIC OFFENSES	612	316
CRIMES AGAINST	PORNOGRAPHY/OBSCENE MATERIAL	17	21
SOCIETY	PROSTITUTION OFFENSES	9	1
	WEAPON LAW VIOLATIONS	50	44
	Total	5,292	4,417



MCLEAN DISTRICT - 2020 BREAKDOWN by PATROL AREA





CRIMES AGAINST PROPERTY

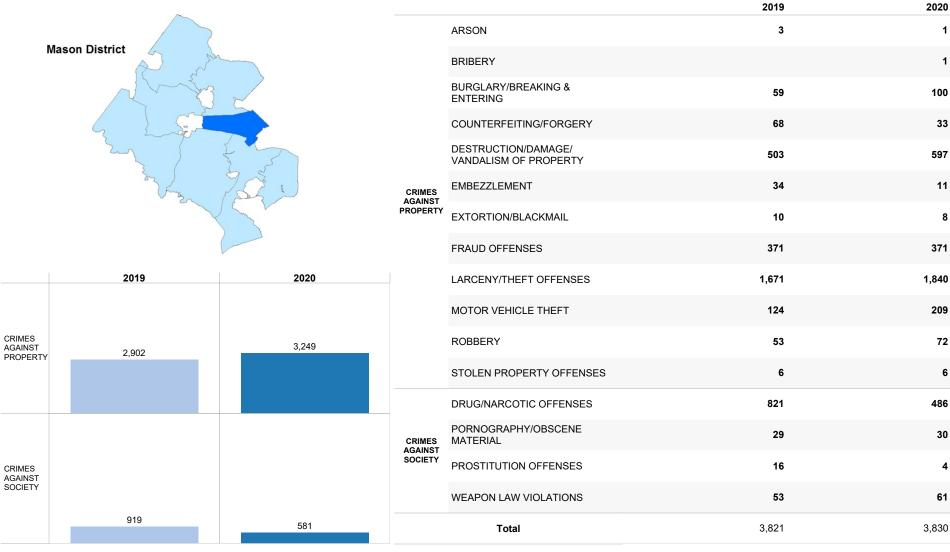
		300	301	302	310	311	320	321	330	331	340	341	342
	BURGLARY/BREAKING & ENTERING	9	7	12	2	11	3	4	9	10	8	4	4
	COUNTERFEITING/FORGERY	3	8	11	1	2	3	2	5	11			3
	DESTRUCTION/DAMAGE/VANDALISM OF PROPERTY	64	53	33	29	43	62	54	96	84	51	18	51
	EMBEZZLEMENT	8	2	11			1	1	3	7		1	1
CRIMES AGAINST	EXTORTION/BLACKMAIL	1	3		2	2	2	1					1
PROPERTY	FRAUD OFFENSES	64	74	92	50	44	83	40	67	68	32	13	30
	LARCENY/THEFT OFFENSES	215	202	796	58	82	190	122	162	327	56	40	84
	MOTOR VEHICLE THEFT	24	18	6	5	9	17	12	18	32	15	7	21
	ROBBERY	4	9	3		2		2	6	8	1	1	2
	STOLEN PROPERTY OFFENSES			1	1			1		1			
	DRUG/NARCOTIC OFFENSES	27	18	74	14	14	10	13	22	59	18	17	29
CRIMES AGAINST	PORNOGRAPHY/OBSCENE MATERIAL	1	1		2	2	5	2	5	2	1		
SOCIETY	PROSTITUTION OFFENSES												1
	WEAPON LAW VIOLATIONS	6	7	5	2		1		4	8	5	1	5
	Grand Total	426	402	1,044	166	211	377	254	397	617	187	102	232

IBR Offenses above exclude those with a disposition of Unfounded and those where the Patrol Area indicated on the report fell outside of the indicated district boundaries.

CRIMES AGAINST SOCIETY

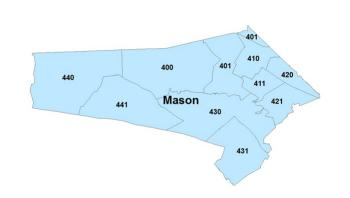


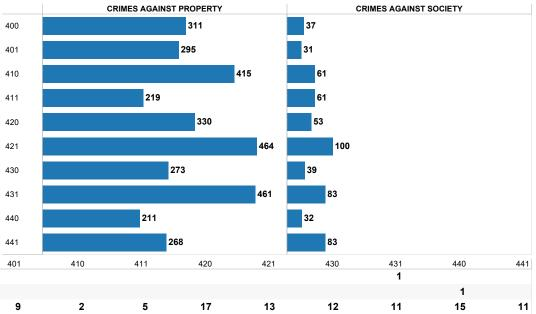
FCPD GROUP A IBR OFFENSE STATISTICS - MASON DISTRICT





MASON DISTRICT - 2020 BREAKDOWN by PATROL AREA



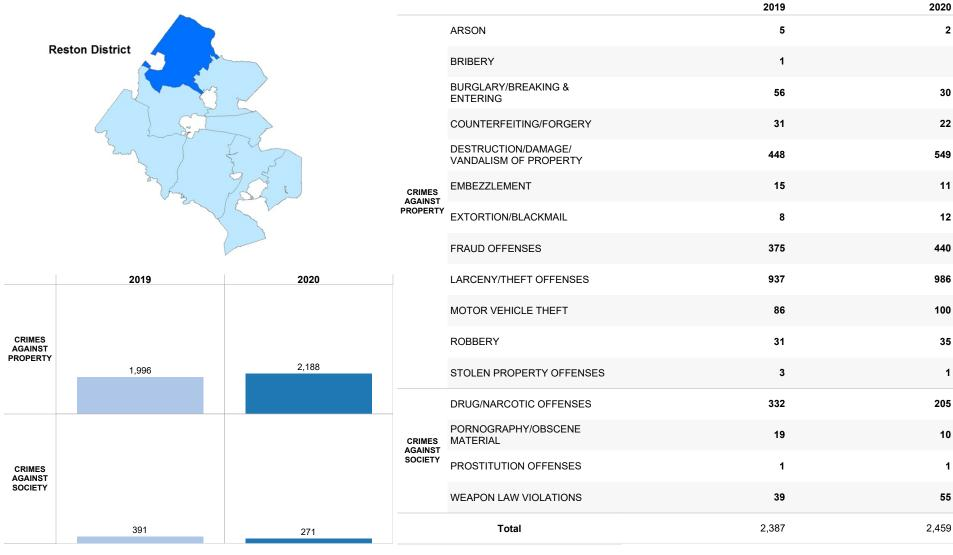


		400	401	410	411	420	421	430	431	440	441
	ARSON								1		
	BRIBERY									1	
	BURGLARY/BREAKING & ENTERING	5	9	2	5	17	13	12	11	15	11
	COUNTERFEITING/FORGERY	3	4	4	2	1	2	7	3		7
	DESTRUCTION/DAMAGE/VANDALISM OF PROPERTY	66	61	57	45	47	117	37	69	50	47
CRIMES AGAINST	EMBEZZLEMENT		2		1	2	3	1	1		1
PROPERTY	EXTORTION/BLACKMAIL	2	1	1			2				2
	FRAUD OFFENSES	47	28	35	14	19	40	58	38	48	44
	LARCENY/THEFT OFFENSES	166	169	296	112	202	238	137	304	86	129
	MOTOR VEHICLE THEFT	17	15	14	29	30	38	20	21	10	15
	ROBBERY	4	6	4	11	11	11	1	13	1	10
	STOLEN PROPERTY OFFENSES	1		2		1					2
	DRUG/NARCOTIC OFFENSES	24	28	57	50	47	87	31	70	26	65
CRIMES AGAINST	PORNOGRAPHY/OBSCENE MATERIAL	7		1	5	1		4	5	3	4
SOCIETY	PROSTITUTION OFFENSES	1		1						2	
	WEAPON LAW VIOLATIONS	5	3	2	6	5	13	4	8	1	14
	Grand Total	348	326	476	280	383	564	312	544	243	351

IBR Offenses above exclude those with a disposition of Unfounded and those where the Patrol Area indicated on the report fell outside of the indicated district boundaries.



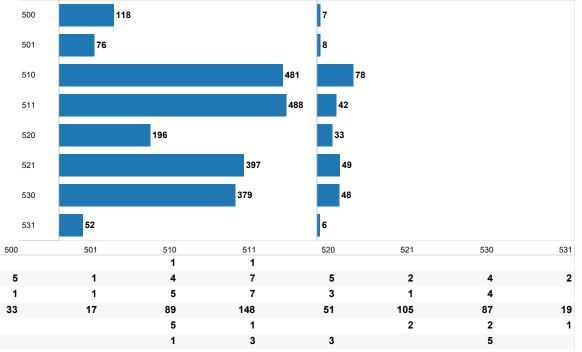
FCPD GROUP A IBR OFFENSE STATISTICS - RESTON DISTRICT





RESTON DISTRICT - 2020 BREAKDOWN by PATROL AREA





CRIMES AGAINST PROPERTY

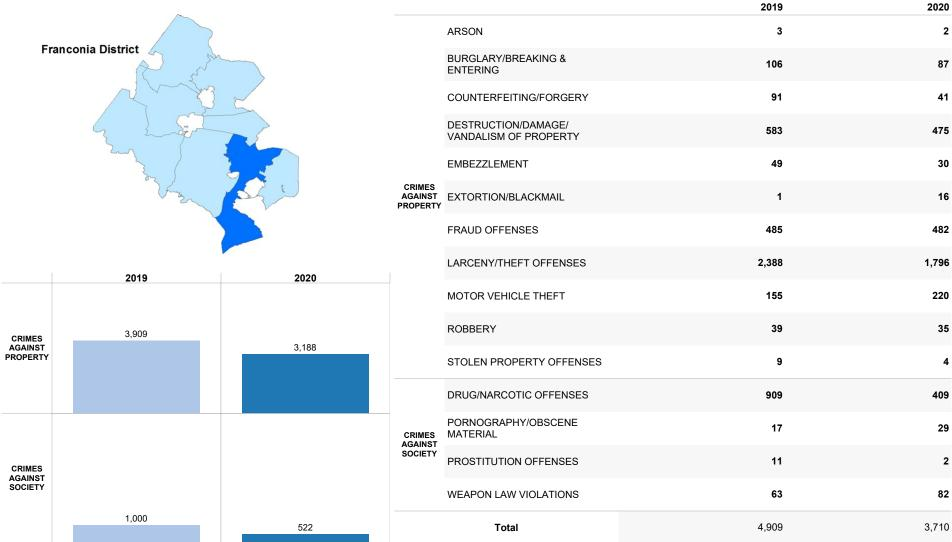
		500	501	510	511	520	521	530	531
	ARSON			1	1				
	BURGLARY/BREAKING & ENTERING	5	1	4	7	5	2	4	2
	COUNTERFEITING/FORGERY	1	1	5	7	3	1	4	
	DESTRUCTION/DAMAGE/VANDALISM OF PROPERTY	33	17	89	148	51	105	87	19
CRIMES	EMBEZZLEMENT			5	1		2	2	1
AGAINST	EXTORTION/BLACKMAIL			1	3	3		5	
PROPERTY	FRAUD OFFENSES	34	26	104	90	61	50	59	16
	LARCENY/THEFT OFFENSES	44	30	258	195	59	192	193	14
	MOTOR VEHICLE THEFT	1		10	28	11	28	22	
	ROBBERY		1	4	8	2	17	3	
	STOLEN PROPERTY OFFENSES					1			
	DRUG/NARCOTIC OFFENSES	4	6	66	33	20	36	35	5
CRIMES AGAINST	PORNOGRAPHY/OBSCENE MATERIAL			2	1	4	1	1	1
SOCIETY	PROSTITUTION OFFENSES					1			
	WEAPON LAW VIOLATIONS	3	2	10	8	8	12	12	
	Grand Total	125	84	559	530	229	446	427	58

IBR Offenses above exclude those with a disposition of Unfounded and those where the Patrol Area indicated on the report fell outside of the indicated district boundaries.

CRIMES AGAINST SOCIETY



FCPD GROUP A IBR OFFENSE STATISTICS - FRANCONIA DISTRICT



2

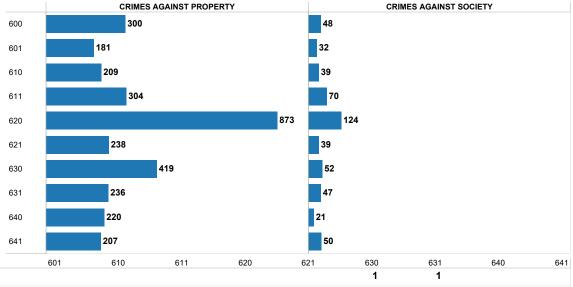
4

2



FRANCONIA DISTRICT - 2020 BREAKDOWN by PATROL AREA



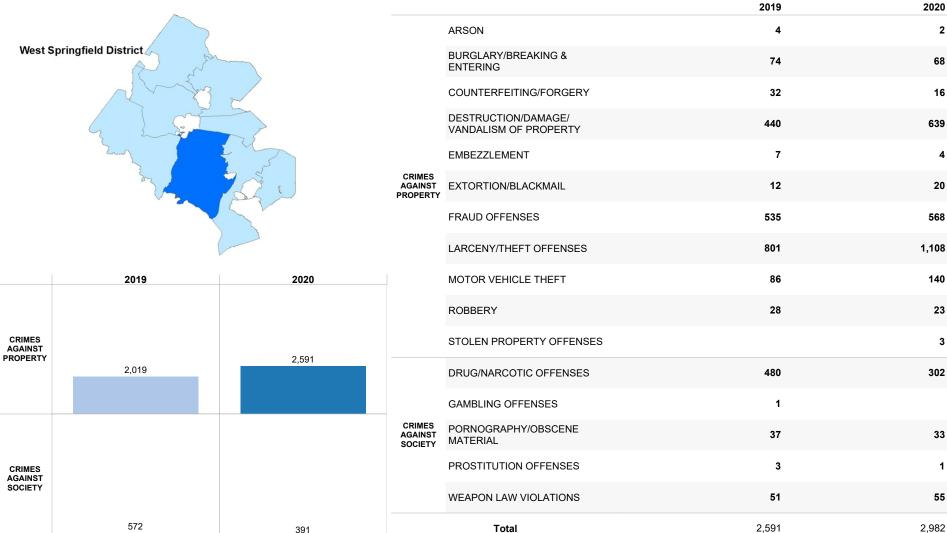


		600	601	610	611	620	621	630	631	640	641
	ARSON							1	1		
	BURGLARY/BREAKING & ENTERING	11	8	6	13	11	15	6	5	9	3
	COUNTERFEITING/FORGERY		3	5	8	8	1	4	5	1	6
	DESTRUCTION/DAMAGE/VANDALISM OF PROPERTY	56	25	41	56	64	47	62	40	37	47
CRIMES	EMBEZZLEMENT	1		12	2	8		3		2	2
AGAINST	EXTORTION/BLACKMAIL	3		2	2	1	1	2	3	1	1
PROPERTY	FRAUD OFFENSES	45	35	32	42	98	43	71	53	35	28
	LARCENY/THEFT OFFENSES	150	89	87	147	645	114	245	117	110	91
	MOTOR VEHICLE THEFT	28	21	20	27	29	15	25	10	24	21
	ROBBERY	6		4	7	7	2		2	1	6
	STOLEN PROPERTY OFFENSES					2					2
	DRUG/NARCOTIC OFFENSES	34	24	30	60	105	30	41	43	14	28
CRIMES	PORNOGRAPHY/OBSCENE MATERIAL	7	1	1	3	6	2	3		1	5
AGAINST SOCIETY	PROSTITUTION OFFENSES					1					1
	WEAPON LAW VIOLATIONS	7	7	8	7	12	7	8	4	6	16
	Grand Total	348	213	248	374	997	277	471	283	241	257

IBR Offenses above exclude those with a disposition of Unfounded and those where the Patrol Area indicated on the report fell outside of the indicated district boundaries.

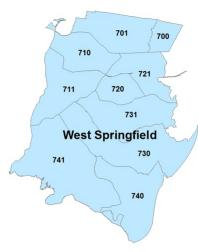


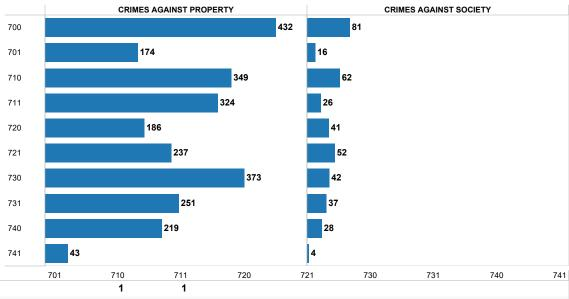
FCPD GROUP A IBR OFFENSE STATISTICS - WEST SPRINGFIELD DISTRICT





WEST SPRINGFIELD DISTRICT - 2020 BREAKDOWN by PATROL AREA



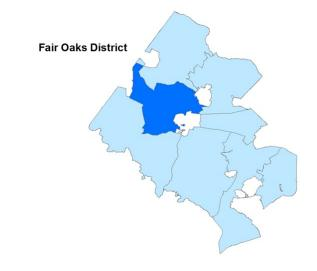


		700	701	710	711	720	721	730	731	740	741
	ARSON			1	1						
	BURGLARY/BREAKING & ENTERING	12	1	14	5	5	7	10	9	5	
	COUNTERFEITING/FORGERY	1		2	1	1	4	4		3	
	DESTRUCTION/DAMAGE/VANDALISM OF PROPERTY	124	42	121	85	30	58	60	31	66	20
CRIMES	EMBEZZLEMENT				1	1		2			
AGAINST	EXTORTION/BLACKMAIL	1		2	4	1	1	1	7	2	1
PROPERTY	FRAUD OFFENSES	61	61	74	67	49	48	91	72	38	7
	LARCENY/THEFT OFFENSES	196	59	122	149	90	99	175	113	89	15
	MOTOR VEHICLE THEFT	30	10	11	11	6	19	25	14	14	
	ROBBERY	7		1		3	1	5	4	2	
	STOLEN PROPERTY OFFENSES		1	1					1		
	DRUG/NARCOTIC OFFENSES	61	13	46	22	36	41	30	26	22	3
CRIMES AGAINST SOCIETY	PORNOGRAPHY/OBSCENE MATERIAL	7	2	3	1	2	5	4	8	1	
	PROSTITUTION OFFENSES	1									
	WEAPON LAW VIOLATIONS	12	1	13	3	3	6	8	3	5	1
	Grand Total	513	190	411	350	227	289	415	288	247	47

IBR Offenses above exclude those with a disposition of Unfounded and those where the Patrol Area indicated on the report fell outside of the indicated district boundaries.



FCPD GROUP A IBR OFFENSE STATISTICS - FAIR OAKS DISTRICT



CRIMES AGAINST PROPERTY 2,303 2,285 CRIMES AGAINST SOCIETY 769		2019	2020
AGAINST SOCIETY	AGAINST	2,303	2,285
AGAINST SOCIETY			
430	AGAINST	769	438

		2019	2020
	ARSON	2	2
	BURGLARY/BREAKING & ENTERING	51	48
	COUNTERFEITING/FORGERY	54	41
	DESTRUCTION/DAMAGE/ VANDALISM OF PROPERTY	431	449
	EMBEZZLEMENT	22	11
CRIMES AGAINST PROPERTY	EXTORTION/BLACKMAIL	5	22
	FRAUD OFFENSES	535	526
	LARCENY/THEFT OFFENSES	1,118	1,073
	MOTOR VEHICLE THEFT	60	87
	ROBBERY	23	21
	STOLEN PROPERTY OFFENSES	2	5
	DRUG/NARCOTIC OFFENSES	672	305
	GAMBLING OFFENSES	1	
CRIMES AGAINST SOCIETY	PORNOGRAPHY/OBSCENE MATERIAL	52	74
	PROSTITUTION OFFENSES	5	4
	WEAPON LAW VIOLATIONS	39	55
Total		3,072	2,723

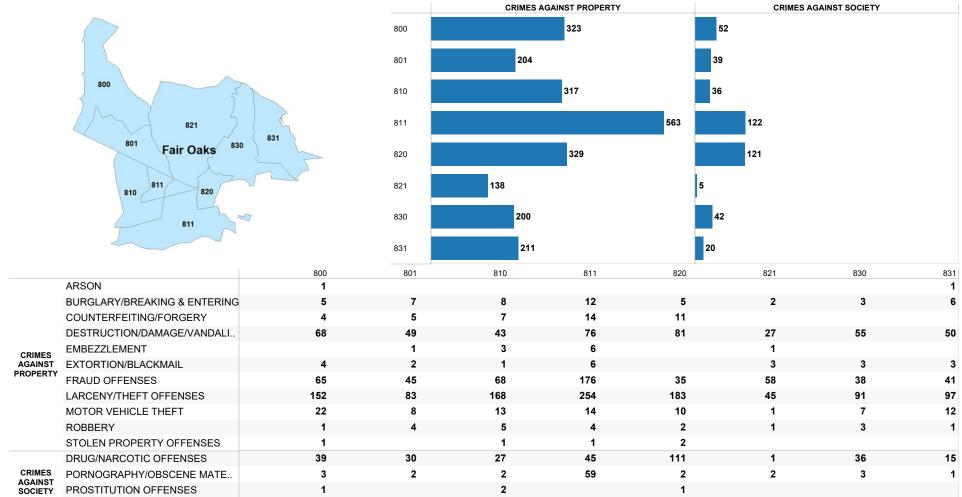


WEAPON LAW VIOLATIONS

Grand Total

FCPD GROUP A IBR OFFENSE STATISTICS

FAIR OAKS DISTRICT - 2020 BREAKDOWN by PATROL AREA

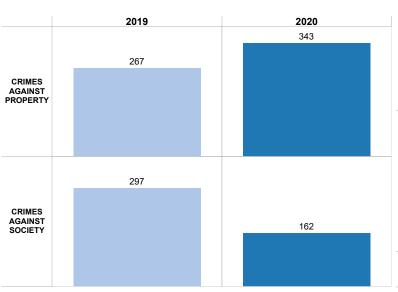


IBR Offenses above exclude those with a disposition of Unfounded and those where the Patrol Area indicated on the report fell outside of the indicated district boundaries.



FCPD GROUP A IBR OFFENSE STATISTICS - NO DISTRICT INDICATED ON REPORT

NO STATION INDICATED



		2019	2020
	BURGLARY/BREAKING & ENTERING	1	2
	COUNTERFEITING/FORGERY	28	14
	DESTRUCTION/DAMAGE/ VANDALISM OF PROPERTY	23	39
	EMBEZZLEMENT	2	3
CRIMES AGAINST	EXTORTION/BLACKMAIL		13
PROPERTY	FRAUD OFFENSES	86	161
	LARCENY/THEFT OFFENSES	110	90
	MOTOR VEHICLE THEFT	10	13
	ROBBERY	5	5
	STOLEN PROPERTY OFFENSES	2	3
	DRUG/NARCOTIC OFFENSES	275	134
CRIMES AGAINST	PORNOGRAPHY/OBSCENE MATERIAL	6	5
SOCIETY	PROSTITUTION OFFENSES	6	4
	WEAPON LAW VIOLATIONS	10	19
	Total	564	505

FCPD Statistical Report 2019-2020 Page 31



2019 Case Status & Closure Rates

The following Group A offense "closed" status and "closure rates" are based on case disposition at the time of publishing. Closed status includes the following disposition types: Closures by Arrest, Exceptional closures and Service closures for all founded offenses. Exceptional closures include those where investigative efforts for a crime committed result in circumstances where it is beyond police means to make an arrest. Service closures include those where investigative efforts determine that there was no crime committed. Closure rates are calculated based on the percentage of "closed" dispositions in comparison to the overall number of reported offenses in each category. The number of offenses includes both those where the offender attempted an offense and those where the offender completed the offense. The calendar year included represents the year in which the crime was reported.

2019 GF	ROUP A CASE STATU	2019 GROUP A CLOSURE RATES			
	ACTIVE	CLOSED	Total		CLOSED
ARSON	19	11	30	ARSON	36.67%
ASSAULT OFFENSES	3,392	3,577	6,969	ASSAULT OFFENSES	51.33%
BRIBERY		1	1	BRIBERY	100.00%
BURGLARY/BREAKING & ENTERING	382	248	630	BURGLARY/BREAKING & ENTERING	39.37%
COUNTERFEITING/FORGERY	226	238	464	COUNTERFEITING/FORGERY	51.29%
DESTRUCTION/DAMAGE/VANDALISM OF PROPERTY	3,493	648	4,141	DESTRUCTION/DAMAGE/VANDALISM OF PROPERTY	15.65%
DRUG/NARCOTIC OFFENSES	1,040	4,554	5,594	DRUG/NARCOTIC OFFENSES	81.41%
EMBEZZLEMENT	54	153	207	EMBEZZLEMENT	73.91%
EXTORTION/BLACKMAIL	49	10	59	EXTORTION/BLACKMAIL	16.95%
FRAUD OFFENSES	3,354	383	3,737	FRAUD OFFENSES	10.25%
GAMBLING OFFENSES		2	2	GAMBLING OFFENSES	100.00%
HOMICIDE OFFENSES		13	13	HOMICIDE OFFENSES	100.00%
KIDNAPPING/ABDUCTION	25	85	110	KIDNAPPING/ABDUCTION	77.27%
LARCENY/THEFT OFFENSES	7,967	4,104	12,071	LARCENY/THEFT OFFENSES	34.00%
MOTOR VEHICLE THEFT	615	224	839	MOTOR VEHICLE THEFT	26.70%
PORNOGRAPHY/OBSCENE MATERIAL	101	98	199	PORNOGRAPHY/OBSCENE MATERIAL	49.25%
PROSTITUTION OFFENSES	11	58	69	PROSTITUTION OFFENSES	84.06%
ROBBERY	194	148	342	ROBBERY	43.27%
SEX OFFENSES, FORCIBLE	102	195	297	SEX OFFENSES, FORCIBLE	65.66%
SEX OFFENSES, NONFORCIBLE	3	1	4	SEX OFFENSES, NONFORCIBLE	25.00%
STOLEN PROPERTY OFFENSES	8	42	50	STOLEN PROPERTY OFFENSES	84.00%
WEAPON LAW VIOLATIONS	182	272	454	WEAPON LAW VIOLATIONS	59.91%
Total	21,217	15,065	36,282	Total	41.52%



2020 Case Status & Closure Rates

The following Group A offense "closed" status and "closure rates" are based on case disposition at the time of publishing. Closed status includes the following disposition types: Closures by Arrest, Exceptional closures and Service closures for all founded offenses. Exceptional closures include those where investigative efforts for a crime committed result in circumstances where it is beyond police means to make an arrest. Service closures include those where investigative efforts determine that there was no crime committed. Closure rates are calculated based on the percentage of "closed" dispositions in comparison to the overall number of reported offenses in each category. The number of offenses includes both those where the offender attempted an offense and those where the offender completed the offense. The calendar year included represents the year in which the crime was reported.

2020 GF	ROUP A CASE STATU	2020 GROUP A CLOSURE RATES			
	ACTIVE	CLOSED	Total		CLOSED
ALL OTHER OFFENSES	101	26	127	ALL OTHER OFFENSES	20.47%
ARSON	10	5	15	ARSON	33.33%
ASSAULT OFFENSES	3,662	3,085	6,747	ASSAULT OFFENSES	45.72%
BRIBERY		1	1	BRIBERY	100.00%
BURGLARY/BREAKING & ENTERING	412	212	624	BURGLARY/BREAKING & ENTERING	33.97%
COUNTERFEITING/FORGERY	178	108	286	COUNTERFEITING/FORGERY	37.76%
DESTRUCTION/DAMAGE/VANDALISM OF PROPERTY	4,037	646	4,683	DESTRUCTION/DAMAGE/VANDALISM OF PROPERTY	13.79%
DRUG/NARCOTIC OFFENSES	759	2,180	2,939	DRUG/NARCOTIC OFFENSES	74.17%
EMBEZZLEMENT	39	83	122	EMBEZZLEMENT	68.03%
EXTORTION/BLACKMAIL	122	7	129	EXTORTION/BLACKMAIL	5.43%
FRAUD OFFENSES	3,663	212	3,875	FRAUD OFFENSES	5.47%
HOMICIDE OFFENSES	7	8	15	HOMICIDE OFFENSES	53.33%
KIDNAPPING/ABDUCTION	25	82	107	KIDNAPPING/ABDUCTION	76.64%
LARCENY/THEFT OFFENSES	9,275	2,616	11,891	LARCENY/THEFT OFFENSES	22.00%
MOTOR VEHICLE THEFT	1,045	238	1,283	MOTOR VEHICLE THEFT	18.55%
PORNOGRAPHY/OBSCENE MATERIAL	151	95	246	PORNOGRAPHY/OBSCENE MATERIAL	38.62%
PROSTITUTION OFFENSES	9	16	25	PROSTITUTION OFFENSES	64.00%
ROBBERY	209	105	314	ROBBERY	33.44%
SEX OFFENSES, FORCIBLE	92	132	224	SEX OFFENSES, FORCIBLE	58.93%
SEX OFFENSES, NONFORCIBLE	3	4	7	SEX OFFENSES, NONFORCIBLE	57.14%
STOLEN PROPERTY OFFENSES	12	27	39	STOLEN PROPERTY OFFENSES	69.23%
WEAPON LAW VIOLATIONS	276	240	516	WEAPON LAW VIOLATIONS	46.51%
Total	24,087	10,128	34,215	Total	29.60%



FAIRFAX COUNTY POLICE DEPARTMENT STATISTICAL REPORT

CALLS FOR SERVICE

- SERVICES RENDERED FOR COMMUNITY MEMBER CALLS & OFFICER INITIATED CALLS -



FAIRFAX COUNTY POLICE DEPARTMENT STATISTICAL PACKAGE - CALLS FOR SERVICE YEARS: 2019 & 2020

March 2021

The Fairfax County Police Department gathers Calls For Service statistical data based on the date the call is entered into the FCPD Records Management System.

There are three main categories of Calls For Service included in the number of Calls For Service for which FCPD has rendered service: Criminal, Service and Traffic.

This report represents the Fairfax County Police Department's <u>Calls For Service</u> whether generated by community member calls or self-initiation on the part of the officer. Calls For Service captured in this report include all dispositions whether Founded or Unfounded and excludes those with a description of Null or Miscellaneous.

CALLS FOR SERVICE CATEGORIES

Calls For Service may include any of the following:

CRIMINAL CALLS FOR SERVICE:

Alcohol Beverage Control Violation, Abduction, Assault with Weapon, Bait Vehicle Incident, Bomb threat, Burglary, Destruction of Property, Disorderly Conduct, Domestic Violence, Driving While Intoxicated, Drunk In Public, Escape from Police Custody, Explosive Device, Fight, Firefighter in Immediate Danger, Forgery, Fraud, Graffiti, Identity Theft, Juvenile Case: Child Abuse, Larceny, Loitering, Loud Party, Missile into Occupied Dwelling/Vehicle, Murder, Narcotics Event, Noise Violation, Officer in Immediate Danger, Peeping, Prowler, Related to Financial Crimes, Robbery, Sex Offense, Shoplifting with Apprehension, Simple Assault, Solicitor Violation, Subject Pursuit, Telephone Harassment, Trespassing, Unlawful Entry, Vehicle Stolen/Recovery, Vehicle Tampering, Vehicle: Unauthorized Use, Vice Event, Weapon Discharge/Brandishing

SERVICE CALLS FOR SERVICE:

Aircraft Crash/Emergency, Alarm, Animal Case, Animal Destruction, Biohazard Event, Civil Dispute, Critical Missing Person, Dead On Arrival/CPR in Progress, Domestic Dispute, Drowning, Emotionally Disturbed Person, Escort, Fire Assistance, Inspection: Code Compliance, Juvenile Case: Non-Specific, Juvenile Runaway, Lock Out, Lost/Found Property, Mental Patient Transport, Metro Train/Rail Emergency, Missing Adult, Missing Juvenile, Mobil Security Device, Notification: Dead Bird - West Nile, Open Door/Window, Organized Crimes Event, Overdose, Public Service, Pursuit, River Rescue, School Crossing, Service: Fire at the Jail, Stake Out, Subject Stop, Suicide, Suicide Attempt, Suicide Threat, Suspicious Event, Suspicious Noise, Suspicious Person, Suspicious Vehicle, Unknown Situation/Call For Help, Vessel Assistance - Marine Patrol, Vessel Stop, Warrant Service, Weapons of Mass Destruction

TRAFFIC CALLS FOR SERVICE:

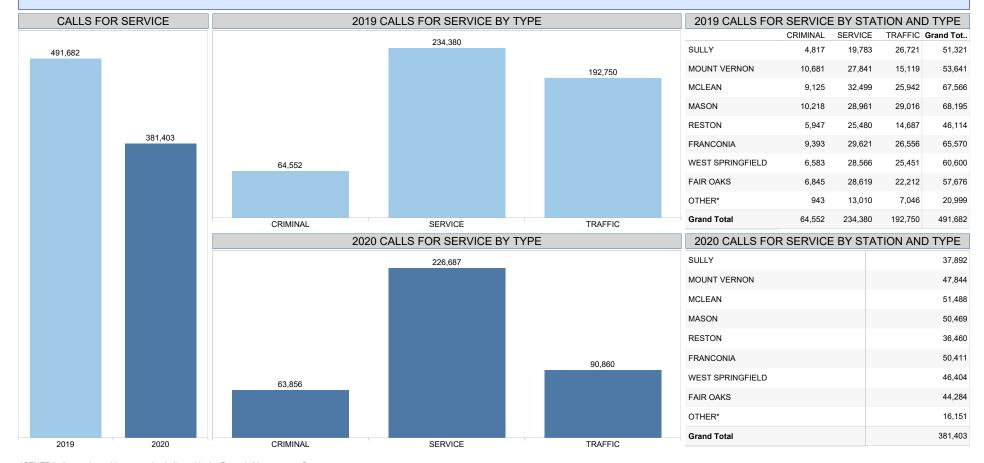
Abandoned Vehicle, Accident, Accident Non-DMV Reportable, Disabled/Stranded Motorist, Fatal Accident, Fire Department Vehicle Accident, Hazard in Roadway, Inoperative Vehicle on Private Property, Parking Violation, Road Check, Traffic Complaint/Violation, Traffic Control, Traffic Enforcement, Traffic Pursuit, Traffic Stop, Train Accident or Fire



FCPD CALLS FOR SERVICE

The Fairfax County Police Department Calls For Service statistics below are based on requests for police service as received by the call taker for community member calls and/or by the primary officer for officer initiated calls. Calls for service are tabulated by year based on the year of the date on which the call was entered.

The below calls for service data excludes event category values of Court, Admin and Null and event descriptions of Miscellaneous Complaint and Null.



^{*}OTHER indicates data without a station indicated in the Records Management System.



FCPD AVERAGE RESPONSE TIMES

RESPONSE TIMES BY PRIORITY AND STATION

Response Time indicates the length of time elapsed (in minutes) from the time a call was entered by DPSC to the arrival of the (first) officer on scene.

Priority 1:

A life threatening event is occurring or has occurred

Priority 2:

Event of serious threat to property or public order or the possibility of escalating to life threatening exists

Priority 3:

Event presents a threat to public safety or convenience

Priority 4 thru 9:

Routine or minor events, little or no threat to public safety, persons, property

Response times have been filtered to exclude those responses with indicated values equal to 65 minutes or greater. This exclusion accounts for outlier values created when the first responding officer's time of arrival on scene has not been captured in a given event.

	2019 AVERAGE TIME (IN MINUTES) BY STATION AND PRIORITY									
	1	2	3	Average Response Time by Station						
SULLY	3.7	7.8	5.0	5.5						
MOUNT VERNON	3.2	6.0	7.5	5.6						
MCLEAN	4.9	7.9	7.3	6.7						
MASON	4.2	6.0	4.9	5.1						
RESTON	3.4	7.7	8.2	6.4						
FRANCONIA	3.3	6.4	5.9	5.2						
WEST SPRINGFIELD	4.9	8.0	7.3	6.7						
FAIR OAKS	5.8	8.3	7.9	7.3						
Average Response Time by Priority	4.2	7.3	6.8	6.1						

	2020 AVERAGE TIME (IN MINUTES) BY STATION AND PRIORITY									
	1	2	3	Average Response Time by Station						
SULLY	4.6	7.5	6.8	6.3						
MOUNT VERNON	3.6	5.9	9.5	6.3						
MCLEAN	4.5	7.4	9.6	7.2						
MASON	3.6	5.9	7.9	5.8						
RESTON	4.8	7.6	10.4	7.6						
FRANCONIA	4.1	6.5	8.5	6.4						
WEST SPRINGFIELD	4.6	8.0	10.7	7.8						
FAIR OAKS	5.7	8.1	9.5	7.8						
Average Response Time by Priority	4.4	7.1	9.1	6.9						



FCPD AVERAGE RESPONSE TIMES

PRIORITY 1 RESPONSE TIMES BY HOUR BLOCK

Response Time indicates the length of time elapsed (in minutes) from the time a call was entered by DPSC to the arrival of the (first) officer on scene. Time is based on a 24-hour clock and grouped in 4 hour increments.

Priority 1: A life threatening event is occurring or has occurred

Priority 2:

Event of serious threat to property or public order or the possibility of escalating to life threatening exists

Priority 3:

Event presents a threat to public safety or convenience

Priority 4 thru 9:

Routine or minor events, little or no threat to public safety, persons, property

Response times have been filtered to exclude those responses with indicated values equal to 65 minutes or greater. This exclusion accounts for outlier values created when the first responding officer's time of arrival on scene has not been captured in a given event.

	2019 AVERAGE TIME (IN MINUTES) BY STATION AND TIME										
	0600-0959	1000-1359	1400-1759	1800-2159	2200-0159	0200-0559	Avg Response Time				
SULLY	5.3	4.1	4.2	5.4	1.7	2.3					
MOUNT VERNON	3.4	4.6	3.7	3.9	2.1						
MCLEAN	4.0	6.2	10.1	2.9	3.3						
MASON	4.6	4.1	6.7	5.0	2.9						
RESTON	2.6	4.0	3.6	5.0	3.3						
FRANCONIA	3.0	3.9	3.6	4.0	2.0						
WEST SPRINGFIELD	4.4	3.5	6.4	5.0	4.1						
FAIR OAKS	6.8	6.1	10.4	6.6	2.0						
Average Response Time by Station	4.3	4.5	6.1	4.7	2.7						

	2020 AVERAGE TIME (IN MINUTES) BY STATION AND TIME											
	0600-0959	1000-1359	1400-1759	1800-2159	2200-0159	0200-0559	Avg Response Time					
SULLY	4.6	5.4	6.8	4.7	2.9	2.9	4.5					
MOUNT VERNON	2.5	3.8	4.2	4.6	3.2	2.0	3.4					
MCLEAN	6.6	6.5	3.4	4.3	3.7	3.6	4.7					
MASON	5.1	4.6	3.9	3.2	3.2	3.2	3.9					
RESTON	3.8	4.2	5.8	5.6	3.4	5.5	4.7					
FRANCONIA	5.2	5.6	7.2	2.7	3.3	3.1	4.5					
WEST SPRINGFIELD	5.3	7.5	4.0	2.7	3.8	5.0	4.7					
FAIR OAKS	7.0	4.0	6.3	6.9	4.2	3.7	5.3					
Average Response Time by Station	5.0	5.2	5.2	4.3	3.5	3.6	4.5					



FAIRFAX COUNTY POLICE DEPARTMENT STATISTICAL REPORT

ARRESTS & CITATIONS



FAIRFAX COUNTY POLICE DEPARTMENT STATISTICAL PACKAGE - ARRESTS & CITATIONS

YEARS: 2019 & 2020

March 2021

The Fairfax County Police Department gathers statistical data based on the Virginia State Police Uniform Crime Reporting Incident Based Reporting (IBR) system. Information relating to two different levels of offenses is collected by the IBR system. The most serious offenses are designated as Group "A" offenses; the less serious offenses are designated as Group "B" offenses. Group "A" offenses consist of 22 categories of crimes involving 46 different offenses; a maximum of 10 offenses per incident may be reported.

NON-IBR REPORTABLE ARRESTS
In addition to those offense categories reported as Group A and Group B, this report also captures those arrests made by the Farifax County Police Department which have been deemed Non-IBR Reportable by the Virginia State Police Uniform Crime Reporting IBR system.

The use of named Districts indicates arrests made within the particular police district's geographical boundaries regardless of officer assignment. This data is not reflective of Board of Supervisor District boundaries.

Arrest numbers are based on the number of charges - not the number of individuals taken into custody.

FCPD began capturing the Group B category Runaway (Juvenile Runaway) as arrests in 2012. Runaways are the only non-criminal category contained within arrest statistics.

GROUP A IBR ARREST CATEGORIES

Arson

Assault Offenses: Aggravated Assault, Simple Assault, Intimidation

Bribery

Burglary/Breaking and Entering

Counterfeiting/Forgery

Destruction/Damage/Vandalism of Property

Drug/Narcotic Offenses: Drug/Narcotic Violations, Drug Equipment Violations

Embezzlement Extortion/Blackmail

Fraud Offenses: False Pretenses/Swindle/Confidence Game, Credit Card/Automatic Teller Machine Fraud, Impersonation, Welfare Fraud, Wire Fraud

Gambling Offenses: Betting/Watering, Operating/Promoting/Assisting Gambling, Gambling Equipment Violations, Sports Tampering

Homicide Offenses: Murder and Nonnegligent Manslaughter, Negligent Manslaughter

Kidnapping/Abduction

Larceny/Theft Offenses: Pocket-picking, Purse-snatching, Shoplifting, Theft from Building, Theft from Coin-Operated Machine or Device, Theft from Motor Vehicle,

Theft of Motor Vehicle Parts or Accessories, All Other Larceny

Motor Vehicle Theft

Pornography/Obscene Material

Prostitution Offenses: Prostitution, Assisting or Promoting Prostitution

Robbery

Sex Offenses, Forcible: Forcible Rape, Forcible Sodomy, Sexual Assault With An Object, Forcible Fondling

Sex Offenses, Nonforcible: Incest, Statutory Rape

Stolen Property Offenses Weapon Law Violations

GROUP B IBR ARREST CATEGORIES

Curfew/Loitering/Vagrancy Violations Disorderly Conduct Driving Under the Influence Drunkenness Family Offenses, Nonviolent

Liquor Law Violations

Peeping Tom Runaway

Bad Checks

Trespass of Real Property

Conspiracy to commit one of the Group A Offenses

All Other Offenses

NON-IBR REPORTABLE ARRESTS



FCPD ARREST STATISTICS - SULLY DISTRICT

Year of ArrestDate	UNDER 18	18 OR OLDER	UNKNOWN
2019	261	2,198	29
2020	124	1,597	3

		2019				2020	0	
IBR CATEGORY	UNDER 18	18 OR OLDER	UNKNOWN	YEAR TOTAL	UNDER 18	18 OR OLDER	UNKNOWN	YEAR TOTAL
ASSAULT OFFENSES	27	188	11	226	36	186	1	223
BAD CHECKS		1		1		2		2
BURGLARY/BREAKING & ENTERING	5	11		16	2	9		11
COUNTERFEITING/FORGERY		27		27		10		10
DESTRUCTION/DAMAGE/VANDALISM OF PROPERTY	11	50		61	18	34		52
DISORDERLY CONDUCT		13		13		9		9
DRIVING UNDER THE INFLUENCE		191	2	193		187		187
DRUG/NARCOTIC OFFENSES	39	567	7	613	16	275	2	293
DRUNKENNESS	4	256	2	262	3	164		167
EMBEZZLEMENT		2		2	2	15		17
FAMILY OFFENSES, NON-VIOLENT		6		6		4		4
FRAUD OFFENSES	7	117	2	126		76		76
HOMICIDE OFFENSES		1		1		1		1
JUVENILE RUNAWAY	104			104				
KIDNAPPING/ABDUCTION		4		4		11		11
LARCENY/THEFT OFFENSES	8	98	2	108	12	75		87
LIQUOR LAW VIOLATIONS	6	76	1	83	3	27		30
MOTOR VEHICLE THEFT	2	9		11		5		5
PEEPING TOM		1		1				
PORNOGRAPHY/OBSCENE MATERIAL		8		8		15		15
PROSTITUTION OFFENSES		19	1	20		3		3
ROBBERY	5	6		11	4	5		9
SEX OFFENSES, FORCIBLE	2	6		8		9		9
SEX OFFENSES, NON-FORCIBLE		1		1		1		1
STOLEN PROPERTY OFFENSES		7		7		6		6
TRESPASS OF REAL PROPERTY	14	47	1	62	5	37		42
WEAPON LAW VIOLATIONS		20		20	3	22		25
NON-IBR REPORTABLE*	4	193		197	4	178		182
ALL OTHER OFFENSES	23	273		296	16	231		247
TOTAL	261	2,198	29	2,488	124	1,597	3	1,724



FCPD ARREST STATISTICS - SULLY DISTRICT

Year of ArrestDate	UNDER 18		18 OR OLDER	UNKNOWN	
2019	261	2,198		29	
2020	124	1,597		3	

		2019				2020)	
IBR CATEGORY	UNDER 18	18 OR OLDER	UNKNOWN	YEAR TOTAL	UNDER 18	18 OR OLDER	UNKNOWN	YEAR TOTAL
ASSAULT OFFENSES	27	188	11	226	36	186	1	223
BAD CHECKS		1		1		2		2
BURGLARY/BREAKING & ENTERING	5	11		16	2	9		11
COUNTERFEITING/FORGERY		27		27		10		10
DESTRUCTION/DAMAGE/VANDALISM OF PROPERTY	11	50		61	18	34		52
DISORDERLY CONDUCT		13		13		9		9
DRIVING UNDER THE INFLUENCE		191	2	193		187		187
DRUG/NARCOTIC OFFENSES	39	567	7	613	16	275	2	293
DRUNKENNESS	4	256	2	262	3	164		167
EMBEZZLEMENT		2		2	2	15		17
FAMILY OFFENSES, NON-VIOLENT		6		6		4		4
FRAUD OFFENSES	7	117	2	126		76		76
HOMICIDE OFFENSES		1		1		1		1
JUVENILE RUNAWAY	104			104				
KIDNAPPING/ABDUCTION		4		4		11		11
LARCENY/THEFT OFFENSES	8	98	2	108	12	75		87
LIQUOR LAW VIOLATIONS	6	76	1	83	3	27		30
MOTOR VEHICLE THEFT	2	9		11		5		5
PEEPING TOM		1		1				
PORNOGRAPHY/OBSCENE MATERIAL		8		8		15		15
PROSTITUTION OFFENSES		19	1	20		3		3
ROBBERY	5	6		11	4	5		9
SEX OFFENSES, FORCIBLE	2	6		8		9		9
SEX OFFENSES, NON-FORCIBLE		1		1		1		1
STOLEN PROPERTY OFFENSES		7		7		6		6
TRESPASS OF REAL PROPERTY	14	47	1	62	5	37		42
WEAPON LAW VIOLATIONS		20		20	3	22		25
NON-IBR REPORTABLE*	4	193		197	4	178		182
ALL OTHER OFFENSES	23	273		296	16	231		247
TOTAL	261	2,198	29	2,488	124	1,597	3	1,724



FCPD ARREST STATISTICS - MT VERNON DISTRICT

Year of ArrestDate	UNDER 18	18 OR OLDER	UNKNOWN
2019	415	4,017	15
2020	142	2,712	3

		2019				2020)	
IBR CATEGORY	UNDER 18	18 OR OLDER	UNKNOWN	YEAR TOTAL	UNDER 18	18 OR OLDER	UNKNOWN	YEAR TOTAL
ARSON		1		1		2		2
ASSAULT OFFENSES	51	560	7	618	21	448		469
BAD CHECKS		6		6				
BURGLARY/BREAKING & ENTERING	4	28		32	2	26		28
CONSPIRACY TO COMMIT GROUP A OFFENSE		2		2				
COUNTERFEITING/FORGERY		40		40		22		22
DESTRUCTION/DAMAGE/VANDALISM OF PROPERTY	16	118		134	11	131		142
DISORDERLY CONDUCT	4	43		47	2	38		40
DRIVING UNDER THE INFLUENCE	2	150		152	1	104		105
DRUG/NARCOTIC OFFENSES	53	906	3	962	23	390	2	415
DRUNKENNESS	6	459	2	467	4	241		245
EMBEZZLEMENT	1	13	1	15		11		11
FAMILY OFFENSES, NON-VIOLENT	1	15		16		10		10
FRAUD OFFENSES	9	106		115	2	66		68
JUVENILE RUNAWAY	137			137	3			3
KIDNAPPING/ABDUCTION		19		19		16		16
LARCENY/THEFT OFFENSES	51	305		356	20	412		432
LIQUOR LAW VIOLATIONS	8	49		57		16		16
MOTOR VEHICLE THEFT	9	22		31	4	23		27
PEEPING TOM		1		1				
PORNOGRAPHY/OBSCENE MATERIAL		37		37		15		15
PROSTITUTION OFFENSES		1		1		1		1
ROBBERY	4	34	1	39	2	19		21
SEX OFFENSES, FORCIBLE		20		20	2	17		19
SEX OFFENSES, NON-FORCIBLE		3		3				
STOLEN PROPERTY OFFENSES		25		25	4	8		12
TRESPASS OF REAL PROPERTY	15	191		206	12	100	1	113
WEAPON LAW VIOLATIONS	7	88		95	4	55		59
NON-IBR REPORTABLE*	6	216		222	6	143		149
ALL OTHER OFFENSES	31	559	1	591	19	398		417
TOTAL	415	4,017	15	4,447	142	2,712	3	2,857



FCPD ARREST STATISTICS - MCLEAN DISTRICT

Year of ArrestDate	UNDER 18	18 OR OLDER	UNKNOWN	
2019	789	3,716	80	
2020	359	2,159	9	

		2019				2020	0	
IBR CATEGORY	18 OR OLDER	UNDER 18	UNKNOWN	YEAR TOTAL	18 OR OLDER	UNDER 18	UNKNOWN	YEAR TOTAL
ARSON	2			2				
ASSAULT OFFENSES	276	40	23	339	222	13	3	238
BAD CHECKS	3			3				
BURGLARY/BREAKING & ENTERING	7	6	1	14	14			14
CONSPIRACY TO COMMIT GROUP A OFFENSE	3			3	1			1
COUNTERFEITING/FORGERY	82	1	1	84	62			62
DESTRUCTION/DAMAGE/VANDALISM OF PROPERTY	69	12	3	84	64	4	1	69
DISORDERLY CONDUCT	27	9		36	12			12
DRIVING UNDER THE INFLUENCE	278	1	1	280	176			176
DRUG/NARCOTIC OFFENSES	504	62	5	571	200	23	1	224
DRUNKENNESS	310	7	4	321	162	4		166
EMBEZZLEMENT	24	1		25	19	1		20
FAMILY OFFENSES, NON-VIOLENT	6	1	1	8	2			2
FRAUD OFFENSES	273	31	5	309	154	30		184
GAMBLING OFFENSES	1			1				
HOMICIDE OFFENSES	1			1	1			1
JUVENILE RUNAWAY		98		98		3		3
KIDNAPPING/ABDUCTION	11		1	12	8			8
LARCENY/THEFT OFFENSES	1,069	400	29	1,498	565	214	3	782
LIQUOR LAW VIOLATIONS	46	31	1	78	14	10		24
MOTOR VEHICLE THEFT	5	2		7	12	2		14
PORNOGRAPHY/OBSCENE MATERIAL	18			18	6	1		7
PROSTITUTION OFFENSES	9			9	4			4
ROBBERY	3	2		5	9			9
SEX OFFENSES, FORCIBLE	12	1		13	8			8
SEX OFFENSES, NON-FORCIBLE	1			1	1			1
STOLEN PROPERTY OFFENSES	12	4		16	12			12
TRESPASS OF REAL PROPERTY	110	21	3	134	72	28		100
WEAPON LAW VIOLATIONS	30	2	1	33	21	1		22
NON-IBR REPORTABLE*	196	5	1	202	94	4		98
ALL OTHER OFFENSES	328	52		380	244	21	1	266
TOTAL	3,716	789	80	4,585	2,159	359	9	2,527



FCPD ARREST STATISTICS - MASON DISTRICT

Year of ArrestDate	UNDER 18	18 OR OLDER	UNKNOWN
2019	634	4,704	47
2020	487	3,051	6

		2019				2020		
IBR CATEGORY	UNDER 18	18 OR OLDER	UNKNOWN	YEAR TOTAL	UNDER 18	18 OR OLDER	UNKNOWN	YEAR TOTAL
ARSON		2		2		2		2
ASSAULT OFFENSES	87	388	10	485	69	342	2	413
BAD CHECKS		3		3		1		1
BRIBERY						1		1
BURGLARY/BREAKING & ENTERING	7	12		19	3	12		15
CONSPIRACY TO COMMIT GROUP A OFFENSE		1		1		1		1
COUNTERFEITING/FORGERY	1	63		64		22		22
DESTRUCTION/DAMAGE/VANDALISM OF PROPERTY	31	82	1	114	50	101		151
DISORDERLY CONDUCT	8	46		54	12	35		47
DRIVING UNDER THE INFLUENCE	5	458	1	464	1	241		242
DRUG/NARCOTIC OFFENSES	67	799	9	875	58	415		473
DRUNKENNESS	5	632	2	639	4	491		495
EMBEZZLEMENT		33		33		8		8
EXTORTION/BLACKMAIL	1	2		3				
FAMILY OFFENSES, NON-VIOLENT		17		17		7		7
FRAUD OFFENSES	11	152		163	11	91	2	104
GAMBLING OFFENSES		1		1				
HOMICIDE OFFENSES						1		1
JUVENILE RUNAWAY	113			113	2			2
KIDNAPPING/ABDUCTION	6	21		27	3	17		20
LARCENY/THEFT OFFENSES	89	497	19	605	58	375		433
LIQUOR LAW VIOLATIONS	16	258		274	5	60		65
MOTOR VEHICLE THEFT	9	12		21	23	14		37
PEEPING TOM		2		2		2		2
PORNOGRAPHY/OBSCENE MATERIAL	4	32		36		1		1
PROSTITUTION OFFENSES		22		22		4		4
ROBBERY	6	19		25	4	19	1	24
SEX OFFENSES, FORCIBLE		13		13		27		27
SEX OFFENSES, NON-FORCIBLE		4		4				
STOLEN PROPERTY OFFENSES	2	9		11	7	8		15
TRESPASS OF REAL PROPERTY	32	186	2	220	51	174	1	226
WEAPON LAW VIOLATIONS	8	36		44	7	43		50
NON-IBR REPORTABLE*	13	298	1	312	14	189		203
ALL OTHER OFFENSES	113	604	2	719	105	347		452
TOTAL	634	4,704	47	5,385	487	3,051	6	3,544



FCPD ARREST STATISTICS - RESTON DISTRICT

Year of ArrestDate	UNDER 18	18 OR OLDER	UNKNOWN	
2019	177	1,767	39	
2020	125	1,230	5	

		2019				2020	0	
IBR CATEGORY	UNDER 18	18 OR OLDER	UNKNOWN	YEAR TOTAL	UNDER 18	18 OR OLDER	UNKNOWN	YEAR TOTAL
ASSAULT OFFENSES	8	194	13	215	24	195	1	220
BAD CHECKS		4		4				
BRIBERY		1		1				
BURGLARY/BREAKING & ENTERING		10		10	2	4		6
CONSPIRACY TO COMMIT GROUP A OFFENSE		1		1		1		1
COUNTERFEITING/FORGERY		20		20	1	4		5
DESTRUCTION/DAMAGE/VANDALISM OF PROPERTY	3	52	2	57	4	47		51
DISORDERLY CONDUCT	2	19		21	1	13		14
DRIVING UNDER THE INFLUENCE		149		149	3	101		104
DRUG/NARCOTIC OFFENSES	37	296	5	338	23	144	1	168
DRUNKENNESS	1	267	4	272		185	1	186
EMBEZZLEMENT		12		12		7		7
EXTORTION/BLACKMAIL		1		1				
FAMILY OFFENSES, NON-VIOLENT		2		2	1	8		9
FRAUD OFFENSES	1	43	4	48	1	37		38
HOMICIDE OFFENSES						2		2
JUVENILE RUNAWAY	69			69	1			1
KIDNAPPING/ABDUCTION		4		4	4	11		15
LARCENY/THEFT OFFENSES	21	174	9	204	15	92		107
LIQUOR LAW VIOLATIONS	3	53		56	8	26		34
MOTOR VEHICLE THEFT		3		3	1	6		7
PEEPING TOM						6		6
PORNOGRAPHY/OBSCENE MATERIAL		56		56		20		20
PROSTITUTION OFFENSES		7		7				
ROBBERY	7	11		18	5	5		10
SEX OFFENSES, FORCIBLE		1		1	3	3		6
STOLEN PROPERTY OFFENSES		3		3		5		5
TRESPASS OF REAL PROPERTY	9	41		50	10	55	1	66
WEAPON LAW VIOLATIONS	3	20		23	1	11	1	13
NON-IBR REPORTABLE*	2	116		118	3	83		86
ALL OTHER OFFENSES	11	207	2	220	14	159		173
TOTAL	177	1,767	39	1,983	125	1,230	5	1,360



FCPD ARREST STATISTICS - FRANCONIA DISTRICT

Year of ArrestDate	UNDER 18	18 OR OLDER	UNKNOWN
2019	827	4,340	64
2020	320	2,659	3

		2019				2020)	
IBR CATEGORY	UNDER 18	18 OR OLDER	UNKNOWN	YEAR TOTAL	UNDER 18	18 OR OLDER	UNKNOWN	YEAR TOTAL
ARSON		1		1				
ASSAULT OFFENSES	35	403	9	447	31	351	1	383
BAD CHECKS		7		7		2		2
BRIBERY		2		2				
BURGLARY/BREAKING & ENTERING		14		14	4	16		20
CONSPIRACY TO COMMIT GROUP A OFFENSE		3		3				
COUNTERFEITING/FORGERY	4	79	1	84		32		32
DESTRUCTION/DAMAGE/VANDALISM OF PROPERTY	14	86	1	101	13	69		82
DISORDERLY CONDUCT	4	28		32	4	20		24
DRIVING UNDER THE INFLUENCE		263	2	265		162		162
DRUG/NARCOTIC OFFENSES	81	887	11	979	26	330		356
DRUNKENNESS	1	409	2	412	1	294		295
EMBEZZLEMENT		31		31		14		14
EXTORTION/BLACKMAIL		1		1		1		1
FAMILY OFFENSES, NON-VIOLENT		14		14		10		10
FRAUD OFFENSES	17	164	2	183	6	97		103
HOMICIDE OFFENSES		1		1		1		1
JUVENILE RUNAWAY	70			70				
KIDNAPPING/ABDUCTION		16		16		23		23
LARCENY/THEFT OFFENSES	503	865	26	1,394	144	495	2	641
LIQUOR LAW VIOLATIONS	6	38	2	46	4	20		24
MOTOR VEHICLE THEFT	4	15		19	9	14		23
PORNOGRAPHY/OBSCENE MATERIAL		18		18		3		3
PROSTITUTION OFFENSES		16		16		2		2
ROBBERY	4	11		15	1	3		4
SEX OFFENSES, FORCIBLE	3	21		24		8		8
STOLEN PROPERTY OFFENSES	5	19		24	2	4		6
TRESPASS OF REAL PROPERTY	19	76	1	96	35	117		152
WEAPON LAW VIOLATIONS	3	45		48	5	47		52
NON-IBR REPORTABLE*	8	269	2	279	10	174		184
ALL OTHER OFFENSES	46	538	5	589	25	350		375
TOTAL	827	4,340	64	5,231	320	2,659	3	2,982



FCPD ARREST STATISTICS - WEST SPRINGFIELD DISTRICT

Year of ArrestDate	UNDER 18	18 OR OLDER	UNKNOWN
2019	482	2,030	41
2020	234	1,367	3

		2019				2020)	
IBR CATEGORY	UNDER 18	18 OR OLDER	UNKNOWN	YEAR TOTAL	UNDER 18	18 OR OLDER	UNKNOWN	YEAR TOTAL
ARSON		1		1				
ASSAULT OFFENSES	63	259	10	332	31	230	1	262
BAD CHECKS		3		3				
BURGLARY/BREAKING & ENTERING	2	13		15	1	8		9
CONSPIRACY TO COMMIT GROUP A OFFENSE						9		9
COUNTERFEITING/FORGERY	1	17		18		12		12
DESTRUCTION/DAMAGE/VANDALISM OF PROPERTY	18	55	2	75	10	55		65
DISORDERLY CONDUCT	7	14		21	2	7		9
DRIVING UNDER THE INFLUENCE	1	206		207	2	136		138
DRUG/NARCOTIC OFFENSES	105	486	12	603	54	246		300
DRUNKENNESS	4	165	3	172	5	113	1	119
EMBEZZLEMENT		13		13		3		3
FAMILY OFFENSES, NON-VIOLENT	1	1		2	1	4		5
FRAUD OFFENSES	2	62	3	67	5	19		24
HOMICIDE OFFENSES		1		1		2		2
JUVENILE RUNAWAY	96			96	3			3
KIDNAPPING/ABDUCTION	5	6		11		11		11
LARCENY/THEFT OFFENSES	9	84	2	95	11	42		53
LIQUOR LAW VIOLATIONS	12	28		40	10	9		19
MOTOR VEHICLE THEFT	6	10		16	3	8		11
PEEPING TOM		1		1				
PORNOGRAPHY/OBSCENE MATERIAL	25	48		73		51		51
PROSTITUTION OFFENSES		5		5		2		2
ROBBERY	8	10		18	1	8		9
SEX OFFENSES, FORCIBLE		19	1	20		5		5
SEX OFFENSES, NON-FORCIBLE						1		1
STOLEN PROPERTY OFFENSES		2		2		4		4
TRESPASS OF REAL PROPERTY	48	55	1	104	63	36		99
WEAPON LAW VIOLATIONS	11	34		45	5	33		38
NON-IBR REPORTABLE*	10	174	1	185	4	125		129
ALL OTHER OFFENSES	48	258	6	312	23	188	1	212
TOTAL	482	2,030	41	2,553	234	1,367	3	1,604



FCPD ARREST STATISTICS - FAIR OAKS DISTRICT

Year of ArrestDate	UNDER 18	18 OR OLDER	UNKNOWN
2019	604	6,169	105
2020	304	4,530	5

		2019				2020		
IBR CATEGORY	UNDER 18	18 OR OLDER	UNKNOWN	YEAR TOTAL	UNDER 18	18 OR OLDER	UNKNOWN	YEAR TOTAL
ARSON	1			1		3		3
ASSAULT OFFENSES	55	464	22	541	37	488		525
BAD CHECKS		4		4		4		4
BURGLARY/BREAKING & ENTERING	13	50	1	64	15	67		82
CONSPIRACY TO COMMIT GROUP A OFFENSE	3	5		8		6		6
COUNTERFEITING/FORGERY	10	180	8	198		126		126
DESTRUCTION/DAMAGE/VANDALISM OF PROPERTY	14	114	1	129	7	124		131
DISORDERLY CONDUCT	2	15		17		17		17
DRIVING UNDER THE INFLUENCE		151	2	153	2	116		118
DRUG/NARCOTIC OFFENSES	66	642	9	717	28	309		337
DRUNKENNESS	1	223	3	227		175	1	176
EMBEZZLEMENT	1	46		47		57		57
EXTORTION/BLACKMAIL		2		2	1	4		5
FAMILY OFFENSES, NON-VIOLENT	1	17		18		15		15
FRAUD OFFENSES	11	413	4	428	3	241		244
HOMICIDE OFFENSES	1	17		18	2	9	1	12
JUVENILE RUNAWAY	137			137				
KIDNAPPING/ABDUCTION	4	44	1	49	2	42		44
LARCENY/THEFT OFFENSES	90	734	38	862	27	504	2	533
LIQUOR LAW VIOLATIONS	21	37	1	59	5	20		25
MOTOR VEHICLE THEFT	15	47	2	64	7	51		58
PEEPING TOM		1		1				
PORNOGRAPHY/OBSCENE MATERIAL	11	168	2	181	25	202		227
PROSTITUTION OFFENSES		6		6		10		10
ROBBERY	29	63		92	11	55		66
SEX OFFENSES, FORCIBLE	14	129		143	25	174		199
SEX OFFENSES, NON-FORCIBLE		7		7		14		14
STOLEN PROPERTY OFFENSES	1	31		32	3	15		18
TRESPASS OF REAL PROPERTY	18	49	2	69	52	57		109
WEAPON LAW VIOLATIONS	7	85	1	93	3	68		71
NON-IBR REPORTABLE*	8	218	2	228	5	139		144
ALL OTHER OFFENSES	70	2,207	6	2,283	44	1,418	1	1,463
TOTAL	604	6,169	105	6,878	304	4,530	5	4,839



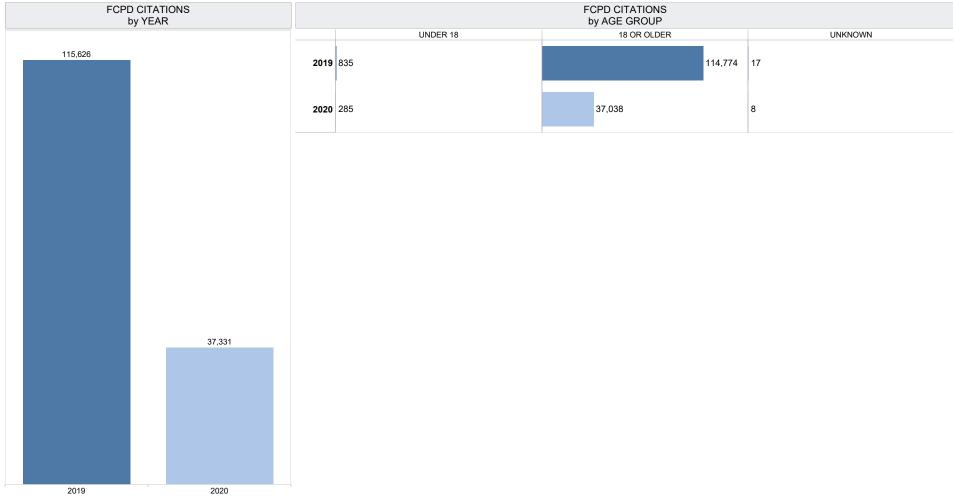
FCPD ARREST STATISTICS - OTHER - NO DISTRICT INDICATED ON REPORT

Year of ArrestDate	UNDER 18	18 OR OLDER	UNKNOWN
2019	108	1,813	14
2020	81	1,099	3

		2019				2020		1
IBR CATEGORY	UNDER 18	18 OR OLDER	UNKNOWN	YEAR TOTAL	UNDER 18	18 OR OLDER	UNKNOWN	YEAR TOTAL
ARSON		1		1				
ASSAULT OFFENSES	5	72	4	81	7	113		120
BAD CHECKS						1		1
BURGLARY/BREAKING & ENTERING		8		8	1	5		6
CONSPIRACY TO COMMIT GROUP A OFFENSE		2		2		1		1
COUNTERFEITING/FORGERY	2	41		43		13		13
CURFEW/LOITERING/VAGRANCY VIOLATIONS	1			1				
DESTRUCTION/DAMAGE/VANDALISM OF PROPERTY	1	22		23	1	23		24
DISORDERLY CONDUCT		6		6		3		3
DRIVING UNDER THE INFLUENCE	2	257	2	261	4	145		149
DRUG/NARCOTIC OFFENSES	14	425	5	444	19	138	3	160
DRUNKENNESS		72		72		64		64
EMBEZZLEMENT		12		12		2		2
EXTORTION/BLACKMAIL		1		1				
FAMILY OFFENSES, NON-VIOLENT		2		2		1		1
FRAUD OFFENSES	3	91		94	1	63		64
HOMICIDE OFFENSES		2		2		2		2
JUVENILE RUNAWAY	20			20	2			2
KIDNAPPING/ABDUCTION		6		6		7		7
LARCENY/THEFT OFFENSES	7	115	2	124	7	83		90
LIQUOR LAW VIOLATIONS	10	13		23	9	8		17
MOTOR VEHICLE THEFT	7	19		26	2	10		12
PEEPING TOM						3		3
PORNOGRAPHY/OBSCENE MATERIAL		10		10		3		3
PROSTITUTION OFFENSES		3		3		4		4
ROBBERY	5	16		21		8		8
SEX OFFENSES, FORCIBLE		23		23		15		15
SEX OFFENSES, NON-FORCIBLE		1		1				
STOLEN PROPERTY OFFENSES	1	11		12	1	4		5
TRESPASS OF REAL PROPERTY	3	14		17	5	21		26
WEAPON LAW VIOLATIONS	3	32		35	4	15		19
NON-IBR REPORTABLE*	6	242		248	5	154		159
ALL OTHER OFFENSES	18	294	1	313	13	190		203
TOTAL	108	1,813	14	1,935	81	1,099	3	1,183



FCPD CITATIONS



In 2016, Brazos, a new ticket system, was implemented and is being utilized by some officers and divisions. Because of this change, limited information is available for statisitical calculations. Geographical citation breakdowns are unavailable.